ADIRONDACK CHAIR SUPER-SIZED

Model Number: GAC-77







PRODUCT SPECIFICATIONS

100% Recycled Plastic Slats

This product will not rot, splinter, or warp reducing maintenance costs over the life of the

Colours Available: Black, Grey, Redwood, Sand, Walnut

10 YEAR LIMITED WARRANTY

Durable Powder Coated Aluminum Frame

Standard Colours: Brown Slate, Victor Ridge II, Nordic Lichen, Timeless Rust, Grey Gold, Textured Silver, Precious Sand, Groovy Red, Black Textured, Earth Clay, Noble Bronze, Modern Khaki, Flame Red, Pastel Orange, Signal Violet, Traffic Yellow, Ultramarine Blue, Water Blue, Yellow Green

Long Lasting Stainless Steel Hardware Surface Mountable

CUSTOMIZED SOLUTIONS

DESIGNER NOTES

This chair was a custom request from one of our customers. We liked it so much that we decided to add it to our current product offering. This chair is definitely a statement piece for any playground and certainly will draw the attention of folks looking for a great photo opportunity. The robust aluminum frame with the low maintenance recycled plastic seat, arm and backrest ensures it will stand up in high use environments and requires very little maintenance over years of continual use in outdoor applications.

AVAILABLE RECYCLED PLASTIC LUMBER COLOURS













RECYCLED CONTENT

PRODUCT DIMENSIONS

Top of Back Height

Seat Height Front

Seat Depth

Total Depth

Total Width

Weight |

80% RECYCLED CONTENT BY WEIGHT **100% RECYCLABLE**





Wishbone Ltd. provides an extended 10 year limited warranty from the date



Visit us online at www.Wishboneltd.com

77 inches / 1956mm

27 inches / 686mm

48 inches / 1219mm

74 inches / 1880mm

59.5 inches / 1511cm

420lbs / 190kg

ANNISON MODULAR CURVED BENCH







PRODUCT SPECIFICATIONS

Rotational Molded High-Density Polyethylene.

UV Stabilizers Added For Better Protection In The Sun Over 50 Plus Colour Options

Textured Silver Powder Coated Aluminum Frame

CUSTOMIZED SOLUTIONS

Custom Powder Coating of the End Caps and Bolt Down Brackets (Setup Charges May Apply) Connector Plate To Connect Multiple Benches Together AM-CON INST-1 Stainless steel bolt down kit

DESIGNER NOTES

The Annison Modular Curved Bench is a new concept in seating that is innovative and multifunctional. The design primarily focuses on allowing our customers the opportunity to create a variety of seating arrangements by simply connecting benches together. Fun and colourful, the features of this bench make it perfect for spray parks, playgrounds, and daycare centres. The seat height is comfortable for both adults and younger children, while the roto-moulded plastic construction is extremely durable, and UV stabilized to be colourfast.

The Annison Modular Curved Bench does not have to be bolted down and can secured in a location simply by filling it with water. This is ideal for applications where the bench needs to be fixed to one location but cannot be fastened down to a pad such as spray parks. The weight of the water (692 lbs) keeps the bench in place making it virtually impossible to move. To ensure the water does not go rancid add 1 tablespoon of bleach when filling it up. When the time comes for it to be removed or repositioned, remove the hidden drain plug behind the end cap allowing the water to drain out.

Each bench comes with two end caps and two bolt down plates. In the case of connecting multiple benches together, the end caps will be substituted with joiner plates for a seamless transition between the benches.

Wondering where the name of the bench came from? It's a combination the first names of the designer's two granddaughters: Anna and Addison. They can be spotted in some of the gallery photos.

PRODUCT DIMENSIONS

Seat Height
Seat Depth
Total Length
Outside Diameter
Inside Diameter
Water Capacity
Weight
Weight filled

16 inches / 404 mm 15 inches / 381mm 88.5 inches / 2.448 M 102 inches / 2.591 M (3 sections) 71 inches / 1.8 M(3 sections) 83 US Gal / 1288 L 57lbs / 26 kg 750 lbs / 340 kg

RECYCLED CONTENT

0% RECYCLED CONTENT BY WEIGHT 100% RECYCLABLE





Wishbone Ltd. provides an extended 10 year limited warranty from the date of invoice



AYLESBURY PARK BENCH

Model Number : ANA-6 (6ft no Arm rests) , ANA-5 (5ft no Arm Rests)

A-6 (6ft with Arm Rests), A-5 (5ft with Arm rests)





One of our distributors asked us to design a bench specifically for a tender they were awarded. The tender, however, had specifications that did not match any of the benches we had or at the required price point. We took on the challenge and came up with this design. The Aylesbury bench borrows design cues and components from a couple of our other benches allowing us to maintain a comfortable, stable seating surface while at the same time capitalizing on reduced fabrication time and material cost. The bench's name comes from an English town where the distributor's family lived before immigrating to Canada.

AVAILABLE RECYCLED PLASTIC LUMBER COLOURS





PRODUCT SPECIFICATIONS

100% Recycled Plastic Slats

This product will not rot, splinter, or warp reducing maintenance costs over the life of the

Colours Available: Black, Grey, Redwood, Sand, Walnut

10 YEAR LIMITED WARRANTY

Durable Powder Coated Aluminum Frame

Standard colours: Black Super Texture, Bostwick Textured Brown, Cardinal Textured Black, Cardinal Textured Grey, Cold Textured Brown, Lakeside Textured Sand, Oil Rub Textured Bronze, Pewter, Bengal Textured Silver

Long Lasting Stainless Steel Hardware

Surface Mountable

CUSTOMIZED SOLUTIONS

Custom Powder Coating (Setup Charges May Apply) Custom lengths up to 8 ft Optional Centre Arm Stainless Steel Bolt-Down Kit

PRODUCT DIMENSIONS

Height Depth 23 inches / 787mm
Length 72 inches / 1829mm
Seat Height 17.5 inches / 445mm
Seat Depth 17 inches / 432mm
Weight 126 lbs / 57 kg

RECYCLED CONTENT

75% RECYCLED CONTENT BY WEIGHT 100% RECYCLABLE





Wishbone Ltd. provides an extended 10 year limited warranty from the date of invoice



AYLESBURY BACKLESS PARK BENCH

Model Number: ASB-6 (6ft) ASB-5 (5ft)



PRODUCT SPECIFICATIONS

100% Recycled Plastic Slats

This product will not rot, splinter, or warp reducing maintenance costs over the life of the product.

Colours Available: Black, Grey, Redwood, Sand, Walnut

10 YEAR LIMITED WARRANTY

Durable Powder Coated Aluminum Frame

Standard colours: Black Super Texture, Bostwick Textured Brown, Cardinal Textured Black, Cardinal Textured Grey, Cold Textured Brown, Lakeside Textured Sand, Oil Rub Textured Bronze, Pewter, Bengal Textured Silver

Long Lasting Stainless Steel Hardware

Surface Mountable



CUSTOMIZED SOLUTIONS

Custom Powder Coating
(Setup Charges May Apply)
Custom lengths up to 8 ft
Optional Armrests
Optional centre arm
INST-1 Stainless steel bolt down kit

DESIGNER NOTES

The backless Aylesbury bench provides comfortable seating without the high price tag. Perfect along a path or in a park, people can enjoy the view from both sides of the bench. Ideal for a quick rest or gazing up at the sky, this bench's clean, classic lines add that little extra something to a rural or urban space.

PRODUCT DIMENSIONS

Seat Height Seat Depth Depth at Base Length Weight 17.5 inches / 445mm 17 inches / 432mm 22 inches / 559mm 72 inches / 1823mm 79 lbs / 36 kg

AVAILABLE RECYCLED PLASTIC LUMBER COLOURS



RECYCLED CONTENT

68% RECYCLED CONTENT BY WEIGHT 100% RECYCLABLE





Wishbone Ltd. provides an extended 10 year limited warranty from the date of invoice.



AYLESBURY BUDDY BENCH

Model Number: ABB-6 (6ft) ABB-5 (5ft)





PRODUCT SPECIFICATIONS

100% Recycled Plastic Slats

This product will not rot, splinter, or warp reducing maintenance costs over the life of the

Colours Available: Cherry Red, Blue, Yellow, Ocean Green

10 YEAR LIMITED WARRANTY

Durable Powder Coated Aluminum Frame

Long Lasting Stainless Steel Hardware Surface Mountable

CUSTOMIZED SOLUTIONS

Custom lengths up to 8 ft Skate Blocks Optional Centre Arm Stainless Steel Bolt Down Kit

DESIGNER NOTES

We had a request from one of our distributors to design a bench specifically for a tender they were awarded. The tender though had specifications that did not meet any of benches we had, at the price point they needed. We took on the challenge and came up with this design. The Aylesbury bench borrows design cues and components from a couple of our other benches allowing us to maintain a comfortable, stable seating surface at the same time capitalizing on reduced fabrication time and material cost. Can you figure out which benches we borrowed these from?

The name of the bench comes from a town in England where the distributors family originated prior to coming to Canada.

AVAILABLE RECYCLED PLASTIC LUMBER COLOURS



PRODUCT DIMENSIONS

Height Depth 23 inches / 787mm
Length 72 inches / 1829mm
Seat Height 17.5 inches / 445mm
Seat Depth 17 inches / 432mm
Weight 126 lbs / 57 kg

RECYCLED CONTENT

75% RECYCLED CONTENT BY WEIGHT 100% RECYCLABLE





Wishbone Ltd. provides an extended 10 year limited warranty from the date of invoice.



BAYSIDE PARK BENCH

Model Number: 6ft: BS-6, BSNA-6 (Without Armrests) 5ft: BS-5, BSNA-5 (Without Armrests)





DESIGNER NOTES

Modelled after the proven BayView Bench design, the Bayside takes it to the next level. The sleek angled leg and back, the capped ends and the metal inset strips give the Bayside Bench a refreshing and contemporary look. Users will enjoy the comfort of the wide back and seat combination. This model is available with or without armrests.

AVAILABLE RECYCLED PLASTIC LUMBER COLOURS













Walnut



PRODUCT SPECIFICATIONS

100% Recycled Plastic Slats

This product will not rot, splinter, or warp reducing maintenance costs over the life of the

Colours Available: Black, Grey, Redwood, Sand, Walnut

10 YEAR LIMITED WARRANTY

Durable Powder Coated Aluminum Frame

Standard Colours: Brown Slate, Victor Ridge II, Nordic Lichen, Timeless Rust, Grey Gold, Textured Silver, Precious Sand, Groovy Red, Black Textured, Earth Clay, Noble Bronze, Modern Khaki, Flame Red, Pastel Orange, Signal Violet, Traffic Yellow, Ultramarine Blue, Water Blue, Yellow Green

Long Lasting Stainless Steel Hardware

CUSTOMIZED SOLUTIONS

Custom Powder Coating (Setup Charges May Apply)

Gifting Program (Custom Inset Bronze Plagues)

Custom Lengths up to 8ft

Optional Arm Rests and Center Arm

INST-1 Stainless steel bolt down kit

PRODUCT DIMENSIONS

Total Height Depth Seat Height Seat Depth Total Length

33.5 inches / 851mm 26 inches / 660mm 18.5 inches / 470mm 18.5 inches / 470mm 72 inches / 1829cm Weight | 145 lbs / 66kg

RECYCLED CONTENT

70% RECYCLED CONTENT BY WEIGHT **100% RECYCLABLE**





Wishbone Ltd. provides an extended 10 year limited warranty from the date



BAYSIDE BACKLESS PARK BENCH

Model Number: 6ft: BSSB-6, BSSB-6A (w/Armrests) BSSB-6C (w/Center Arm Rest) 5ft: BSSB-5, BSSB-5A (w/Armrests) BSSB-5C (w/Center Arm Rest)









PRODUCT SPECIFICATIONS

100% Recycled Plastic Slats

This product will not rot, splinter, or warp reducing maintenance costs over the life of the

Colours Available: Black, Grey, Redwood, Sand, Walnut

10 YEAR LIMITED WARRANTY

Durable Powder Coated Aluminum Frame

Standard Colours: Brown Slate, Victor Ridge II, Nordic Lichen, Timeless Rust, Grey Gold, Textured Silver, Precious Sand, Groovy Red, Black Textured, Earth Clay, Noble Bronze, Modern Khaki, Flame Red, Pastel Orange, Signal Violet, Traffic Yellow, Ultramarine Blue, Water Blue, Yellow Green

Long Lasting Stainless Steel Hardware

CUSTOMIZED SOLUTIONS

Custom Powder Coating (Setup Charges May Apply) Gifting Program (Custom Inset Bronze Plaques) Custom Lengths up to 8ft Optional Arm Rests and Center Arm **Direct Burial Legs** INST-1 Stainless Steel Bolt-Down Kit

DESIGNER NOTES

Modelled after the proven Bayview Backless Bench design, the Bayside Backless Bench refines that design further by adding some customer-driven features: capped ends and metal insets between the boards. Capping the ends of the boards and the addition of the metal inserts give it a more finished look, and the metal inserts restrict debris collecting between the boards, making it easier to clean. To appeal to a wide variety of street furniture applications, the Bayside Backless Bench is also available with or without armrests and center armrest.

AVAILABLE RECYCLED PLASTIC LUMBER COLOURS



Black









Walnut

PRODUCT DIMENSIONS

Seat Height Depth Length Weight

17.5 inches / 444.5mm 18.5 inches / 470mm 72 inches / 1829cm 88 lbs / 40kg

RECYCLED CONTENT

79% RECYCLED CONTENT BY WEIGHT **100% RECYCLABLE**





Wishbone Ltd. provides an extended 10 year limited warranty from the date



BAYVIEW PARK BENCH

Model Number: BV-6





DESIGNER NOTES

Style and elegance describe the Bayview bench. This "stepped up" design has melded the functionality of a standard bench look with a sleek, single angled leg giving it a very unique appearance. The wide lumber configuration on the backrest accommodates a wide variety of users and makes for an extremely comfortable sitting experience. Also intentional by design, this bench is perfect for a commemorative plague. This bench is available in a variety of lengths with or with-out armrests.

AVAILABLE RECYCLED PLASTIC LUMBER COLOURS
















Wishbone Ltd. provides an extended



Visit us online at www.Wishboneltd.com

PRODUCT SPECIFICATIONS

100% Recycled Plastic Slats

This product will not rot, splinter, or warp reducing maintenance costs over the life of the

Colours Available: Black, Grey, Redwood, Sand, Walnut

Vishb**a**ne

site furnishinas

10 YEAR LIMITED WARRANTY

Durable Powder Coated Aluminum Frame

Standard Colours: Brown Slate, Victor Ridge II, Nordic Lichen, Timeless Rust, Grey Gold, Textured Silver, Precious Sand, Groovy Red, Black Textured, Earth Clay, Noble Bronze, Modern Khaki, Flame Red, Pastel Orange, Signal Violet, Traffic Yellow, Ultramarine Blue, Water Blue, Yellow Green

Long Lasting Stainless Steel Hardware

CUSTOMIZED SOLUTIONS

Custom Powder Coating (Setup Charges May Apply) Gifting Program (Custom Inset Bronze Plaques) LED Lighting built into the seat.

With-out arms (BVNA-6)

Optional 30 "Table Model #RT-30

Center arm

4 ft and 5 ft Lengths

Skate blocks

Stainless steel bolt down kit

PRODUCT DIMENSIONS

Total Height Total Depth Seat Height Seat Depth Total Length

33 inches / 838mm 26 inches / 664mm 17.5 inches / 445mm 18.5 inches / 470mm 6 feet / 183cm Weight | 140lbs / 64kg

RECYCLED CONTENT

75% RECYCLED CONTENT BY WEIGHT **100% RECYCLABLE**



BAYVIEW PLUS PARK BENCH

Model Number: BVP-6





DESIGNER NOTES

The Bayview Plus Park Bench borrows design cues and practical features from our Bayside Bench, while maintaining the very popular Bayview style. Capped ends on the boards provide a cleaner look, and finish off the bench nicely. Armrests and leg ends have been moved to the edges of the bench to provide additional comfort, ADA accessibility and overall seating capacity. The gaps on this bench have been eliminated and instead filled with metal inset strips that stop debris collecting between the boards, so allows the bench to stay neat and tidy without regular maintenance. The seat height has been increased slightly so it conforms also to ADA accessibility standards. It is that finishing touch that makes this bench really shine.

AVAILABLE RECYCLED PLASTIC LUMBER COLOURS











Redwood Sand



PRODUCT SPECIFICATIONS

100% Recycled Plastic Slats

This product will not rot, splinter, or warp reducing maintenance costs over the life of the

Colours Available: Black, Grey, Redwood, Sand, Walnut

10 YEAR LIMITED WARRANTY

Durable Powder Coated Aluminum Frame

Standard Colours: Brown Slate, Victor Ridge II, Nordic Lichen, Timeless Rust, Grey Gold, Textured Silver, Precious Sand, Groovy Red, Black Textured, Earth Clay, Noble Bronze, Modern Khaki, Flame Red, Pastel Orange, Signal Violet, Traffic Yellow, Ultramarine Blue, Water Blue, Yellow Green

Long Lasting Stainless Steel Hardware

CUSTOMIZED SOLUTIONS

Custom Powder Coating (Setup Charges May Apply) Gifting Program (Custom Inset Bronze Plaques) LED Lighting built into the seat.

Without Arms (BVPNA-6)

Optional Center Arm (BVP-6CC)

Optional 30 "Table Model #RT-30

4 ft and 5 ft Lengths

Skate blocks

INST-1 Stainless Steel Bolt-Down Kit

PRODUCT DIMENSIONS

Total Height Total Depth Seat Height Seat Depth Total Length

33 3/4 inches / 857 mm 26 inches / 661 mm 18.5 inches / 470 mm 18.5 inches / 470 mm 6 feet / 183cm Weight | 145lbs / 66kg

RECYCLED CONTENT

73% RECYCLED CONTENT BY WEIGHT **100% RECYCLABLE**





Wishbone Ltd. provides an extended 10 year limited warranty from the date



BAYVIEW BACKLESS PARK BENCH

Model Number: BVSB-6



PRODUCT SPECIFICATIONS

100% Recycled Plastic Slats

This product will not rot, splinter, or warp reducing maintenance costs over the life of the

Colours Available: Black, Grey, Redwood, Sand, Walnut

10 YEAR LIMITED WARRANTY

Durable Powder Coated Aluminum Frame

Standard Colours: Brown Slate, Victor Ridge II, Nordic Lichen, Timeless Rust, Grey Gold, Textured Silver, Precious Sand, Groovy Red, Black Textured, Earth Clay, Noble Bronze, Modern Khaki, Flame Red, Pastel Orange, Signal Violet, Traffic Yellow, Ultramarine Blue, Water Blue, Yellow Green

Long Lasting Stainless Steel Hardware



Custom Powder Coating (Setup Charges May Apply) In Ground Mounting Set of 2 Arm Rests

Center Arm

Custom Lengths from 2 ft – 40 ft

Skate Blocks

Stainless Steel Bolt-Down Kit

PRODUCT DIMENSIONS

Total Height

Seat Height

Seat Depth

Weight

Total Length

DESIGNER NOTES

This large comfortable seating surface allows the users to sit comfortably and orient themselves in any direction to enjoy the view. The contemporary angled leg design matches the Bayside or the Bayview Bench series which can add a nice variation in a park space. It is available in a variety of lengths and arm rests are optional.

AVAILABLE RECYCLED PLASTIC LUMBER COLOURS













83% RECYCLED CONTENT BY WEIGHT **100% RECYCLABLE**





Wishbone Ltd. provides an extended 10 year limited warranty from the date



Visit us online at www.Wishboneltd.com

18 inches / 457mm

18 inches / 457mm

6 feet / 183cm

85lbs / 39kg

18.5 inches / 470mm

BAYVIEW BENCH / PLANTER COMBO

Model Number: BVB2PC-77 (2 Seat Sections), BVB1PC-77 (1 Seat Section)





100% Recycled Plastic Slats

This product will not rot, splinter, or warp reducing maintenance costs over the life of the product.
Colours Available: Black, Grey, Redwood, Sand, Walnut

10 Year LIMITED WARRANTY

Durable Powder Coated Aluminum Frame

Standard Colours: Brown Slate, Victor Ridge II, Nordic Lichen, Timeless Rust, Grey Gold, Textured Silver, Precious Sand, Groovy Red, Black Textured, Earth Clay, Noble Bronze, Modern Khaki, Flame Red, Pastel Orange, Signal Violet, Traffic Yellow, Ultramarine Blue, Water Blue, Yellow Green

Long Lasting Stainless Steel Hardware Sturdy Aluminum Liner



Custom Powder Coating (Setup Charges May Apply)

LED Lighting under benches

Available with-out Arm Rests

Can Accommodate Up To 6 ft Benches On Either Side Skate blocks

Stainless steel bolt down kit

PRODUCT DIMENSIONS

Bench (each)

Height: 33 inches / 84 cm Depth: 26 inches / 67 cm Seat Height: 17.5 inches / 45 cm Seat Depth: 18.5 inches / 47 cm Length: 40 inches / 102 cm Weight: 80 lbs / 36.5 Kg

Plante

Height: 19 inches / 49 cm Depth: 37.5 inches / 95 cm Length: 37.5 inches / 95 cm Liner Depth: 12 1/2 inches / 318 cm Weight: 125 lbs / 57 kg

Soil Capacity: 4.1 Cubic Feet / 114 L

RECYCLED CONTENT

70% RECYCLED CONTENT BY WEIGHT 100% RECYCLABLE





DESIGNER NOTES

What a great way to promote conversation! This modular system combines our popular BayView bench design with an attractive planter. Seating can be extended in a variety of lengths and the overall combinations are endless. The connections between benches and planter reduce the number of legs thereby limiting the amount of clutter and spaces for debris to accumulate. Families and friends can stop, gather together, converse and literally smell the roses!

AVAILABLE RECYCLED PLASTIC LUMBER COLOURS







Wishbone Ltd. provides an extended 10 year limited warranty from the date of invoice.



BESELT PARK BENCH ALL-METAL

Model Number: BAL-5



DESIGNER NOTES

The All-Metal Beselt Bench, shares all of the comfort and form of the Beselt Park Bench while employing an innovative industry-first no-weld design. It is ideal in locales where vandalism and graffiti are prevalent, as the metal slats minimize the available canvas for the would-be graffiti artist. From a maintenance perspective each component can be replaced individually on site if the bench incurs any damage. We manufacture our own castings used on the leg ends from 100% recycled aluminum car and truck rims.



PRODUCT SPECIFICATIONS

Durable Powder Coated Cast Aluminum Frame

Standard Colours: Brown Slate, Victor Ridge II, Nordic Lichen,
Timeless Rust, Grey Gold, Textured Silver, Precious Sand, Groovy Red,
Black Textured, Earth Clay, Noble Bronze, Modern Khaki, Flame Red,
Pastel Orange, Signal Violet, Traffic Yellow, Ultramarine Blue, Water Blue,
Yellow Green

Innovative NO WELD Design

Easy on site component replacement

Long Lasting Stainless Steel Hardware

CUSTOMIZED SOLUTIONS

Custom Powder Coating (Setup Charges May Apply) Custom Lengths from 2 ft –6 ft Stainless Steel Bolt-Down Kit

PRODUCT DIMENSIONS

Total Height Seat Height Seat Depth Total Length Weight 31 inches / 787mm 17.5 inches / 445mm 13.5 inches / 343mm 5 feet / 152cm 59lbs / 27kg

RECYCLED CONTENT

35% RECYCLED CONTENT BY WEIGHT 100% RECYCLABLE





Wishbone Ltd. provides an extended 10 year limited warranty from the date of invoice



BESELT PARK BENCH

Model Number: B-5 (5 ft), B-6 (6ft)





Everyone loves sitting on this European-inspired bench. A narrow backrest paired with a smaller seating surface makes this non-obtrusive but functional bench maintain a relatively small footprint. Simple and effortless design translates to easy to assemblage and maintenance. Its name shares the last name of a good friend of the designer.

AVAILABLE RECYCLED PLASTIC LUMBER COLOURS





PRODUCT SPECIFICATIONS

100% Recycled Plastic Slats

This product will not rot, splinter, or warp reducing maintenance costs over the life of the

Colours Available: Black, Grey, Redwood, Sand, Walnut

10 YEAR LIMITED WARRANTY

Durable Powder Coated Cast Aluminum Frame

Standard Colours: Brown Slate, Victor Ridge II, Nordic Lichen, Timeless Rust, Grey Gold, Textured Silver, Precious Sand, Groovy Red, Black Textured, Earth Clay, Noble Bronze, Modern Khaki, Flame Red, Pastel Orange, Signal Violet, Traffic Yellow, Ultramarine Blue, Water Blue, Yellow Green

Long Lasting Stainless Steel Hardware

CUSTOMIZED SOLUTIONS

Custom Powder Coating (Setup Charges May Apply) Gifting Program (Custom Inset Bronze Plaques) Skate blocks INST-1.5 Stainless Steel Bolt-Down Kit

PRODUCT DIMENSIONS

Total Height: 31 inches / 79 cm Total Depth: 23 inches / 59 cm Seat Height: 17.5 inches / 45 cm Seat Depth: 13.5 inches / 35 cm Length: 72 inches / 183 cm Weight: 66 lbs / 30 kg

RECYCLED CONTENT

95% RECYCLED CONTENT BY WEIGHT 100% RECYCLABLE





Wishbone Ltd. provides an extended 10 year limited warranty from the date of invoice.



BESELT 2 FT CHAIR

Model Number: B-2 (With Recycled Plastic), BAL-2 (All Aluminum)









PRODUCT SPECIFICATIONS

100% Recycled Plastic Slats (B-2 Model)

This product will not rot, splinter, or warp reducing maintenance costs over the life of the

Colours Available: Black, Grey, Redwood, Sand, Walnut

10 YEAR LIMITED WARRANTY

Durable Powder Coated Cast Aluminum Frame

Standard Colours: Brown Slate, Victor Ridge II, Nordic Lichen, Timeless Rust, Grey Gold, Textured Silver, Precious Sand, Groovy Red, Black Textured, Earth Clay, Noble Bronze, Modern Khaki Innovative NO WELD Design Easy on site component replacement

Long Lasting Stainless Steel Hardware

CUSTOMIZED SOLUTIONS

Custom Powder Coating (Setup Charges May Apply) Custom Lengths from 2 ft -6 ft Longboard® Woodgrain Aluminum Cladding Accents. INST-1.5 Stainless Steel Bolt-Down Kit

DESIGNER NOTES

One good turn deserves another, and the Beselt Chair is the one! When space is a challenge or there is just that perfect spot for one seat, this 2-ft version of the big guy is a great addition to outdoor social spaces. Create a 'living room' by adding a Beselt Chair or two, to a grouping of benches; the variations abound. The Beselt Chair is also a comfortable seat for a good book read or a spot where a solitary person can enjoy a quiet moment taking in the view. The sturdy bolt-together frame makes it easier to ship, assemble, and parts can be easily replaced in case of damage. Aluminum construction with either all metal or recycled plastic seating and backrest boards makes it easy and light to move in portable applications when social distancing demands it or where flexibility is necessary or desired. Is one a lonely number? No way!

AVAILABLE RECYCLED PLASTIC LUMBER COLOURS













PRODUCT DIMENSIONS

Total Height Seat Height Total Depth Seat Depth Total Length

31 inches / 787 mm 17.5 inches / 445 mm 22.5 inches / 572 mm 13.5 inches / 343 mm 24 inches / 610 mm Weight | 42 lbs / 19 kg

RECYCLED CONTENT

55% RECYCLED CONTENT BY WEIGHT **100% RECYCLABLE**





Wishbone Ltd. provides an extended 10 year limited warranty from the date



BISTRO BENCH / TABLE COMBO

Model Number: BTC-6





PRODUCT SPECIFICATIONS

100% Recycled Plastic Slats

This product will not rot, splinter, or warp reducing maintenance costs over the life of the

Colours Available: Black, Grey, Redwood, Sand, Walnut

10 YEAR LIMITED WARRANTY

Durable Powder Coated Aluminum Frame

Standard Colours: Brown Slate, Victor Ridge II, Nordic Lichen, Timeless Rust, Grey Gold, Textured Silver, Precious Sand, Groovy Red, Black Textured, Earth Clay, Noble Bronze, Modern Khaki, Flame Red, Pastel Orange, Signal Violet, Traffic Yellow, Ultramarine Blue, Water Blue, Yellow Green

Long Lasting Stainless Steel Hardware

CUSTOMIZED SOLUTIONS

Custom Powder Coating (Setup Charges May Apply) **Custom Lengths** Single Seat vs Three Individual Seats

Skate Blocks

INST-1-BTC Stainless Steel Bolt-Down Kit(Set requires 4

DESIGNER NOTES

This concept was a direct request by one of our community partners who wanted a creative solution for a higher seating profile so that people could sit and look over handrails (see installation gallery photos). The result was this clever pairing. Enjoy the surroundings from this unique elevated bistro stool and small functional table surface. Books, laptops and coffee cups are welcome! Custom seating heights and lengths are available.

AVAILABLE RECYCLED PLASTIC LUMBER COLOURS











PRODUCT DIMENSIONS

Table Depth 18.5" / 470 mm Height 38" / 965 mm Length 72" / 1829 mm Weight 92 lbs / 42kg

Single Seat Depth 18.5" / 470 mm Height 26" / 965 mm Length 16" / 406 mm Weight 24 lbs / 11 kg

RECYCLED CONTENT

67% RECYCLED CONTENT BY WEIGHT 100% RECYCLABLE





Wishbone Ltd. provides an extended 10 year limited warranty from the date



CHAT PARK BENCH

Model Number: CHBNA-6 (6ft With-out Armrests) CHB-6 (5ft With Armrests)



DESIGNER NOTES

Tradition meets excellence in engineering and modernity, with the Chat Bench, Wishbone's version of the popular traditional bench style. We know that comfort means everything so the rounded leading edges, the slightly tilted angle of the seat, it's height and the angle of the backrest ensures that the sitter enjoys a comfortable and relaxing seating experience. The single leg design serves two purposes: to make it unappealing to those who wish to 'borrow' the bench while making it easier for those who must clean in and around it. The powder coated aluminum frame and low maintenance recycled plastic lumber guarantees that this bench will stand the test of time. What's even better is that the bench comes fully assembled, saving time and money! If this perks your interest and you would like to know more, feel free to reach out and we would be more than happy to CHAT about it.



PRODUCT SPECIFICATIONS

100% Recycled Plastic Slats

This product will not rot, splinter, or warp reducing maintenance costs over the life of the

Colours Available: Black, Grey, Redwood, Sand, Walnut

10 YEAR LIMITED WARRANTY

Super Durable Powder Coated Aluminium Frame

Standard Colours: Brown Slate, Victor Ridge II, Nordic Lichen, Timeless Rust, Grey Gold, Textured Silver, Precious Sand, Groovy Red, Black Textured, Earth Clay, Noble Bronze, Modern Khaki, Flame Red, Pastel Orange, Signal Violet, Traffic Yellow, Ultramarine Blue, Water Blue, Yellow Green

Long Lasting Stainless Steel Hardware

CUSTOMIZED SOLUTIONS

Custom Powder Coating (Setup Charges May Apply) 2 ft to 8 ft Lengths Center Armrest. INST-1 Stainless Steel Bolt-Down Kit

PRODUCT DIMENSIONS

RECYCLED CONTENT

100% RECYCLABLE

Total Depth Length

Height | 32.5 inches / 826 mm Seat Height | 18 inches / 457 mm Seat Depth | 18 inches / 357 mm 24.5 inches / 622 mm 6 feet / 183 cm Weight | 134 lbs / 61 kg

AVAILABLE RECYCLED PLASTIC LUMBER COLOURS







Wishbone Ltd. provides an extended 10 year limited warranty from the date



81% RECYCLED CONTENT BY WEIGHT

CITYSCAPE PARK BENCH

Model Number: CSB-6



DESIGNER NOTES

The intention of this series was specifically to create something modern and architectural; hence the name Cityscape.

This bench has a very fluid look, and almost appears to be in motion or "on the move". The cantilevered portion creates an interesting sense of balance as the wide seat extends out almost like a diving board. A partial back rest allows for more ways for the user to sit, and provides flexibility in terms of how to orient and install the bench in its environment.

The pedestal section that supports the seating surface can be customized in several innovative ways. This area can be left using the standard metal plate, completely empty as a "breezeway", or can be used to house any number of materials. In the first scenario, materials and surfaces such as stacked rock, stacked stone, Longboard (a faux-wood metal siding) or decorative lumber that are already found throughout a building's exterior, can be applied and secured. Ideally this makes use of small amounts of discarded materials used in construction thereby reducing overall wastage.

In a second scenario where branding is desired, words or logos can also be incorporated into the pedestal opening, depending on the material choices. Some examples could be etched tempered glass, CNC routered metal, or CNC routered plastic lumber.

AVAILABLE RECYCLED PLASTIC LUMBER COLOURS





PRODUCT SPECIFICATIONS

Perma-Deck T&G Recycled Plastic Slats

This product will not rot, splinter, or warp reducing maintenance costs over the life of the product.

Colours Available: Black, Grey, Redwood, Sand, Walnut

Durable Powder Coated Aluminum Frame

Standard Colours: Brown Slate, Victor Ridge II, Nordic Lichen, Timeless Rust, Grey Gold, Textured Silver, Precious Sand, Groovy Red, Black Textured, Earth Clay, Noble Bronze, Modern Khaki, Flame Red, Pastel Orange, Signal Violet, Traffic Yellow, Ultramarine Blue, Water Blue, Yellow Green

Long Lasting Stainless Steel Hardware Surface Mount

CUSTOMIZED SOLUTIONS

Custom Powder Coating (Setup Charges May Apply) On Site Installation of Brick or Stone in Base to Match **Building Exterior Skate Blocks**

INST- 3.75 Stainless Steel Concrete Wedge Anchor Bolt Down Kit

PRODUCT DIMENSIONS

33.75 inches / 857 mm Height Depth 23 inches / 584 mm Length 72 inches / 1829 mm Length Backrest 51 inches / 1295 mm Seat Height 18.5inches / 470 mm Seat Depth 18 inches / 457 mm Weight | 144 lbs / 65 kg

RECYCLED CONTENT

36% RECYCLED CONTENT BY WEIGHT **100% RECYCLABLE**





Wishbone Ltd. provides an extended 10 year limited warranty from the date of invoice.



CITYSCAPE BACKLESS PARK BENCH

Model Number: CSSB-6



DESIGNER NOTES

Designed to be immediately recognizable as modern and architectural, the Cityscape Backless Bench's design employs strong shapes and curves. Modelled after the "with backrest" version of the bench, this bench implies function and motion. As with any backless bench, users can orient themselves in any direction on the expansive and comfortable seat section. The pedestal section that supports the seating surface can house different materials such as tempered glass or materials and surfaces already in the setting.

Wishb⇔ne site furnishings

PRODUCT SPECIFICATIONS

Perma-Deck T&G Recycled Plastic Slats

This product will not rot, splinter, or warp reducing maintenance costs over the life of the product.

Colours Available: Black, Grey, Redwood, Sand, Walnut

Durable Powder Coated Aluminum Frame

Standard Colours: Brown Slate, Victor Ridge II, Nordic Lichen, Timeless Rust, Grey Gold, Textured Silver, Precious Sand, Groovy Red, Black Textured, Earth Clay, Noble Bronze, Modern Khaki, Flame Red, Pastel Orange, Signal Violet, Traffic Yellow, Ultramarine Blue, Water Blue, Yellow Green

Long Lasting Stainless Steel Hardware Surface Mount

CUSTOMIZED SOLUTIONS

Custom Powder Coating (Setup Charges May Apply) On Site Installation of Brick or Stone in Base to Match **Building Exterior Skate Blocks** INST- 3.75 Stainless Steel Concrete Wedge Anchor Bolt

Down Kit

PRODUCT DIMENSIONS

Length Seat Height Seat Depth Weight

72 inches / 1829mm 18.5inches / 470mm 18 inches / 457mm 110lbs / 50kg

AVAILABLE RECYCLED PLASTIC LUMBER COLOURS



Redwood Sand Grey



RECYCLED CONTENT

32% RECYCLED CONTENT BY WEIGHT **100% RECYCLABLE**





Wishbone Ltd. provides an extended 10 year limited warranty from the date



CLASSIC PARK BENCH W/ ARMS

Model Number: CB-5



PRODUCT SPECIFICATIONS

100% Recycled Plastic Slats

This product will not rot, splinter, or warp reducing maintenance costs over the life of the

Colours Available: Black, Grey, Redwood, Sand, Walnut

10 YEAR LIMITED WARRANTY

Durable Powder Coated Cast Aluminum Frame

Standard Colours: Brown Slate, Victor Ridge II, Nordic Lichen, Timeless Rust, Grey Gold, Textured Silver, Precious Sand, Groovy Red, Black Textured, Earth Clay, Noble Bronze, Modern Khaki, Flame Red, Pastel Orange, Signal Violet, Traffic Yellow, Ultramarine Blue, Water Blue, Yellow Green

Long Lasting Stainless Steel Hardware



Custom Powder Coating (Setup Charges May Apply)

Available with-out arms Center Arm 4 ft and 6 ft Lengths Skate blocks INST-1.5 Stainless Steel Bolt-Down Kit



DESIGNER NOTES

From the curved arm rests to the rolling seat and chair back, this classic design is well recognized and immediately familiar. Redesigned to accommodate recycled plastic lumber, this bench addresses the maintenance issues so commonly associated with traditional wood construction. Exceedingly beautiful and comfortable with a hint of nostalgia, this classic bench is available with or without armrests.

AVAILABLE RECYCLED PLASTIC LUMBER COLOURS











PRODUCT DIMENSIONS

Total Height Seat Height Seat Depth Total Length Weight

30 inches / 762 mm 16.5 inches / 419 mm 16 inches / 410 mm 5 feet / 183 cm 170 lbs / 77 kg

RECYCLED CONTENT

90% RECYCLED CONTENT BY WEIGHT **100% RECYCLABLE**





Wishbone Ltd. provides an extended 10 year limited warranty from the date



CONTOURED BACKLESS BENCH

Model Number: PBS-6



PRODUCT SPECIFICATIONS

100% Recycled Plastic Slats

This product will not rot, splinter, or warp reducing maintenance costs over the life of the

Colours Available: Black, Grey, Redwood, Sand, Walnut

10 YEAR LIMITED WARRANTY

Durable Powder Coated Aluminum Frame

Standard Colours: Brown Slate, Victor Ridge II, Nordic Lichen, Timeless Rust, Grey Gold, Textured Silver, Precious Sand, Groovy Red, Black Textured, Earth Clay, Noble Bronze, Modern Khaki, Flame Red, Pastel Orange, Signal Violet, Traffic Yellow, Ultramarine Blue, Water Blue, Yellow Green

Long Lasting Stainless Steel Hardware




Custom Powder Coating (Setup Charges May Apply) In Ground Mounting Set of 2 Arm Rests

Center Arm

Custom Lengths from 2 ft – 40 ft

Skate Blocks

Stainless Steel Bolt-Down Kit



DESIGNER NOTES

This bench is straightforward, uncomplicated and classy. This modern entry level bench provides excellent value and comfort. The backless design means that users can enjoy the view on both sides. The single pedestal leg is the perfect underscore to simple and timeless design. Available in a wide variety of lengths up to 12 ft.

PRODUCT DIMENSIONS

Total Height Seat Height Seat Depth Total Length Weight 17.5 inches / 445 mm 17.5 inches / 445 mm 14.5 inches / 368 mm 6 feet / 183 cm 65 lbs / 30 kg

AVAILABLE RECYCLED PLASTIC LUMBER COLOURS



RECYCLED CONTENT

76% RECYCLED CONTENT BY WEIGHT 100% RECYCLABLE





Wishbone Ltd. provides an extended 10 year limited warranty from the date of invoice



FISHERMANS CHAIR

Model Number: PFC-24







DESIGNER NOTES

The Fisherman's Chair is the result of a community looking to replace a very basic "dock chair" design with something more functional and durable. This sturdy, low maintenance model simulates a traditional angler's or fisherman's chair found on piers or recreational and commercial fishing boats. The seat is high enough to sit comfortably and cast a line over railings or barriers on wharfs and quays. No need to actually get out the fishing gear – users will enjoy the comfort and visibility that the chair provides in addition to the novelty of the design. Great for photo ops! Can be made in at custom heights depending on the application.

AVAILABLE RECYCLED PLASTIC LUMBER COLOURS













PRODUCT SPECIFICATIONS

100% Recycled Plastic Slats

This product will not rot, splinter, or warp reducing maintenance costs over the life of the

Colours Available: Black, Grey, Redwood, Sand, Walnut

Durable Powder Coated Aluminum Frame

Standard Colours: Brown Slate, Victor Ridge II, Nordic Lichen, Timeless Rust, Grey Gold, Textured Silver, Precious Sand, Groovy Red, Black Textured, Earth Clay, Noble Bronze, Modern Khaki, Flame Red, Pastel Orange, Signal Violet, Traffic Yellow, Ultramarine Blue, Water Blue,

Long Lasting Stainless Steel Hardware Surface Mountable

CUSTOMIZED SOLUTIONS

Custom Powder Coating (Setup Charges May Apply) **Custom Seat Height** Optional Umbrella Holder on the Backrest INST-1.5 Stainless steel bolt down kit

PRODUCT DIMENSIONS

Height Width Seat Height Seat Depth Step Height Weight | 70 lbs / 2kg

50 inches / 170mm 27 inches / 686mm 35 inches / 89mm 18.5 inches / 406mm 18 inches / 457cm

RECYCLED CONTENT

46% RECYCLED CONTENT BY WEIGHT 100% RECYCLABLE





Wishbone Ltd. provides an extended 10 year limited warranty from the date



GIGGLES CHILDREN'S BENCH

Model Number: HGB-5





PRODUCT SPECIFICATIONS

100% Recycled Plastics

This product will not rot, splinter, or warp reducing maintenance costs over the life of the product.

20 YEAR LIMITED WARRANTY



CUSTOMIZED SOLUTIONS

Gifting Program (Custom Inset Bronze Plaques)

DESIGNER NOTES

For the creative on the playground, we introduce the Giggle Bench. Made with growing tots in mind, the seat height is adjustable so kids can clamour onto the bench with their little friends to share stories and snacks. Each end of the bench can be used as a fun chalk board for the artist on site and with just a wipe, it becomes a new canvas for the next creator. Plenty of giggles will be heard by little bambinos with hands filled with chalk. A sturdy reinforced seat and back ensure there is no warping or sagging. As with all of our kids' products, the quality plastic is easy to clean and maintain, endures lots of climbing and leaves fingers and feet free from slivers. The rounded edges and low height make it safe for tots to use.

With a fun bench like this, don't you wish you could be a kid again?

PRODUCT DIMENSIONS

Height Depth Length Seat Height Weight 27 inches / 686 mm 27 inches / 686 mm 60 inches / 152 cm 10 inches / 254 mm 126 lbs / 57 kg

RECYCLED CONTENT

95% RECYCLED CONTENT BY WEIGHT 100% RECYCLABLE





Wishbone Ltd. provides an extended 10 year limited warranty from the date of invoice



HUTCH PARK BENCH

Model Number: HB-5 (5 ft Shown), HB-6 (6 ft), HB-10 (10 ft), HB-12 (12 ft)



PRODUCT SPECIFICATIONS

100% Recycled Plastic Slats

This product will not rot, splinter, or warp reducing maintenance costs over the life of the

Colours Available: Black, Grey, Redwood, Sand, Walnut

10 YEAR LIMITED WARRANTY

Durable Powder Coated Aluminum Frame

Standard Colours: Brown Slate, Victor Ridge II, Nordic Lichen, Timeless Rust, Grey Gold, Textured Silver, Precious Sand, Groovy Red, Black Textured, Earth Clay, Noble Bronze, Modern Khaki, Flame Red, Pastel Orange, Signal Violet, Traffic Yellow, Ultramarine Blue, Water Blue, Yellow Green

Long Lasting Stainless Steel Hardware



2ft up to 12ft Lengths Customizable Leg Ends with Graphics or Logo **Custom Powder Coating (Setup Charges May Apply)**

Skate Blocks

INST-1 Stainless Steel Bolt-Down Kit

DESIGNER NOTES

This bench design was developed following a request from landscape architect looking for a bench that had a thick and robust look. Initially the only way to achieve this was to use 4x6 material. Unfortunately, the problem with this option was that the 4x6 material was really expensive making it a tough sell. Over time and in true Wishbone fashion we came up with a solution to reduce the cost while maintaining the look. We figured, why not combine two materials on the leading edge?

Introducing the new and improved Hutch Bench. It still has the thick robust profile, but now is 36% lighter and 27% less expensive than previous versions making it very affordable. There is the added bonus of having the ability to do custom branding of graphics or logos on the leg ends.

PRODUCT DIMENSIONS

Seat Height Seat Depth Length Weight

18 inches/457 mm 22 1/4 inches/565 mm 5 feet/152 cm 122 lbs/55 kg

AVAILABLE RECYCLED PLASTIC LUMBER COLOURS



RECYCLED CONTENT

67% RECYCLED CONTENT BY WEIGHT 100% RECYCLABLE





Wishbone Ltd. provides an extended 10 year limited warranty from the date



JEM CHAISE LOUNGER

Model Number: JL-23







PRODUCT SPECIFICATIONS

100% Recycled Plastic Slats

This product will not rot, splinter, or warp reducing maintenance costs over the life of the product.

Colours Available: Black, Grey, Redwood, Sand, Walnut

10 YEAR LIMITED WARRANTY

Durable Powder Coated Aluminum Frame

Standard Colours: Brown Slate, Victor Ridge II, Nordic Lichen, Timeless Rust, Grey Gold, Textured Silver, Precious Sand, Groovy Red, Black Textured, Earth Clay, Noble Bronze, Modern Khaki, Flame Red, Pastel Orange, Signal Violet, Traffic Yellow, Ultramarine Blue, Water Blue, Yellow Green

Long Lasting Stainless Steel Hardware

CUSTOMIZED SOLUTIONS

Custom Powder Coating (Setup Charges May Apply) Board on Front Panel for Dedication Plaque

Custom Wording, Graphics or Logo's on Front and Side Panels. INST-1 Stainless Steel Bolt-Down Kit

DESIGNER NOTES

Put your feet up with the JEM Chaise Lounger, the perfect match to the JEM Chair. The sturdy all weld aluminum frame and robust design was created specifically for commercial and municipal environments. The generous size and contoured backrest make a comfortable seating experience for all body types. Maintenance is easy with plenty of space to clean in and around, the wide variety of colour options can make the chaise lounger look modern and sleek or vibrant and bright. The possibilities are endless!

PRODUCT DIMENSIONS

Height Seat Height Seat Depth Total Depth Width

14 inches / 356 mm 40 inches / 1016 mm 53 1/2 inches / 1359 n

53 1/2 inches / 1359 mm 23 3/8 inches / 591 mm

36 inches / 914 mm

Weight | 76 lbs / 23 kg

RECYCLED CONTENT

32% RECYCLED CONTENT BY WEIGHT 100% RECYCLABLE

AVAILABLE RECYCLED PLASTIC LUMBER COLOURS







Wishbone Ltd. provides an extended 10 year limited warranty from the date of invoice



JEM DOUBLE CHAISE LOUNGER

Model Number: JL-43







PRODUCT SPECIFICATIONS

100% Recycled Plastic Slats

This product will not rot, splinter, or warp reducing maintenance costs over the life of the

Colours Available: Black, Grey, Redwood, Sand, Walnut

10 YEAR LIMITED WARRANTY

Durable Powder Coated Aluminum Frame

Standard Colours: Brown Slate, Victor Ridge II, Nordic Lichen, Timeless Rust, Grey Gold, Textured Silver, Precious Sand, Groovy Red, Black Textured, Earth Clay, Noble Bronze, Modern Khaki, Flame Red, Pastel Orange, Signal Violet, Traffic Yellow, Ultramarine Blue, Water Blue, Yellow Green

Long Lasting Stainless Steel Hardware





CUSTOMIZED SOLUTIONS

Custom Powder Coating (Setup Charges May Apply) Board on Front Panel for Dedication Plaque

Custom Wording, Graphics or Logo's on Front and Side Panels. INST-1 Stainless Steel Bolt-Down Kit

DESIGNER NOTES

Make it a double! Two or more can kick back together on the JEM Double Chaise Lounger to enjoy the view. The sturdy all weld aluminum frame and robust design was created specifically for commercial and municipal environments where rambunctious and lively activity ensues. The generous size and contoured backrest make a comfortable seating experience for two. Effortless to clean in and around, the wide variety of colour options can make the lounger classy and simple or funky and fun. People will be sure to make a double take!

PRODUCT DIMENSIONS

Height Seat Height Seat Depth Total Depth 36 inches / 914 mm 14 inches / 356 mm

Width Weight | 142 lbs / 64 kg

40 inches / 1016 mm 53 1/2 inches / 1359 mm 46 1/2 inches / 1181 mm

RECYCLED CONTENT

34% RECYCLED CONTENT BY WEIGHT **100% RECYCLABLE**

AVAILABLE RECYCLED PLASTIC LUMBER COLOURS







Wishbone Ltd. provides an extended 10 year limited warranty from the date



JEM LOUNGE CHAIR

Model Number: JLC-34 (Chair), JLCO-10 (Ottoman), JST-16 (Side Table)





100% Recycled Plastic Slats

This product will not rot, splinter, or warp reducing maintenance costs over the life of the product.

Colours Available: Black, Grey, Redwood, Sand, Walnut

10 YEAR LIMITED WARRANTY

Durable Powder Coated Aluminum Frame

Standard Colours: Brown Slate, Victor Ridge II, Nordic Lichen, Timeless Rust, Grey Gold, Textured Silver, Precious Sand, Groovy Red, Black Textured, Earth Clay, Noble Bronze, Modern Khaki, Flame Red, Pastel Orange, Signal Violet, Traffic Yellow, Ultramarine Blue, Water Blue, Yellow Green

Long Lasting Stainless Steel Hardware



CUSTOMIZED SOLUTIONS

Custom Powder Coating (Setup Charges May Apply) Custom Wording, Graphics or Logo's on Front and Side Panels.

INST-1 Stainless Steel Bolt-Down Kit





DESIGNER NOTES

A modern take on the Muskoka chair, this stylish seat really stands out. We were looking at ways to create a municipal grade chair that was unique but familiar, contemporary yet comfortable and we think we did it! The heavy-duty aluminum frame is strong enough to handle more robust use in a municipal environment and the recycled plastic lumber brings a warmth to the modern frame. Colour combinations are endless with the variety of lumber choices and paint colours available. An added bonus is that the chair ships fully assembled so set up is simple and easy. The name of the chair incorporates the first letters of the three grandchildren of one of the owners: Josie, Emery and Milo. The JEM lounge chair is the perfect seat to have a seat! *Chair, Ottoman and Side Table are sold separately.

PRODUCT DIMENSIONS

Top of Back Height
Seat Height Front
Seat Depth
Total Depth
Total Width
Weight

37 3/8 inches / 950 mm 14 inches / 356 mm 17 ½ inches / 445 mm 35 3/4 inches / 909 mm 34 inches / 864 mm 70 lbs / 32 kg

AVAILABLE RECYCLED PLASTIC LUMBER COLOURS



RECYCLED CONTENT

34% RECYCLED CONTENT BY WEIGHT 100% RECYCLABLE





Wishbone Ltd. provides an extended 10 year limited warranty from the date of invoice.



JEM Rocking Chair





Designer Notes

The JEM Rocker is the perfect combination of style, comfort, and functionality. A rocking chair version of our highly popular JEM Lounge Chair, this new design is a first in the street furniture market. Relax and enjoy the smooth rocking motion that the JEM Rocker provides. The unique design of this chair allows it to be secured to concrete, providing peace of mind in environments where it could be taken and end up in someone's backyard. This feature makes the JEM Rocker ideal for outdoor use in public spaces such as parks, universities, and urban areas. Crafted by Wishbone, a leading innovator in the street furniture industry, the JEM Rocker features a sleek and modern design that will elevate any outdoor space. The comfortable and supportive seat will make it tough to leave, and you'll find yourself enjoying the outdoors for hours on end.

Whether you're looking for a comfortable and stylish seating option for your backyard, a public space, or a commercial setting, the JEM Rocker is the perfect choice. Experience the ultimate in relaxation and comfort with the JEM Rocker from Wishbone.

Customized Solutions

Custom Powder Coating

Product Dimensions

Height: 36 inches / 91 cm

Depth: 36 inches / 91 cm

Width: 34 inches / 87 cm Weight: 75 lbs / 34 kg

Seat Height: 14 inches / 36 cm

Seat Depth: 17.5 inches / 45 cm

(Setup Charges May Apply)

INST-1 Stainless Steel Bolt-Down Kit

Custom Wording, Graphics or Logo's on Front and Side Panels.

Material Specifications

Marine Grade Aluminum Frame Stainless Steel Hardware Super Durable Powder Coating 100% Recycled Plastic Slats Western Red Cedar IPE Hardwood Modified Pine

Recycled Content

Recycled Content by Weight: 32% 100% Recyclable

Plastic Lumber Colours



Wood Colours





Standard Powdercoat Colours

wood Colours

Ship #210-27090 Gloucester Way | Langley, BC CANADA V4W 3Y5 furnishings 1.866.626.0476 sales@wishboneltd.com

KOBLE PARK BENCH

Model Number: K-6 (6ft) K-5 (5ft)





The Koble Bench is a newly designed bench created to replace a recently discontinued model. Due to the difficulty of finding quality parts, we made the decision to create a new bench that would blend in nicely in communities with the discontinued benches in their parks and walks. In true Wishbone fashion, we took on the challenge and worked with the client in what they thought would be a complimentary design replacement. One area we improved on with this design is the benches "Skateability. The cast armrests extend past the lumber making it very difficult to skateboard. In projects like this, we enjoy giving the client the opportunity to also give the product a name. And the name they came up with? Koble, the Norwegian word which means unwind, unplug, connect, reconnect. It's the perfect name for this extremely comfortable bench. Capped ends finish off the clean and modern design. Sit back with ease and enjoy the view. With a small footprint, it takes up little space. Take a seat. Unwind. Unplug. Connect. Reconnect.



PRODUCT SPECIFICATIONS

100% Recycled Plastic Slats

This product will not rot, splinter, or warp reducing maintenance costs over the life of the

Colours Available: Black, Grey, Redwood, Sand, Walnut

10 YEAR LIMITED WARRANTY

Super Durable Powder Coated Aluminium Frame

Standard Colours: Brown Slate, Victor Ridge II, Nordic Lichen, Timeless Rust, Grey Gold, Textured Silver, Precious Sand, Groovy Red, Black Textured, Earth Clay, Noble Bronze, Modern Khaki, Flame Red, Pastel Orange, Signal Violet, Traffic Yellow, Ultramarine Blue, Water Blue, Yellow Green

Long Lasting Stainless Steel Hardware

CUSTOMIZED SOLUTIONS

Custom Powder Coating (Setup Charges May Apply) 2 ft to 8 ft Lengths 2 Center Armrests. See drawing in the downloads. (K-6A) INST-1.5 Stainless Steel Bolt-Down Kit

PRODUCT DIMENSIONS

RECYCLED CONTENT

100% RECYCLABLE

Length

Height | 31 3/4 inches / 806 mm Seat Height | 17.5 inches / 445 mm Seat Depth | 14 3/4 inches / 375 mm Total Depth | 21.5 inches / 546 mm 6 feet / 183 cm Weight 114 lbs / 52 kg

AVAILABLE RECYCLED PLASTIC LUMBER COLOURS







Wishbone Ltd. provides an extended 10 year limited warranty from the date



63% RECYCLED CONTENT BY WEIGHT

KOBLE PARK BENCH

Model Number: K-6 (6ft) K-5 (5ft)



PRODUCT SPECIFICATIONS

100% Recycled Plastic Slats

This product will not rot, splinter, or warp reducing maintenance costs over the life of the

Colours Available: Black, Grey, Redwood, Sand, Walnut

10 YEAR LIMITED WARRANTY

Super Durable Powder Coated Aluminium Frame

Standard Colours: Brown Slate, Victor Ridge II, Nordic Lichen, Timeless Rust, Grey Gold, Textured Silver, Precious Sand, Groovy Red, Black Textured, Earth Clay, Noble Bronze, Modern Khaki, Flame Red, Pastel Orange, Signal Violet, Traffic Yellow, Ultramarine Blue, Water Blue, Yellow Green

Long Lasting Stainless Steel Hardware



Custom Powder Coating (Setup Charges May Apply) 2 ft to 8 ft Lengths

2 Center Armrests. See drawing in the downloads. (K-6A) INST-1.5 Stainless Steel Bolt-Down Kit



RECYCLED CONTENT

100% RECYCLABLE

Height Top of Arm | 22 inches / 559 mm Seat Height 17.5 inches / 445 mm Seat Depth | 14 3/4 inches / 375 mm Length | 6 feet / 183 cm Weight 79 lbs / 36 kg



DESIGNER NOTES

The Koble Backless Bench is a newly designed bench created to complement the Koble Bench, our version with a backrest. Backless versions provide a different type of seating surface primarily for applications where a client is looking to provide seating to take advantage of a 360 degree view. You can sit on either side of the bench and enjoy the view. The name for the bench was suggested by our client and we were happy to oblige. Koble, a Norwegian word which means unwind, unplug, connect, reconnect. It's the perfect name for a bench you can take a short break on or brief rest. Capped ends finish off the clean and modern design. Armrests give the bench a bold and stylish look giving it a bit of moxie on the path or park while taking up little space. Take a seat. Unwind. Unplug. Connect. Reconnect.

AVAILABLE RECYCLED PLASTIC LUMBER COLOURS





Wishbone Ltd. provides an extended 10 year limited warranty from the date

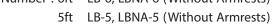


52% RECYCLED CONTENT BY WEIGHT



LARSON BENCH

Model Number: 6ft LB-6, LBNA-6 (Without Armrests)







DESIGNER NOTES

The Larson Bench sports a unique contemporary double pedestal leg design with a stately comfortable seat and back rest. It came about as a result of a 'happy mistake' on one of our other benches. (The seat and back supports had been welded on backwards). So, in an effort to salvage the project the lumber was re-spaced and another board was added. This created a new concept and it seemed like the right time to incorporate some new design features such as capped ends and limited board overhang. Voila!! The Larson. As with some of the other products, this bench shares the last name of a close friend. The bench is available with or without armrests and bistro style table.

AVAILABLE RECYCLED PLASTIC LUMBER COLOURS











Redwood Sand Walnut



PRODUCT SPECIFICATIONS

100% Recycled Plastic Slats

This product will not rot, splinter, or warp reducing maintenance costs over the life of the

Colours Available: Black, Grey, Redwood, Sand, Walnut

10 YEAR LIMITED WARRANTY

Durable Powder Coated Aluminum Frame

Standard Colours: Brown Slate, Victor Ridge II, Nordic Lichen, Timeless Rust, Grey Gold, Textured Silver, Precious Sand, Groovy Red, Black Textured, Earth Clay, Noble Bronze, Modern Khaki, Flame Red, Pastel Orange, Signal Violet, Traffic Yellow, Ultramarine Blue, Water Blue, Yellow Green

Long Lasting Stainless Steel Hardware

CUSTOMIZED SOLUTIONS

Custom Powder Coating (Setup Charges May Apply) Gifting Program (Custom Inset Bronze Plaques) LED Lighting built into the seat.

Set of 2 Weld on Arm rests Model #s LB-6 (6ft) LB-5 (5ft)

Center arm

Optional 30 "Table, Model #LT-30

2 ft to 8 ft Lengths

Skate blocks

INST-1 Stainless Steel Bolt-Down Kit

PRODUCT DIMENSIONS

Total Height Seat Height Seat Depth Total Length Weight

30 inches / 762 mm 17.5 inches / 445 mm 14.5 inches / 368 mm 6 feet / 183cm 125 lbs / 57 kg

RECYCLED CONTENT

74% RECYCLED CONTENT BY WEIGHT **100% RECYCLABLE**





Wishbone Ltd. provides an extended 10 year limited warranty from the date



LARSON BACKLESS PARK BENCH

Model Number: LSB-6



DESIGNER NOTES

This backless variant of the Larson Park Bench allows for multiple seating configurations. The double pedestal leg design with capped ends adds to the modern treatment. Available with or without arm rests and in varying lengths up to 12 feet.

AVAILABLE RECYCLED PLASTIC LUMBER COLOURS





PRODUCT SPECIFICATIONS

100% Recycled Plastic Slats

This product will not rot, splinter, or warp reducing maintenance costs over the life of the product.

Colours Available: Black, Grey, Redwood, Sand, Walnut

10 YEAR LIMITED WARRANTY

Durable Powder Coated Aluminum Frame

Standard Colours: Brown Slate, Victor Ridge II, Nordic Lichen, Timeless Rust, Grey Gold, Textured Silver, Precious Sand, Groovy Red, Black Textured, Earth Clay, Noble Bronze, Modern Khaki, Flame Red, Pastel Orange, Signal Violet, Traffic Yellow, Ultramarine Blue, Water Blue, Yellow Green

Long Lasting Stainless Steel Hardware

CUSTOMIZED SOLUTIONS

Custom Powder Coating (Setup Charges May Apply) Gifting Program (Custom Inset Bronze Plaques) LED Lighting built into the seat.

Set of 2 Weld on Arm rests

Center arm

Optional 30 "Table, Model #LT-30

2 ft - 8 ft Lengths

Skate blocks

INST-1.5 Stainless Steel Bolt-Down Kit

PRODUCT DIMENSIONS

Seat Height Seat Depth Total Length Weight 17.5 inches / 445 mm 14.5 inches / 368 mm 6 feet / 183 cm 67 lbs / 30 kg

RECYCLED CONTENT

74% RECYCLED CONTENT BY WEIGHT 100% RECYCLABLE





Wishbone Ltd. provides an extended 10 year limited warranty from the date of invoice



MODENA PARK BENCH - ALL METAL

Model Number: MAL-5 (5 ft) MAL-6 (6 ft)





PRODUCT SPECIFICATIONS

Durable Powder Coated Cast Aluminum Frame

Standard Colours: Brown Slate, Victor Ridge II, Nordic Lichen, Timeless Rust, Grey Gold, Textured Silver, Precious Sand, Groovy Red, Black Textured, Earth Clay, Noble Bronze, Modern Khaki, Flame Red, Pastel Orange, Signal Violet, Traffic Yellow, Ultramarine Blue, Water Blue, Yellow Green

Innovative NO WELD Design

Easy on site component replacement

CUSTOMIZED SOLUTIONS

Custom Powder Coating (Setup Charges May Apply) Custom Lengths from 2 ft –6 ft Stainless steel bolt down kit

DESIGNER NOTES

The Modena All Metal Park Bench has a sleek and stylish look where the desire is to bring a cool and modern feel to an outdoor space. The aim of this product is to maintain the contemporary look of the standard Modena while also suiting applications requiring all-metal construction. We manufacture our own castings used on the leg ends, from 100% recycled aluminum car and truck rims. Using the full weld system allows the product to withstand heavy use, and whatever the weather throws at it while maintaining a competitive price point. Style and strength have never looked so good!

PRODUCT DIMENSIONS

Total Height Seat Height Seat Depth Total Length Weight 34 inches / 864 mm 18 inches / 457 mm 16 inches / 406 mm 60 inches / 1524 mm 75lbs / 34kg

RECYCLED CONTENT

40% RECYCLED CONTENT BY WEIGHT 100% RECYCLABLE





Wishbone Ltd. provides an extended 10 year limited warranty from the date of invoice



MODENA PARK BENCH

Model Number: M-5 (5 ft) M-6 (6 ft)





This contemporary model came about as a challenge for two staff members who wanted to create their own design. The parameters were straightforward; it needed to be unique, contemporary, comfortable and made with highly recycled content. The result was a bench that welcomes the individual with its striking curvilinear one-piece arm and leg design. The tight board pattern and atypical angles of the seat and back blend the modern look with warmth and restfulness. Great in an application where a non-traditional look and feel is desired. We manufacture our own castings used on the leg ends from 100% recycled aluminum car and truck rims, using the full weld system to keep the bench robust and strong.

AVAILABLE RECYCLED PLASTIC LUMBER COLOURS







PRODUCT SPECIFICATIONS

100% Recycled Plastic Slats

This product will not rot, splinter, or warp reducing maintenance costs over the life of the product.

Colours Available: Black, Grey, Redwood, Sand, Walnut

10 YEAR LIMITED WARRANTY

Durable Powder Coated Cast Aluminum Frame

Standard Colours: Brown Slate, Victor Ridge II, Nordic Lichen, Timeless Rust, Grey Gold, Textured Silver, Precious Sand, Groovy Red, Black Textured, Earth Clay, Noble Bronze, Modern Khaki, Flame Red, Pastel Orange, Signal Violet, Traffic Yellow, Ultramarine Blue, Water Blue, Yellow Green

Long Lasting Stainless Steel Hardware

CUSTOMIZED SOLUTIONS

Custom Powder Coating
(Setup Charges May Apply)
Gifting Program
(Custom Inset Bronze Plaques)
LED Lighting built into the seat.
Custom lengths from 2 ft-6 ft
Stainless steel bolt down kit

PRODUCT DIMENSIONS

Total Height Seat Height Seat Depth Total Length Weight 34 inches / 860mm 18 inches / 457mm 16 inches / 406mm 5 feet / 152cm 125lbs / 57kg

RECYCLED CONTENT

95% RECYCLED CONTENT BY WEIGHT 100% RECYCLABLE





Wishbone Ltd. provides an extended 10 year limited warranty from the date of invoice.



MODENA BACKLESS PARK BENCH

Model Number: MSB-6 (6 ft) MSB-5 (5 ft)





Rounding out the Modena family of site furnishings is the newly redesigned Modena Backless Bench. This modern and versatile bench is extremely comfortable due to the slightly rounded seating surface. The sleek and stylish cast aluminum armrests and legs, made from recycled automobile and truck rims, extend past the leading edge of the seat section to discourage skateboard tricks that can cause damage to the surface. Using the full weld system not only keeps the bench competitively priced, makes the product sturdy, solid and ready to take on the busiest of places.

AVAILABLE RECYCLED PLASTIC LUMBER COLOURS







Wishbone Ltd. provides an extended 10 year limited warranty from the date



Visit us online at www.Wishboneltd.com

site furnishings PRODUCT SPECIFICATIONS

100% Recycled Plastic Slats

This product will not rot, splinter, or warp reducing maintenance costs over the life of the

Colours Available: Black, Grey, Redwood, Sand, Walnut

√Vishb⇔ne

10 YEAR LIMITED WARRANTY

Durable Powder Coated Cast Aluminum Frame

Standard Colours: Brown Slate, Victor Ridge II, Nordic Lichen, Timeless Rust, Grey Gold, Textured Silver, Precious Sand, Groovy Red, Black Textured, Earth Clay, Noble Bronze, Modern Khaki, Flame Red, Pastel Orange, Signal Violet, Traffic Yellow, Ultramarine Blue, Water Blue, Yellow Green

Long Lasting Stainless Steel Hardware

CUSTOMIZED SOLUTIONS

Custom Powder Coating (Setup Charges May Apply) LED Lighting built into the seat. Custom lengths from 2 ft-8 ft INST-1.5 Stainless steel bolt down kit

PRODUCT DIMENSIONS

Top of Arm Height Seat Height Seat Depth Total Depth Total Length

18 inches / 584mm 17 inches / 432mm 18.5 inches / 470mm 23.25 inches / 592mm 6 feet / 1829mm Weight | 85lbs / 39kg

RECYCLED CONTENT

95% RECYCLED CONTENT BY WEIGHT **100% RECYCLABLE**

MODENA PARK BENCH - WIDE BODY

Model Number: MWB-5



PRODUCT SPECIFICATIONS

100% Recycled Plastic Slats

This product will not rot, splinter, or warp reducing maintenance costs over the life of the

Colours Available: Black, Grey, Redwood, Sand, Walnut

10 YEAR LIMITED WARRANTY

Durable Powder Coated Cast Aluminum Frame

Standard Colours: Brown Slate, Victor Ridge II, Nordic Lichen, Timeless Rust, Grey Gold, Textured Silver, Precious Sand, Groovy Red, Black Textured, Earth Clay, Noble Bronze, Modern Khaki, Flame Red, Pastel Orange, Signal Violet, Traffic Yellow, Ultramarine Blue, Water Blue, Yellow Green

Long Lasting Stainless Steel Hardware



Custom Powder Coating
(Setup Charges May Apply)
Gifting Program
(Custom Inset Bronze Plaques)
LED Lighting built into the seat.
4 ft and 6 ft Lengths
Stainless steel bolt down kit



DESIGNER NOTES

This popular wide-body variant of the Modena Park Bench opens towards the user with its distinctive angled arm & leg configuration. The contemporary wide angle body design, borrowed from the Rutherford wide-body bench, allows for more leg and knee room than traditional seating. If this Modena design could speak it would say, "Come have a seat". We manufacture our own castings used on the leg ends from 100% recycled aluminum car and truck rims.

AVAILABLE RECYCLED PLASTIC LUMBER COLOURS



PRODUCT DIMENSIONS

Total Height Seat Height Seat Depth Total Length Weight 34 inches / 860mm 18 inches / 457mm 16 inches / 406mm 5 feet / 152cm 115 lbs / 52 kg

RECYCLED CONTENT

95% RECYCLED CONTENT BY WEIGHT 100% RECYCLABLE





Wishbone Ltd. provides an extended 10 year limited warranty from the date of invoice



MOUNTAIN CLASSIC - ALL METAL

Model Number: MCBAL-5



DESIGNER NOTES

All-metal benches are very popular. The primary reason is that they discourage graffiti as the small metal slats represent a very small canvas for 'art'.

Large armrests allow people to nestle into the corner while the top of the armrest supports your arm in a natural way. The flat surface on the armrest design also assists in lowering into and getting up out of the bench making this model extremely popular in settings such as seniors' residences. Its robust style using full weld construction also makes it a popular choice for rugged and unyielding environments that also demand a bold design scheme. We locally manufacture our own castings used on the leg ends from 100% recycled aluminum car and truck rims, making our benches greener and better for the environment.



PRODUCT SPECIFICATIONS

Durable Powder Coated Cast Aluminum Frame

Standard Colours: Brown Slate, Victor Ridge II, Nordic Lichen, Timeless Rust, Grey Gold, Textured Silver, Precious Sand, Groovy Red, Black Textured, Earth Clay, Noble Bronze, Modern Khaki, Flame Red, Pastel Orange, Signal Violet, Traffic Yellow, Ultramarine Blue, Water Blue, Yellow Green

Innovative NO WELD Design

Easy on site component replacement

CUSTOMIZED SOLUTIONS

Custom Powder Coating (Setup Charges May Apply) Center Arm Custom Lengths from 2 ft –6 ft Stainless steel bolt down kit

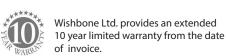
PRODUCT DIMENSIONS

Total Height Seat Height Seat Depth Total Length Weight 31 inches / 787mm 17 inches / 432mm 18 inches / 457mm 5 feet / 152cm 85 lbs / 39 kg

RECYCLED CONTENT

40% RECYCLED CONTENT BY WEIGHT 100% RECYCLABLE







MOUNTAIN CLASSIC PARK BENCH

Model Number: MCB-5 (5ft) MCB-6 (6ft)





This bench was created alongside a community partner-the town of Canmore, Alberta. They aptly named it "The Mountain Classic". Our goal was to incorporate a number of features that were important for the user. The lower back rest design and contoured seat accommodates a wide variety of body types and encourages a longer hiatus. The large armrest allows people to nestle into the corner while the top of the armrest supports the arm in a natural way. The flat surface on the armrest design also makes it easier for lowering and standing up which bench makes this model extremely popular in settings, like seniors' residences. We manufacture our own castings used on the leg ends from 100% recycled aluminum car and truck rims.

AVAILABLE RECYCLED PLASTIC LUMBER COLOURS





PRODUCT SPECIFICATIONS

100% Recycled Plastic Slats

This product will not rot, splinter, or warp reducing maintenance costs over the life of the product.

Colours Available: Black, Grey, Redwood, Sand, Walnut

10 YEAR LIMITED WARRANTY

Durable Powder Coated Cast Aluminum Frame

Standard Colours: Brown Slate, Victor Ridge II, Nordic Lichen, Timeless Rust, Grey Gold, Textured Silver, Precious Sand, Groovy Red, Black Textured, Earth Clay, Noble Bronze, Modern Khaki, Flame Red, Pastel Orange, Signal Violet, Traffic Yellow, Ultramarine Blue, Water Blue, Yellow Green

Long Lasting Stainless Steel Hardware

CUSTOMIZED SOLUTIONS

Custom Powder Coating
(Setup Charges May Apply)
Gifting Program
(Custom Inset Bronze Plaques)
LED Lighting built into the seat.
4 ft and 6 ft Lengths
INST-1.5 Stainless steel bolt down kit

PRODUCT DIMENSIONS 6 FT

Total Height Seat Height Seat Depth Total Length Weight

31 inches / 787mm 17 inches / 432mm 18 inches / 457mm 72 inches / 1829mm 160 lbs / 73 kg

RECYCLED CONTENT

90% RECYCLED CONTENT BY WEIGHT 100% RECYCLABLE





Wishbone Ltd. provides an extended 10 year limited warranty from the date of invoice



MOUNTAIN CLASSIC BACKLESS

Model Number: MCSB-5 (5 ft), MCSB-6 (6 ft)





Perfect as a complement to our Mountain Classic park bench or as a standalone piece (see Installation Gallery). This attractive backless version sports stately arm rests and wide contoured seating making it a pleasure to sit on. Very easy to assemble, ship, and replace component parts. We manufacture our own castings used on the leg ends from 100% recycled aluminum car and truck rims.

AVAILABLE RECYCLED PLASTIC LUMBER COLOURS





PRODUCT SPECIFICATIONS

100% Recycled Plastic Slats

This product will not rot, splinter, or warp reducing maintenance costs over the life of the

Colours Available: Black, Grey, Redwood, Sand, Walnut

10 YEAR LIMITED WARRANTY

Durable Powder Coated Cast Aluminum Frame

Standard Colours: Brown Slate, Victor Ridge II, Nordic Lichen, Timeless Rust, Grey Gold, Textured Silver, Precious Sand, Groovy Red, Black Textured, Earth Clay, Noble Bronze, Modern Khaki, Flame Red, Pastel Orange, Signal Violet, Traffic Yellow, Ultramarine Blue, Water Blue, Yellow Green

Long Lasting Stainless Steel Hardware

CUSTOMIZED SOLUTIONS

Custom Powder Coating (Setup Charges May Apply) LED Lighting built into the seat. Center arm 4 ft and 6 ft Lengths

INST-1.5 Stainless steel bolt down kit

PRODUCT DIMENSIONS

Total Height Seat Height Seat Depth Total Length Weight

23 inches / 584mm 17 inches / 432mm 18 inches / 457mm 5 feet / 152cm 85 lbs / 39 kg

RECYCLED CONTENT

80% RECYCLED CONTENT BY WEIGHT 100% RECYCLABLE





Wishbone Ltd. provides an extended 10 year limited warranty from the date of invoice



MOUNTAIN CLASSIC WIDE BODY

Model Number: MCWB-5 (5 ft) MCWB-6 (6 ft)





DESIGNER NOTES

This bench has all the attributes of the Mountain Classic Bench with additional roominess. The wide-body concept takes the accessibility and comfort to the next level. The angled armrests mimic a natural seating position allowing users a greater ease and comfort in sitting or getting up from the bench, which makes it great for seniors. The smooth contours of the seat and fluid angled back make this bench a delight to unwind and relax on. We manufacture our own castings used on the leg ends from 100% recycled aluminum car and truck rims.

AVAILABLE RECYCLED PLASTIC LUMBER COLOURS











Walnut



PRODUCT SPECIFICATIONS

100% Recycled Plastic Slats

This product will not rot, splinter, or warp reducing maintenance costs over the life of the

Colours Available: Black, Grey, Redwood, Sand, Walnut

10 YEAR LIMITED WARRANTY

Durable Powder Coated Cast Aluminum Frame

Standard Colours: Brown Slate, Victor Ridge II, Nordic Lichen, Timeless Rust, Grey Gold, Textured Silver, Precious Sand, Groovy Red, Black Textured, Earth Clay, Noble Bronze, Modern Khaki, Flame Red, Pastel Orange, Signal Violet, Traffic Yellow, Ultramarine Blue, Water Blue, Yellow Green

Long Lasting Stainless Steel Hardware

CUSTOMIZED SOLUTIONS

Custom Powder Coating (Setup Charges May Apply) **Gifting Program** (Custom Inset Bronze Plaques) LED Lighting built into the seat. 4 ft and 6 ft Lengths INST-1.5 Stainless Steel Bolt-Down Kit

PRODUCT DIMENSIONS

Total Height Seat Height Seat Depth Total Length Weight

31 inches / 787 mm 17 inches / 432 mm 18 inches / 457 mm 5 feet / 152 cm 125 lbs / 57 kg

RECYCLED CONTENT

90% RECYCLED CONTENT BY WEIGHT **100% RECYCLABLE**





Wishbone Ltd. provides an extended 10 year limited warranty from the date



OKANAGAN LOUNGE CHAIR

Model Number: OLC-39 (Chair), OLCO-10 (Ottoman), OLCST-18 (Side Table)



PRODUCT SPECIFICATIONS

100% Recycled Plastic Slats

This product will not rot, splinter, or warp reducing maintenance costs over the life of the

Colours Available: Black, Grey, Redwood, Sand, Walnut

10 YEAR LIMITED WARRANTY

Durable Powder Coated Aluminum Frame

Standard Colours: Brown Slate, Victor Ridge II, Nordic Lichen, Timeless Rust, Grey Gold, Textured Silver, Precious Sand, Groovy Red, Black Textured, Earth Clay, Noble Bronze, Modern Khaki, Flame Red, Pastel Orange, Signal Violet, Traffic Yellow, Ultramarine Blue, Water Blue, Yellow Green

Long Lasting Stainless Steel Hardware





DESIGNER NOTES

First there were the Adirondack and the Ontario-made Muskoka chairs and now there is a new star shining from the west-the Okanagan Lounge Chair! Imagine sipping a Pinot on the edge of an Okanagan vineyard, a beer or cider from one of the local cideries or craft breweries or planting yourself on the water's edge, watching fish jump or the eagle fly. The sun, the rugged mountains meeting the deep blue lake in the valley; this is the Okanagan. With the popularity of the JEM Lounge Chair, we decided to create a relaxed and curvaceous seat that has guests want to stay for hours. The Okanagan Lounge Chair brings a touch of tradition with a kiss of modern style, perfect for the relaxed vibe that is the Okanagan. Municipal grade design means it can handle all kinds of weather and the never-ending group selfie. Boltdown design or freestanding, you can opt for the best choice for your application. To compliment the look, there is the option of an ottoman and side chair sold as a set or on its own, perfect for putting your feet up after a day at the beach or ski hill; we are, after all, the 'four seasons playground'. Choose from Wishbone's variety of colour options, you can go crazy, or you can go chill. Relaxing in the vineyard or by the lake or even on the ski hill, never looked so inviting.

* Chair, Ottoman and Side Table are sold seperatly.

CUSTOMIZED SOLUTIONS

Custom Powder Coating (Setup Charges May Apply) Custom Wording, Graphics or Logo's on Front and Side Panels.

INST-1 Stainless Steel Bolt-Down Kit

PRODUCT DIMENSIONS

Top of Back Height Seat Height Front Seat Depth Total Depth Total Width Weight

RECYCLED CONTENT

55% RECYCLED CONTENT BY WEIGHT 100% RECYCLABLE

AVAILABLE RECYCLED PLASTIC LUMBER COLOURS





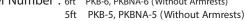


Wishbone Ltd. provides an extended 10 year limited warranty from the date of invoice



PARKER BENCH

Model Number: 6ft PKB-6, PKBNA-6 (Without Armrests)







DESIGNER NOTES

The Parker Bench is a versatile and attractive bench which appeals to every demographic. It also satisfies a need to match the curves and flow found in modern play parks. Incorporated into the design is a lower backrest for comfort and ample space for a dedication plague. In keeping with our goal of manufacturing products that last decades, this bench is low maintenance and has high durability. The natural flow of the armrest ties in with the leg assembly making this bench both extremely strong and aesthetically pleasing. Available with or without armrests. The "Parker" is a natural name for this bench given that most of the installations are in parks!

AVAILABLE RECYCLED PLASTIC LUMBER COLOURS













PRODUCT SPECIFICATIONS

100% Recycled Plastic Slats

This product will not rot, splinter, or warp reducing maintenance costs over the life of the

Colours Available: Black, Grey, Redwood, Sand, Walnut

10 YEAR LIMITED WARRANTY

Durable Powder Coated Aluminum Frame

Standard Colours: Brown Slate, Victor Ridge II, Nordic Lichen, Timeless Rust, Grey Gold, Textured Silver, Precious Sand, Groovy Red, Black Textured, Earth Clay, Noble Bronze, Modern Khaki, Flame Red, Pastel Orange, Signal Violet, Traffic Yellow, Ultramarine Blue, Water Blue, Yellow Green

Long Lasting Stainless Steel Hardware

CUSTOMIZED SOLUTIONS

Custom Powder Coating

(Setup Charges May Apply)

Gifting Program

(Custom Inset Bronze Plaques)

LED Lighting built into the seat.

Without Arms (PKBNA-6)

Center Arm

4 ft and 5 ft Lengths

Skate Blocks

INST-1 Stainless Steel Bolt-Down Kit

PRODUCT DIMENSIONS

Total Height Seat Height Seat Depth Total Length Weight

32 inches / 813 mm 18 inches / 457 mm 14 inches / 356 mm 6 feet / 183 cm 115 lbs / 52 kg

RECYCLED CONTENT

78% RECYCLED CONTENT BY WEIGHT **100% RECYCLABLE**





Wishbone Ltd. provides an extended 10 year limited warranty from the date



PARKER BACKLESS PARK BENCH

Model Number: PKSB-6





DESIGNER NOTES

The Parker backless version has the same modern leg design and beautiful contours as the rest of the Parker series without compromising on durable construction and longevity. Ideal in scenarios paired with the Parker Park Bench and Parker Table. Available with or without armrests and in a variety of lengths up to 12 feet.

AVAILABLE RECYCLED PLASTIC LUMBER COLOURS















PRODUCT SPECIFICATIONS

100% Recycled Plastic Slats

This product will not rot, splinter, or warp reducing maintenance costs over the life of the

Colours Available: Black, Grey, Redwood, Sand, Walnut

10 YEAR LIMITED WARRANTY

Durable Powder Coated Aluminum Frame

Standard Colours: Brown Slate, Victor Ridge II, Nordic Lichen, Timeless Rust, Grey Gold, Textured Silver, Precious Sand, Groovy Red, Black Textured, Earth Clay, Noble Bronze, Modern Khaki, Flame Red, Pastel Orange, Signal Violet, Traffic Yellow, Ultramarine Blue, Water Blue, Yellow Green

Long Lasting Stainless Steel Hardware

CUSTOMIZED SOLUTIONS

Custom Powder Coating (Setup Charges May Apply) In Ground Mounting Set of 2 Arm Rests Center Arm Custom Lengths from 2 ft – 40 ft Skate Blocks

Stainless steel bolt down kit

PRODUCT DIMENSIONS

Total Height Seat Height Seat Depth Total Length Weight

17.5 inches / 445mm 17.5 inches / 445mm 15 inches / 381mm 6 feet / 183cm 65lbs / 30kg

RECYCLED CONTENT

68% RECYCLED CONTENT BY WEIGHT 100% RECYCLABLE





Wishbone Ltd. provides an extended 10 year limited warranty from the date



PIPELINE PARK BENCH

Model Number: PLPB-6 (6ft)





DESIGNER NOTES

Many site furniture manufacturers offer tubular styles of picnic tables to deliver a certain look and at certain price points; however, very few offer a complete complementary family of products. The Pipeline Park Bench bridges that gap by matching existing picnic tables already present in the marketplace, but also rounds out a complete family of products specifically designed around this look.

There are striking similarities with each member of this family. The leg-end frame shape of the bench legs matches the side profile of the picnic table and the bike rack. The same lumber profile is consistent on the benches and table, providing a similar motif, and in the event of damage, it makes replacing boards easy. Important to note, the lightweight all-aluminum construction has the obvious benefits of lower maintenance, durability, corrosion resistance, and movability compared to traditional steel frames. There are a couple subtle design features that make this bench unique. One is that the backrest has been intentionally designed to not be attached to the armrests. This gives a typically rigid backrest just the right amount "spring"; enhancing the overall seating experience. Secondly, the seat armrest positioning has been designed to discourage skate boarders. They protrude enough to make it difficult to "grind" the leading edge of the seat section.

AVAILABLE RECYCLED PLASTIC LUMBER COLOURS





PRODUCT SPECIFICATIONS

100% Recycled Plastic Slats

This product will not rot, splinter, or warp reducing maintenance costs over the life of the

Colours Available: Black, Grey, Redwood, Sand, Walnut

10 YEAR LIMITED WARRANTY

Schedule 40 Aluminum Pipe

Super Durable Powder Coated Aluminium Frame

Standard Colours: Brown Slate, Victor Ridge II, Nordic Lichen, Timeless Rust, Grey Gold, Textured Silver, Precious Sand, Groovy Red, Black Textured, Earth Clay, Noble Bronze, Modern Khaki, Flame Red, Pastel Orange, Signal Violet, Traffic Yellow, Ultramarine Blue, Water Blue, Yellow Green

CUSTOMIZED SOLUTIONS

Custom Powder Coating (Setup Charges May Apply) Custom Lengths Up to 8 Ft Center Arm PLPB-6C Skate Blocks INST-1 Stainless Steel Bolt-Down Kit

PRODUCT DIMENSIONS

Height Top Backrest | 31 1/16 inches / 792 mm Overall Depth | 23 3/4 inches / 603 mm Length 72 inches / 1829 mm Seat Height | 17.5 inches / 445 mm Seat Depth | 16 1/8 inches / 407 mm Weight | 132 lbs / 60 kg

RECYCLED CONTENT

68% RECYCLED CONTENT BY WEIGHT 100% RECYCLABLE





Wishbone Ltd. provides an extended 10 year limited warranty from the date



PIPELINE BACKLESS PARK BENCH

Model Number: PLSB-6 (6ft)



PRODUCT SPECIFICATIONS

100% Recycled Plastic Slats

This product will not rot, splinter, or warp reducing maintenance costs over the life of the

Colours Available: Black, Grey, Redwood, Sand, Walnut

10 YEAR LIMITED WARRANTY

Schedule 40 Aluminum Pipe

Super Durable Powder Coated Aluminium Frame

Standard Colours: Brown Slate, Victor Ridge II, Nordic Lichen, Timeless Rust, Grey Gold, Textured Silver, Precious Sand, Groovy Red, Black Textured, Earth Clay, Noble Bronze, Modern Khaki, Flame Red, Pastel Orange, Signal Violet, Traffic Yellow, Ultramarine Blue, Water Blue, Yellow Green

Surface Mount





DESIGNER NOTES

Many site furniture manufacturers offer tubular styles of picnic tables to deliver a certain look and at certain price points; however, very few offer a complete complementary family of products. The Pipeline Backless Park Bench bridges that gap by matching existing picnic tables already present in the marketplace, but also rounds out a complete family of products specifically designed around this look.

There are striking similarities with each member of this family. The leg-end frame shape of the bench legs matches the side profile of the picnic table and the bike rack. The same lumber profile is consistent on the benches and table providing a similar motif, and in the event of damage, makes replacement boards easily replaceable. The lightweight all-aluminum construction has the obvious benefits of lower maintenance, durability, corrosion resistance, and movability compared to traditional steel frames. And finally, the seat armrest positioning has been designed to discourage skate boarders. The armrest protrudes just enough to make it difficult to "grind" the leading edge of the seat section.

CUSTOMIZED SOLUTIONS

Custom Powder Coating (Setup Charges May Apply) Custom Lengths Up to 8 Ft **Skate Blocks** INST-1.5 Stainless Steel Bolt-Down Kit.

PRODUCT DIMENSIONS

Overall Depth Seat Depth Weight

RECYCLED CONTENT

100% RECYCLABLE

Height Top Armrest | 24.5 inches / 622 mm 18 7/16 inches / 470 mm Length 72 inches / 1829 mm Seat Height | 17.5 inches / 445 mm 16 1/8 inches / 407 mm 85 lbs / 39 kg

AVAILABLE RECYCLED PLASTIC LUMBER COLOURS







Wishbone Ltd. provides an extended 10 year limited warranty from the date



64% RECYCLED CONTENT BY WEIGHT

RUTHERFORD BENCH - ANGLED LEG

Model Number: RAL-6





DESIGNER NOTES

Named after a good friend of the designer, the Rutherford bench is one of the original designs from when the company was first founded and still is one of our most celebrated. We wanted this version to take into consideration some of the feedback we received. The goal was to get the most optimal comfort for a specific demographic: our senior citizens. Many of the modifications were driven by this group's needs and comments. The seat height was raised, the angle of the backrest adjusted, and the height of the armrest tweaked to make this bench extremely comfortable and user friendly. This was the first bench that employed an all-aluminum frame as opposed to steel, making it more affordable and rust-proof. The armrest and seatback have been designed to discourage our skateboarding friends from using them as a rail to grind. Ideally suited for many scenarios ranging from parks to playgrounds, the Rutherford truly shines as a dedication or memorial bench.

AVAILABLE RECYCLED PLASTIC LUMBER COLOURS





PRODUCT SPECIFICATIONS

100% Recycled Plastic Slats

This product will not rot, splinter, or warp reducing maintenance costs over the life of the product.

Colours Available: Black, Grey, Redwood, Sand, Walnut

10 YEAR LIMITED WARRANTY

Durable Powder Coated Aluminum Frame

Standard Colours: Brown Slate, Victor Ridge II, Nordic Lichen, Timeless Rust, Grey Gold, Textured Silver, Precious Sand, Groovy Red, Black Textured, Earth Clay, Noble Bronze, Modern Khaki, Flame Red, Pastel Orange, Signal Violet, Traffic Yellow, Ultramarine Blue, Water Blue, Yellow Green

Long Lasting Stainless Steel Hardware

CUSTOMIZED SOLUTIONS

Custom Powder Coating
(Setup Charges May Apply)
Gifting Program
(Custom Inset Bronze Plaques)
LED Lighting built into the seat.
Center arm
Custom Lengths from 4 ft to 8 ft
Skate blocks

Optional 30 "Table Model #RT-30 Stainless steel bolt down kit

PRODUCT DIMENSIONS

Total Height Seat Height Seat Depth Total Length Weight 34.5 inches / 876mm 17.5 inches / 445mm 17 inches / 432mm 6 feet / 183cm 135 lbs / 61 kg

RECYCLED CONTENT

64% RECYCLED CONTENT BY WEIGHT 100% RECYCLABLE





Wishbone Ltd. provides an extended 10 year limited warranty from the date of invoice



RUTHERFORD BENCH - ANGLED LEG - ALL METAL

Model Number: RAL-6AL (6ft)





DESIGNER NOTES

This all-aluminum bench is a new take on the Rutherford series, one of our most specified product categories. Though it keeps with the same design, this new version now offers a fresh and modern look with the omission of recycled plastic and the addition of aluminum seats and backrests. The panels can be powder coated in a different colour than the frame, opening up plenty of style options. The all-aluminum design also brings with it the benefit of being half the weight of the original version, making it easy to move around for application where it does not need to be secured to the ground. At times where budget is limited, this cost-effective bench creates a stylish look without sacrificing quality.



PRODUCT SPECIFICATIONS

Durable Powder Coated Aluminum Frame

Standard Colours: Brown Slate, Victor Ridge II, Nordic Lichen, Timeless Rust, Grey Gold, Textured Silver, Precious Sand, Groovy Red, Black Textured, Earth Clay, Noble Bronze, Modern Khaki, Flame Red, Pastel Orange, Signal Violet, Traffic Yellow, Ultramarine Blue, Water Blue, Yellow Green

Long Lasting Stainless Steel Hardware

CUSTOMIZED SOLUTIONS

Custom Powder Coating

Frame, seat and back inserts, can be powder coated with different colours

(Setup Charges May Apply)

Gifting Program

(Custom Inset Bronze Plagues)

Center arm

Custom Lengths from 4 ft to 8 ft

Fitted All-Weather Fabric Cushion for the Seat Section Skate Blocks

INST-1.5 Stainless Steel Bolt-Down Kit

PRODUCT DIMENSIONS

Total Height Seat Height Seat Depth Total Length Weight 34.5 inches / 876 mm 17.5 inches / 445 mm 17 inches / 432 mm 6 feet / 183 cm 70 lbs / 32 kg

RECYCLED CONTENT

0% RECYCLED CONTENT BY WEIGHT 100% RECYCLABLE





Wishbone Ltd. provides an extended 10 year limited warranty from the date of invoice



RUTHERFORD BENCH - WIDE BODY

Model Number: RW-6







PRODUCT SPECIFICATIONS

100% Recycled Plastic Slats

This product will not rot, splinter, or warp reducing maintenance costs over the life of the

Colours Available: Black, Grey, Redwood, Sand, Walnut

10 YEAR LIMITED WARRANTY

Durable Powder Coated Aluminum Frame

Standard Colours: Brown Slate, Victor Ridge II, Nordic Lichen, Timeless Rust, Grey Gold, Textured Silver, Precious Sand, Groovy Red, Black Textured, Earth Clay, Noble Bronze, Modern Khaki, Flame Red, Pastel Orange, Signal Violet, Traffic Yellow, Ultramarine Blue, Water Blue, Yellow Green

Long Lasting Stainless Steel Hardware

CUSTOMIZED SOLUTIONS

Custom Powder Coating (Setup Charges May Apply)

Gifting Program

(Custom Inset Bronze Plaques)

LED Lighting built into the seat.

Center arm

Custom Lengths from 4 ft to 8 ft

Skate blocks

Stainless steel bolt down kit

DESIGNER NOTES

This is one of our bestselling benches in a wide body design. The additional space on each end provides extra leg room for optimal comfort and ease of accessibility. The angle of the armrest matches exactly to the way one's leg naturally rests. The beauty of these features is that they allow any user (but specifically older users) to effortlessly get in and out of the bench. Designed with aesthetics and serenity in mind this bench virtually invites the user to sit for long periods in style.

AVAILABLE RECYCLED PLASTIC LUMBER COLOURS













PRODUCT DIMENSIONS

Total Height Seat Height Seat Depth Total Length Weight

34.5 inches / 876mm 17.5 inches / 445mm 17 inches / 432mm 6 feet / 183cm 135 lbs / 61 kg

RECYCLED CONTENT

64% RECYCLED CONTENT BY WEIGHT 100% RECYCLABLE





Wishbone Ltd. provides an extended 10 year limited warranty from the date



RUTHERFORD BACKLESS BENCH

Model Number: RSB-6





Elegant and functional, this backless bench from the Rutherford series has a modern angled leg design on all sides. The comfort of the seat is complimented by ample armrests which provide the user a way to lean and relax. The high profile of the armrests also reduces the likelihood of damage due to opportunistic skateboarders. This bench can be customized to lengths of 4 to 8 feet. It is available with or without armrests.

AVAILABLE RECYCLED PLASTIC LUMBER COLOURS













PRODUCT SPECIFICATIONS

100% Recycled Plastic Slats

This product will not rot, splinter, or warp reducing maintenance costs over the life of the

Colours Available: Black, Grey, Redwood, Sand, Walnut

10 YEAR LIMITED WARRANTY

Durable Powder Coated Aluminum Frame

Standard Colours: Brown Slate, Victor Ridge II, Nordic Lichen, Timeless Rust, Grey Gold, Textured Silver, Precious Sand, Groovy Red, Black Textured, Earth Clay, Noble Bronze, Modern Khaki, Flame Red, Pastel Orange, Signal Violet, Traffic Yellow, Ultramarine Blue, Water Blue, Yellow Green

Long Lasting Stainless Steel Hardware

CUSTOMIZED SOLUTIONS

Custom Powder Coating (Setup Charges May Apply) Custom Lengths from 4 ft to 8 ft INT-1 Stainless Steel Bolt-Down Kit

PRODUCT DIMENSIONS

Total Height Seat Height Total Depth Seat Depth Total Length

26 inches / 660 mm 17.5 inches / 445 mm 30.25 inches / 768 mm 22 inches / 559 mm 6 feet / 183 cm Weight | 85 lbs / 39 kg

RECYCLED CONTENT

64% RECYCLED CONTENT BY WEIGHT 100% RECYCLABLE





Wishbone Ltd. provides an extended 10 year limited warranty from the date



SKYLINE PARK BENCH

Model Number: SLB-6





PRODUCT SPECIFICATIONS

100% Recycled Plastic Slats

This product will not rot, splinter, or warp reducing maintenance costs over the life of the

Colours Available: Black, Grey, Redwood, Sand, Walnut

Durable Powder Coated Aluminum Frame

Standard Colours: Brown Slate, Victor Ridge II, Nordic Lichen, Timeless Rust, Grey Gold, Textured Silver, Precious Sand, Groovy Red, Black Textured, Earth Clay, Noble Bronze, Modern Khaki, Flame Red, Pastel Orange, Signal Violet, Traffic Yellow, Ultramarine Blue, Water Blue, Yellow, Green

Long Lasting Stainless Steel Hardware

CUSTOMIZED SOLUTIONS

Custom Powder Coating (Setup Charges May Apply)

Custom Lengths up to 10 ft

Customized Location of the Arm Rests

INST-1.5 Stainless Steel Bolt-Down Kit

DESIGNER NOTES

The trendy and minimalist styling of the Skyline Bench was designed to complement the clean, straight lines found in much of today's architecture. Taking its cues from similar European designs, the small backrest maximizes comfort while reducing material usage. The unique extended seat design accentuates the overall look and allows users to sit in a multitude of ways. The extensions also function as convenient side-tables! The raised lumber on the seat of all Skyline Series benches provides a touch of extra comfort by softening the finished metal corners.

AVAILABLE RECYCLED PLASTIC LUMBER COLOURS



PRODUCT DIMENSIONS

Total Heigh: 32 inches / 82 cm Total Depth: 22.5 inches / 57 cm Seat Height: 17.5 inches / 45 cm Seat Depth: 17.5 inches / 45 cm Length: 72 inches / 183 cm Weight: 77 lbs / 35 kg

RECYCLED CONTENT

62% RECYCLED CONTENT BY WEIGHT 100% RECYCLABLE





Wishbone Ltd. provides an extended 10 year limited warranty from the date of invoice



SKYLINE CURVED PARK BENCH

Model Number: SLCB-6



PRODUCT SPECIFICATIONS

100% Recycled Plastic Slats

This product will not rot, splinter, or warp reducing maintenance costs over the life of the product.

Colours Available: Black, Grey, Redwood, Sand, Walnut

10 Year LIMITED WARRANTY

Durable Powder Coated Aluminum Frame

Standard Colours: Brown Slate, Victor Ridge II, Nordic Lichen, Timeless Rust, Grey Gold, Textured Silver, Precious Sand, Groovy Red, Black Textured, Earth Clay, Noble Bronze, Modern Khaki, Flame Red, Pastel Orange, Signal Violet, Traffic Yellow, Ultramarine Blue, Water Blue, Yellow Green

Long Lasting Stainless Steel Hardware



Custom Powder Coating (Setup Charges May Apply) Optional Backrest Inside and Outside (See Downloads) Optional Armrests (See Downloads)

INST-1.5 Stainless steel bolt down kit



DESIGNER NOTES

The modern design of the Skyline Curved Bench brings an organic flow to any outdoor space. Form a circle around a tree for an inviting shady sitting spot or combine curved pieces together to create a flowing serpentine design that could go on forever. This bench can be made with or without armrests and there is an option to have it made with a backrest for comfortable seating. The view can be enjoyed from both sides without the backrest and appeals to those wanting a modern design. Each bench can be custom designed for client's specific objectives. Keep in mind that the smaller the radius in the design results in bigger gaps between the boards. The aluminum frame is both light and sturdy, while the tightly spaced 2"x3" lumber provides an excellent seating surface. Durability and stunning style; it's that!

Seat Height

PRODUCT DIMENSIONS

Seat Depth Total Length

(corner to corner) Weight

Outside Diameter (6 sections)

> Inside Diameter (6 sections)

17.5 inches / 444 mm 20 3/8 inches / 516 mm 72 inches / 1829 mm

69 lbs / 31 kg 12 ft / 366 cm

104 inches / 264 cm

AVAILABLE RECYCLED PLASTIC LUMBER COLOURS













RECYCLED CONTENT

62% RECYCLED CONTENT BY WEIGHT 100% RECYCLABLE





Wishbone Ltd. provides an extended 10 year limited warranty from the date



SKYLINE DOUBLE SEAT PARK BENCH

Model Number: SLB-10D





PRODUCT SPECIFICATIONS

100% Recycled Plastic Slats

This product will not rot, splinter, or warp reducing maintenance costs over the life of the

Colours Available: Black, Grey, Redwood, Sand, Walnut

Durable Powder Coated Aluminum Frame

Standard Colours: Brown Slate, Victor Ridge II, Nordic Lichen, Timeless Rust, Grey Gold, Textured Silver, Precious Sand, Groovy Red, Black Textured, Earth Clay, Noble Bronze, Modern Khaki, Flame Red, Pastel Orange, Signal Violet, Traffic Yellow, Ultramarine Blue, Water Blue, Yellow Green

Long Lasting Stainless Steel Hardware

CUSTOMIZED SOLUTIONS

Custom Powder Coating (Setup Charges May Apply)

Customized Location and Positioning of the Back Rests

INST-1.5 Stainless Steel Bolt-Down Kit

DESIGNER NOTES

Inviting, stylish, and versatile describe the Skyline Double Seat Park Bench. The seats can be installed facing either direction making it customizable for any setting. The center seat section spanning the entire length adds to this minimalistic design. The repeating square leg and arm motif is both visually pleasing and functional. As with the rest of the Skyline series the lumber is raised slightly above the finished metal edges to enhance comfort while retaining a modern look.

AVAILABLE RECYCLED PLASTIC LUMBER COLOURS



PRODUCT DIMENSIONS

Total Height
Depth
Seat Height
Seat Depth
Total Length
Seat Length Per Section

Height 32 inches / 813mm
Depth 19.5 inches / 495mm
Height 17.5 inches / 445 mm
The Depth 17.5 inches / 445 mm
Hength 114 inches / 2896 cm
Her Section 46 inches / 1168 mm
Weight 140 lbs / 63.5 kg

RECYCLED CONTENT

60% RECYCLED CONTENT BY WEIGHT 100% RECYCLABLE





Wishbone Ltd. provides an extended 10 year limited warranty from the date of invoice



SKYLINE BACKLESS PARK BENCH

Model Number: SLSB-6





This backless bench version has all the refined features of the Skyline series and compliments its surroundings wherever it is installed. As with the rest of the Skyline series, the lumber is raised slightly above the finished metal edges to enhance comfort while retaining a modern look. Placed in tandem or alongside either the Skyline Park Bench or Double Park Bench, these sleek models provide form and function in a compact design.

AVAILABLE RECYCLED PLASTIC LUMBER COLOURS







Wishbone Ltd. provides an extended 10 year limited warranty from the date



PRODUCT SPECIFICATIONS

100% Recycled Plastic Slats

This product will not rot, splinter, or warp reducing maintenance costs over the life of the

Colours Available: Black, Grey, Redwood, Sand, Walnut

Durable Powder Coated Aluminum Frame

Standard Colours: Brown Slate, Victor Ridge II, Nordic Lichen, Timeless Rust, Grey Gold, Textured Silver, Precious Sand, Groovy Red, Black Textured, Earth Clay, Noble Bronze, Modern Khaki, Flame Red, Pastel Orange, Signal Violet, Traffic Yellow, Ultramarine Blue, Water Blue,

Long Lasting Stainless Steel Hardware

CUSTOMIZED SOLUTIONS

Custom Powder Coating (Setup Charges May Apply)

Custom Lengths up to 10 ft

Customized Location of the Arm Rests

INST-1.5 Stainless Steel Bolt-Down Kit

PRODUCT DIMENSIONS

Total Height Depth Seat Height Seat Depth Total Length

22 inches / 559 mm 19.5 inches / 495 mm 17.5 inches / 445 mm 17.5 inches / 445 mm 72 inches / 1829 cm Weight | 75 lbs / 34 kg

RECYCLED CONTENT

64% RECYCLED CONTENT BY WEIGHT 100% RECYCLABLE



STANDARD BENCH

Model Number: SB-6 (6 ft with armrests) SB-5 (5 ft with armrests) SBNA-6 (6 ft without armrests) SBNA-5 (5 ft without armrests)



DESIGNER NOTES

The Standard Park Bench features single pedestal legs and a slightly angled backrest. This was Wishbone's first site furnishing design that still survives to present day. Conceived as a tribute to one of the most common bench styles, this model incorporates all the low maintenance attributes inherent to our products: powder coated aluminum frame, 100% recycled plastic slats, and stainless steel fasteners. It may not be the 'looker' of the bunch, but it gets the job done.

AVAILABLE RECYCLED PLASTIC LUMBER COLOURS





PRODUCT SPECIFICATIONS

100% Recycled Plastic Slats

This product will not rot, splinter, or warp reducing maintenance costs over the life of the

Colours Available: Black, Grey, Redwood, Sand, Walnut

10 YEAR LIMITED WARRANTY

Durable Powder Coated Aluminum Frame

Standard Colours: Brown Slate, Victor Ridge II, Nordic Lichen, Timeless Rust, Grey Gold, Textured Silver, Precious Sand, Groovy Red, Black Textured, Earth Clay, Noble Bronze, Modern Khaki, Flame Red, Pastel Orange, Signal Violet, Traffic Yellow, Ultramarine Blue, Water Blue, Yellow Green

Long Lasting Stainless Steel Hardware

CUSTOMIZED SOLUTIONS

Custom Powder Coating
(Setup Charges May Apply)
Gifting Program
(Custom Inset Bronze Plaques)
In Ground Mounting
Set of 2 Arm Rests
Center Arm Rest
4 ft - 10 ft Lengths
Skate Blocks

INST-1 Stainless Steel Bolt-Down Kit

PRODUCT DIMENSIONS

Total Height: 33 inches / 83 cm Total Depth: 24 inches / 61 cm Seat Height: 18 inches / 45 cm Seat Depth: 13 inches / 34 cm Total Length: 72 inches / 183 cm

Weight: 97 lbs / 44 kg

RECYCLED CONTENT

72% RECYCLED CONTENT BY WEIGHT 100% RECYCLABLE





Wishbone Ltd. provides an extended 10 year limited warranty from the date of invoice



SURRE PARK BENCH

Model Number: SRB-8 (Shown), SRB-6 (6ft)







DESIGNER NOTES

The SurRe was a developed hand-in-hand with the City of Surrey. Their request was for a bench that had a high recycled content and a distinctive design that would set it apart. The custom cast leg ends, clean lines, picture framed recycled plastic lumber, and minimal board gapping combine to make a truly unique bench. This bench was on display at the City Hall for 6 months and got a unanimous thumbs up from the general public. The extensions on either end provide a variety of different seating options and surprisingly, encourages folks that don't even know each other to actually sit on the bench at the same time. The backless portion and the armrest seem to create an invisible divide. This model commands attention, whether as a standalone piece or as part of a larger set. The name was created by combining "Sur" for the City of Surrey and "Re" for Recycled. Available in 6 to 9-foot lengths.

AVAILABLE RECYCLED PLASTIC LUMBER COLOURS
















PRODUCT SPECIFICATIONS

100% Recycled Plastic Slats

This product will not rot, splinter, or warp reducing maintenance costs over the life of the

Colours Available: Black, Grey, Redwood, Sand, Walnut

10 YEAR LIMITED WARRANTY

Durable Powder Coated Cast Aluminum Frame

Standard Colours: Brown Slate, Victor Ridge II, Nordic Lichen, Timeless Rust, Grey Gold, Textured Silver, Precious Sand, Groovy Red, Black Textured, Earth Clay, Noble Bronze, Modern Khaki, Flame Red, Pastel Orange, Signal Violet, Traffic Yellow, Ultramarine Blue, Water Blue, Yellow Green

Long Lasting Stainless Steel Hardware

CUSTOMIZED SOLUTIONS

Custom Powder Coating (Setup Charges May Apply) Gifting Program (Custom Inset Bronze Plaques)

LED Lighting built into the seat.

Without arm rests (SRBNA-8)

Without back rest (SRSB-8)

9 ft version with arm rests SRB-9

6 ft version with arm rests SRB-6

Skate blocks

INST-1.5 Stainless Steel Bolt-Down Kit

PRODUCT DIMENSIONS

Total Height: 33 inches / 84 cm Seat Height: 18.5 inches / 47 cm Seat Depth: 19 inches / 48 cm Total Length: 96 inches / 244 cm

Weight: 180 lbs / 82 kg

RECYCLED CONTENT

95% RECYCLED CONTENT BY WEIGHT **100% RECYCLABLE**





Wishbone Ltd. provides an extended 10 year limited warranty from the date



SURRE BACKLESS PARK BENCH

Model Number: SRSBA-6



DESIGNER NOTES

The SurRe Backless Bench is the 'backless' counterpart of the distinctive SurRe Bench.

The picture-framed seating surface is spacious and allows for sitting in multiple directions. Minimal board gapping makes for a very solid and comfortable seat. The armrests provide personal space for the user while still encouraging interaction and conversation between strangers. Furthermore, the armrests restrict skate boarding and sleeping. As all of our site furnishings, this model is easy to maintain and clean under and around. The name was created by combining "Sur" for the City of Surrey and "Re" for Recycled. They helped in the original design of the version with a backrest.

AVAILABLE RECYCLED PLASTIC LUMBER COLOURS





PRODUCT SPECIFICATIONS

100% Recycled Plastic Slats

This product will not rot, splinter, or warp reducing maintenance costs over the life of the

Colours Available: Black, Grey, Redwood, Sand, Walnut

10 YEAR LIMITED WARRANTY

Durable Powder Coated Cast Aluminum Frame

Standard Colours: Brown Slate, Victor Ridge II, Nordic Lichen, Timeless Rust, Grey Gold, Textured Silver, Precious Sand, Groovy Red, Black Textured, Earth Clay, Noble Bronze, Modern Khaki, Flame Red, Pastel Orange, Signal Violet, Traffic Yellow, Ultramarine Blue, Water Blue, Yellow Green

Long Lasting Stainless Steel Hardware

CUSTOMIZED SOLUTIONS

Custom Powder Coating (Setup Charges May Apply) LED Lighting built into the seat.

With-out arm rests (SRSB-6)

4 ft version with arm rests SRSBA-4

8 ft version with arm rests SRSBA-8

Skate blocks to protect the edges. SB-SE2

INST-1.5 Stainless Steel Bolt-Down Kit

PRODUCT DIMENSIONS

Height Top of Armrest Seat Height Seat Depth Total Length Weight

34 inches / 610 mm 18.5 inches / 470 mm 18.5 inches / 470 mm 72 inches / 183 cm 132 lbs / 60 kg

RECYCLED CONTENT

45% RECYCLED CONTENT BY WEIGHT 100% RECYCLABLE





Wishbone Ltd. provides an extended 10 year limited warranty from the date of invoice



TENAJ PARK BENCH

Model Number: TJB-5 (5 ft) TJB-6 (6 ft)







DESIGNER NOTES

The TENAJ Park Bench offers a curvy, metallic, and modern look that still retained the low maintenance and comfort benefits of recycled plastic. The arm rests and seat back are strategically designed to prevent and deter skate boarders while still maintaining a comfort level that customers have grown to expect from Wishbone. A simplistic fastening system was designed to make this bench a breeze to ship and assemble on site, saving time and money through the installation process. The TENAJ Bench has a low environmental impact by utilizing 100% recycled plastic lumber and aluminum from recycled automobile rims.

The name for this futuristic bench came about when the designer's wife commented that although several of his friends already had a 'namesake' bench she was still waiting. See if you can figure out the how she got her way. (Hint: some things work better backwards)

AVAILABLE RECYCLED PLASTIC LUMBER COLOURS













PRODUCT SPECIFICATIONS

100% Recycled Plastic Slats

This product will not rot, splinter, or warp reducing maintenance costs over the life of the

Colours Available: Black, Grey, Redwood, Sand, Walnut

10 YEAR LIMITED WARRANTY

Durable Powder Coated Cast Aluminum Frame

Standard Colours: Brown Slate, Victor Ridge II, Nordic Lichen, Timeless Rust, Grey Gold, Textured Silver, Precious Sand, Groovy Red, Black Textured, Earth Clay, Noble Bronze, Modern Khaki, Flame Red, Pastel Orange, Signal Violet, Traffic Yellow, Ultramarine Blue, Water Blue, Yellow Green

Long Lasting Stainless Steel Hardware Surface Mountable

CUSTOMIZED SOLUTIONS

Custom Powder Coating (Setup Charges May Apply) Custom Cast Lettering on the Leg Ends **LED Lighting** Custom lengths 2-6 ft INST-1.5 Stainless Steel Bolt-Down Kit

PRODUCT DIMENSIONS (TJB-5)

Total Height Seat Height Seat Depth Total Depth Total Length

32 inches / 826 mm 19 inches / 368 mm 14.5 inches / 444 mm 27 inches / 686 mm 60 inches / 1524 mm Weight | 120 lbs / 54 kg

RECYCLED CONTENT

95% RECYCLED CONTENT BY WEIGHT **100% RECYCLABLE**





Wishbone Ltd. provides an extended 10 year limited warranty from the date



TENAJ BACKLESS PARK BENCH

Model Number: TJSB-5 (5 ft) TJSB-6 (6 ft)





PRODUCT SPECIFICATIONS

100% Recycled Plastic Slats

This product will not rot, splinter, or warp reducing maintenance costs over the life of the

Colours Available: Black, Grey, Redwood, Sand, Walnut

10 YEAR LIMITED WARRANTY

Durable Powder Coated Cast Aluminum Frame

Standard Colours: Brown Slate, Victor Ridge II, Nordic Lichen, Timeless Rust, Grey Gold, Textured Silver, Precious Sand, Groovy Red, Black Textured, Earth Clay, Noble Bronze, Modern Khaki, Flame Red, Pastel Orange, Signal Violet, Traffic Yellow, Ultramarine Blue, Water Blue, Yellow Green

Long Lasting Stainless Steel Hardware Surface Mountable

CUSTOMIZED SOLUTIONS

Custom Powder Coating (Setup Charges May Apply) Custom Cast Lettering on the Leg Ends **LED Lighting** Custom lengths 2-6 ft INST-1.5 Stainless Steel Bolt-Down Kit

DESIGNER NOTES

The futuristic design of the TENAJ backless bench has a gravity-defying look. The flowing armrest and leg design combined with the cantilevered seat round out this unconventional modern bench. Without the visual cue of a backrest, users (and sometimes even installers!) can be uncertain as to which side is the 'front' of the bench. Regardless, the TENAJ is surprisingly balanced and comfortable in either direction. The TENAJ backless bench has a low environmental impact by utilizing 100% recycled plastic lumber and aluminum from recycled automobile rims.

AVAILABLE RECYCLED PLASTIC LUMBER COLOURS



Black



Grey









PRODUCT DIMENSIONS (5FT)

Total Height Seat Height **Total Depth** Total Length Weight

19 inches / 483 mm 17.5 inches / 444 mm 24 inches / 610 mm 5 feet / 152 cm 70 lbs / 32 kg

RECYCLED CONTENT

95% RECYCLED CONTENT BY WEIGHT **100% RECYCLABLE**





Wishbone Ltd. provides an extended 10 year limited warranty from the date



THOMPSON BACKLESS PARK BENCH

Model Number: TSB-6 (6ft) Shown, TSB-5 (5ft), TSB-8 (8ft), TSB-10 (10ft)



PRODUCT SPECIFICATIONS

100% Recycled Plastic Slats

This product will not rot, splinter, or warp reducing maintenance costs over the life of the

Colours Available: Black, Grey, Redwood, Sand, Walnut

10 YEAR LIMITED WARRANTY

Durable Powder Coated Aluminum Frame

Standard Colours: Brown Slate, Victor Ridge II, Nordic Lichen, Timeless Rust, Grey Gold, Textured Silver, Precious Sand, Groovy Red, Black Textured, Earth Clay, Noble Bronze, Modern Khaki, Flame Red, Pastel Orange, Signal Violet, Traffic Yellow, Ultramarine Blue, Water Blue, Yellow Green

Long Lasting Stainless Steel Hardware

Surface Mountable



Custom Powder Coating (Setup Charges Apply)

In Ground Mounting

PRODUCT DIMENSIONS

Total Height

Seat Height

Seat Depth

Weight

Total Length

Set of 2 Arm Rests

Centre Arm

4 ft, 5 ft, 8 ft and 10 ft Lengths

LED lighting on selected sizes

Skate Block

INST-1.5 Stainless Steel Bolt-Down Kit



DESIGNER NOTES

The decorative yet rugged Thompson is an upgraded version of the contoured backless bench. Originally designed as one-off product for the designer's deck, this bench wound up setting the standard for Thompson Rivers University. For their 25th anniversary they were looking for an ornate bench design that still satisfied functional requirements such as durability and ease of maintenance. The Thompson is right at home in any high traffic, high usage environment such as schools and outdoor malls. Take this bench to the next level with built-in LED lighting (see Installation Gallery). Available in 6'-12' lengths.

AVAILABLE RECYCLED PLASTIC LUMBER COLOURS













RECYCLED CONTENT

95% RECYCLED CONTENT BY WEIGHT **100% RECYCLABLE**





Wishbone Ltd. provides an extended 10 year limited warranty from the date



Visit us online at www.Wishboneltd.com

17 inches / 445mm

17 inches / 445mm

6 feet / 183cm

68lbs / 31 kg

14.5 inches / 368mm

URBAN FORM BACKLESS BENCH

Model Number: UFSB-5



PRODUCT SPECIFICATIONS

Perma-Deck T&G Recycled Plastic Slats

This product will not rot, splinter, or warp reducing maintenance costs over the life of the product.

Colours Available: Black, Grey, Redwood, Sand, Walnut

Durable Powder Coated Aluminum Frame

Standard Colours: Brown Slate, Victor Ridge II, Nordic Lichen, Timeless Rust, Grey Gold, Textured Silver, Precious Sand, Groovy Red, Black Textured, Earth Clay, Noble Bronze, Modern Khaki, Flame Red, Pastel Orange, Signal Violet, Traffic Yellow, Ultramarine Blue, Water Blue, Yellow Green

Long Lasting Stainless Steel Hardware



Custom Powder Coating (Setup Charges May Apply)

Custom Lengths

Skate Blocks

INST-1 Stainless Steel Bolt-Down Kit





DESIGNER NOTES

The concept of this series was to design a group of site furnishings that reflected a modern, angular, and minimalist aesthetic, popular in contemporary architecture today. The Urban Form Park Bench's distinctive three-quarter cantilevered backrest; suggestive of a French-style chaise lounge, provides users with a 360- degree viewing opportunity. In keeping with the clean look this bench is meticulously finished with framed-in lumber and no exposed hardware. The slightly raised slats on the seat and back make for a very comfortable repose. This model is a delight to look at from any angle without compromising the benefits of recycled plastic and aluminum construction. Keeping with our environmental stewardship efforts the bench design minimizes waste and maximizes recycled content.

AVAILABLE RECYCLED PLASTIC LUMBER COLOURS



PRODUCT DIMENSIONS

Height Depth Total Length Weight 17.5 inches / 445 mm 16.5 inches / 419 mm 56 inches / 1422 mm 80 lbs / 36 kg

RECYCLED CONTENT

59% RECYCLED CONTENT BY WEIGHT 100% RECYCLABLE





Wishbone Ltd. provides an extended 10 year limited warranty from the date of invoice



URBAN FORM PARK BENCH

Model Number: UFB-5



DESIGNER NOTES

The concept of this series was to design a group of site furnishings that reflected a modern, angular, and minimalist aesthetic, popular in contemporary architecture today. The Urban Form Park Bench's distinctive three-quarter cantilevered backrest; suggestive of a French-style chaise lounge, provides users with a 360- degree viewing opportunity. In keeping with the clean look this bench is meticulously finished with framed-in lumber and no exposed hardware. The slightly raised slats on the seat and back make for a very comfortable repose. This model is a delight to look at from any angle without compromising the benefits of recycled plastic and aluminum construction. Keeping with our environmental stewardship efforts the bench design minimizes waste and maximizes recycled content.

AVAILABLE RECYCLED PLASTIC LUMBER COLOURS





PRODUCT SPECIFICATIONS

Perma-Deck T&G Recycled Plastic Slats

This product will not rot, splinter, or warp reducing maintenance costs over the life of the

Colours Available: Black, Grey, Redwood, Sand, Walnut

Durable Powder Coated Aluminum Frame

Standard Colours: Brown Slate, Victor Ridge II, Nordic Lichen, Timeless Rust, Grey Gold, Textured Silver, Precious Sand, Groovy Red, Black Textured, Earth Clay, Noble Bronze, Modern Khaki, Flame Red, Pastel Orange, Signal Violet, Traffic Yellow, Ultramarine Blue, Water Blue, Yellow Green

Long Lasting Stainless Steel Hardware

CUSTOMIZED SOLUTIONS

Custom Powder Coating (Setup Charges May Apply)

Custom Lengths

Skate Blocks

INST-1 Stainless Steel Bolt-Down Kit

PRODUCT DIMENSIONS

Total Height: 33.5 inches / 86 cm Total Depth: 21.5 inches / 55 cm Seat Height: 17.5 inches / 45 cm Seat Depth: 17.5 inches / 45 cm Length: 68 inches / 173 cm Weight: 158 lbs / 72 kg

RECYCLED CONTENT

61% RECYCLED CONTENT BY WEIGHT 100% RECYCLABLE





Wishbone Ltd. provides an extended 10 year limited warranty from the date of invoice



URBAN FORM FULL BACK PARK BENCH

Model Number: UFFB-6 (6 ft) UFFB-5 (5 ft)







The concept of this series was to design a group of site furnishings that reflected a modern, angular, and minimalist aesthetic, popular in contemporary architecture today. The Urban Form Park Bench's distinctive three-quarter cantilevered backrest; suggestive of a French-style chaise lounge, provides users with a 360- degree viewing opportunity. In keeping with the clean look this bench is meticulously finished with framed-in lumber and no exposed hardware. The slightly raised slats on the seat and back make for a very comfortable repose. This model is a delight to look at from any angle without compromising the benefits of recycled plastic and aluminum construction. Keeping with our environmental stewardship efforts the bench design minimizes waste and maximizes recycled content.

AVAILABLE RECYCLED PLASTIC LUMBER COLOURS





PRODUCT SPECIFICATIONS

Perma-Deck T&G Recycled Plastic Slats

This product will not rot, splinter, or warp reducing maintenance costs over the life of the

Colours Available: Black, Grey, Redwood, Sand, Walnut

Durable Powder Coated Aluminum Frame

Standard Colours: Brown Slate, Victor Ridge II, Nordic Lichen, Timeless Rust, Grey Gold, Textured Silver, Precious Sand, Groovy Red, Black Textured, Earth Clay, Noble Bronze, Modern Khaki, Flame Red, Pastel Orange, Signal Violet, Traffic Yellow, Ultramarine Blue, Water Blue,

Long Lasting Stainless Steel Hardware

CUSTOMIZED SOLUTIONS

Custom Powder Coating (Setup Charges May Apply)

Custom Lengths

Set of 2 Arm Rests

Centre Arm Rest

Skate Blocks

INST-1 Stainless Steel Bolt-Down Kit

PRODUCT DIMENSIONS

Height Depth Seat Height Seat Depth Total Length

33.5 inches / 851 mm 21inches / 533 mm 17.5 inches / 445 mm 16.5 inches / 419 mm 68 inches / 1727 mm Weight | 135 lbs / 61 kg

RECYCLED CONTENT

65% RECYCLED CONTENT BY WEIGHT **100% RECYCLABLE**





Wishbone Ltd. provides an extended 10 year limited warranty from the date



Model Number: UFBAL-5





DESIGNER NOTES

The reasoning behind developing this all-aluminum version of our popular Urban Form Bench was two-fold. Firstly, to provide more options. The all metal gives a slick, modern look as opposed to plastic wood or traditional lumber. From a maintenance perspective the product minimizes the opportunity for vandalism; specifically, graffiti and carving. Should damage occur, touching up the metal is easy. The tubular metal seating surface is fitted to the frame with a no-weld design making individual bars simple to replace. In addition, the tubular aluminum bars are much stronger than typical slats leading to a very robust bench overall. As with the rest of our Urban Form series, the simple lines and consistent dimensions complement any contemporary setting.



PRODUCT SPECIFICATIONS

Durable Powder Coated Aluminum Frame

Standard Colours: Brown Slate, Victor Ridge II, Nordic Lichen, Timeless Rust, Grey Gold, Textured Silver, Precious Sand, Groovy Red, Black Textured, Earth Clay, Noble Bronze, Modern Khaki, Flame Red, Pastel Orange, Signal Violet, Traffic Yellow, Ultramarine Blue, Water Blue, Yellow Green

Long Lasting Stainless Steel Hardware Innovative NO WELD Design Easy on site component replacement

CUSTOMIZED SOLUTIONS

Custom Powder Coating (Setup Charges May Apply)

Custom Lengths from 2 ft - 6 ft

INST-1 Stainless Steel Bolt-Down Kit

PRODUCT DIMENSIONS

Total Height Seat Height Seat Depth Total Length Weight

33.5 inches / 851 mm 17.5 inches / 445 mm 16.5 inches / 419 mm 56.5 inches / 1435 mm 58lbs / 26 kg

RECYCLED CONTENT

UP TO 10% RECYCLED CONTENT BY WEIGHT 100% RECYCLABLE





Wishbone Ltd. provides an extended 10 year limited warranty from the date



URBAN FORM SPLIT BACK CONVERSATION BENCH

Model Number: UFB2-5





PRODUCT SPECIFICATIONS

Perma-Deck T&G Recycled Plastic Slats

This product will not rot, splinter, or warp reducing maintenance costs over the life of the

Colours Available: Black, Grey, Redwood, Sand, Walnut

Durable Powder Coated Aluminum Frame

Standard Colours: Brown Slate, Victor Ridge II, Nordic Lichen, Timeless Rust, Grey Gold, Textured Silver, Precious Sand, Groovy Red, Black Textured, Earth Clay, Noble Bronze, Modern Khaki, Flame Red, Pastel Orange, Signal Violet, Traffic Yellow, Ultramarine Blue, Water Blue,

Long Lasting Stainless Steel Hardware

CUSTOMIZED SOLUTIONS

Custom Powder Coating (Setup Charges May Apply)

Custom Lengths

Skate Blocks

INST-1 Stainless Steel Bolt-Down Kit

DESIGNER NOTES

Designed with the same look and features as the rest of the Urban Form series, this elegant and captivating bench allows users to face in either direction. The central armrest provides a boundary for personal space while still allowing for interaction, intimacy, and collaboration. The armrest also serves as a platform for a coffee cup, cellphone, or small board game. Simple forms and fully finished surfaces, with minimally exposed fasteners match contemporary architectural trends. The raised plastic lumber slats and angled backrest provide an exceedingly comfortable sitting experience. This is the perfect bench to view the surroundings from two different vantage points.

AVAILABLE RECYCLED PLASTIC LUMBER COLOURS













Walnut

PRODUCT DIMENSIONS

Height | Depth Seat Height Seat Depth Length **Backrest Width** Weight

33.5 inches / 851 mm 21.5 inches / 546 mm 17.5 inches / 445 mm 16.5 inches / 419 mm 56 inches / 1422 mm 21 inches / 533 mm 114 lbs / 52 kg

RECYCLED CONTENT

75% RECYCLED CONTENT BY WEIGHT **100% RECYCLABLE**





Wishbone Ltd. provides an extended 10 year limited warranty from the date



VINCENT BACKLESS BENCH

Model Number: 6 ft: VSB-6, 5 ft: VSB-5



DESIGNER NOTES

We collaborated with landscape architect (Dylan Chernoff @ DKL Durante Kreuk), on this new design that we call The Vincent. He liked the angles of our Rutherford picnic table and the finished clean look of the ends our Bayside Park Bench yet felt that neither design would be strong enough for the high use and high impact application it was intended for. We considered various options. In areas where the products were going to be installed, there was high likelihood that they would be "grinded" by the local skateboard community. It is for this reason the built-in skate blocks play a large part in this design. They help to protect the product while not compromising comfort. Product branding was also important. A metal transition piece was attached between the leg supports that could be labeled or routered for this purpose. In our landscape architect's case, it was the name and logo of the university which added the perfect finishing touch. The "Vincent" design exemplifies our ability to partner with our clients, and that by joining forces as a team, accomplish more than on our own.

AVAILABLE RECYCLED PLASTIC LUMBER COLOURS





PRODUCT SPECIFICATIONS

100% Recycled Plastic Slats

This product will not rot, splinter, or warp reducing maintenance costs over the life of the

Colours Available: Black, Grey, Redwood, Sand, Walnut

10 YEAR LIMITED WARRANTY

Durable Powder Coated Aluminum Frame

Standard Colours: Brown Slate, Victor Ridge II, Nordic Lichen, Timeless Rust, Grey Gold, Textured Silver, Precious Sand, Groovy Red, Black Textured, Earth Clay, Noble Bronze, Modern Khaki, Flame Red, Pastel Orange, Signal Violet, Traffic Yellow, Ultramarine Blue, Water Blue, Yellow Green

Long Lasting Stainless Steel Hardware

Surface Mountable

CUSTOMIZED SOLUTIONS

Custom Powder Coating (Setup Charges May Apply)
Gifting Program (Custom Inset Bronze Plaques)
Custom Lengths up to 8ft
Optional Arm Rests and Center Arm
Custom C&C Branding on the Leg Ends
Direct Burial Legs
INST-1 Stainless steel bolt down kit

PRODUCT DIMENSIONS

Seat Height Depth Length Weight 18 inches / 457 mm 17 5/8 inches / 445 mm 72 inches / 1829 mm 86 lbs / 39kg

RECYCLED CONTENT

61% RECYCLED CONTENT BY WEIGHT 100% RECYCLABLE





Wishbone Ltd. provides an extended 10 year limited warranty from the date of invoice.



WEST COAST PARK BENCH

Model Number: WCB-6 (6ft)





DESIGNER NOTES

Over the years we have been encouraged by our customers to stretch our imagination when it comes to product design. Many were wanting something that had a modern contemporary feel while maintaining the benefits of low maintenance and sustainable materials. In true Wishbone fashion we took on the challenge! We contracted a European industrial-designer to help us through the process. With his help we were able to incorporate European design sensibilities into a West Coast/ North American concept. Our biggest challenge was not the design, but our ability to make it a reality through our current manufacturing capabilities. This bench stretched us in ways we never thought possible! Critical to the success of this project was innovative thinking, investment in tooling, collaboration, and sheer persever-

Integral in the design are subtle features that really make this bench unique. A generous seating surface provides comfort for all user groups while the low-profile ergonomically designed backrest is both attractive and tough to tag with graffiti. Sleek armrests, a centre armrest option, and hidden fasteners give the bench a sophisticated and clean appearance from every angle. The most unique characteristic of the bench is the ability to powder coat the armrests, pedestal bases and seat section in different powder coat colours!

AVAILABLE RECYCLED PLASTIC LUMBER COLOURS





PRODUCT SPECIFICATIONS

100% Recycled Plastic Slats

This product will not rot, splinter, or warp reducing maintenance costs over the life of the

Colours Available: Black, Grey, Redwood, Sand, Walnut

10 YEAR LIMITED WARRANTY

Durable Powder Coated Aluminum Frame

Standard Colours: Brown Slate, Victor Ridge II, Nordic Lichen, Timeless Rust, Grey Gold, Textured Silver, Precious Sand, Groovy Red, Black Textured, Earth Clay, Noble Bronze, Modern Khaki, Flame Red, Pastel Orange, Signal Violet, Traffic Yellow, Ultramarine Blue, Water Blue, Yellow Green

Long Lasting Stainless Steel Hardware

Surface Mountable

Removable Armrests

CUSTOMIZED SOLUTIONS

Custom Powder Coating

Multiple Colour Applications for Seat and Back Section,

Armrest and Seat Supports

(Setup Charges May Apply)

Custom lengths up to 8 ft

Centre Arm WCB-6C

INST-1.5 Stainless Steel Bolt-Down Kit

PRODUCT DIMENSIONS

Height Depth Length Seat Height Seat Depth Weight | 127 lbs / 57 kg

33 inches / 838 mm 23 inches / 584 mm 71 inches / 1803 mm 17.5 inches / 445 mm 18.5 inches / 476 mm

RECYCLED CONTENT

28V% RECYCLED CONTENT BY WEIGHT **100% RECYCLABLE**





Wishbone Ltd. provides an extended 10 year limited warranty from the date



WEST COAST BACKLESS PARK BENCH

Model Number: WCSB-65



PRODUCT SPECIFICATIONS

100% Recycled Plastic Slats

This product will not rot, splinter, or warp reducing maintenance costs over the life of the

Colours Available: Black, Grey, Redwood, Sand, Walnut

10 YEAR LIMITED WARRANTY

Durable Powder Coated Aluminum Frame

Standard Colours: Brown Slate, Victor Ridge II, Nordic Lichen, Timeless Rust, Grey Gold, Textured Silver, Precious Sand, Groovy Red, Black Textured, Earth Clay, Noble Bronze, Modern Khaki, Flame Red, Pastel Orange, Signal Violet, Traffic Yellow, Ultramarine Blue, Water Blue, Yellow Green

Long Lasting Stainless Steel Hardware

Surface Mountable

Removable Armrests



DESIGNER NOTES

Over the years we have been encouraged by our customers to stretch our imagination when it comes to product design. Many were wanting something that had a modern contemporary feel while maintaining the benefits of low maintenance and sustainable materials. In true Wishbone fashion we took on the challenge! We contracted a European industrial-designer to help us through the process. With his help we were able to incorporate European design sensibilities into a West Coast/ North American concept. Our biggest challenge was not the design, but our ability to make it a reality through our current manufacturing capabilities. This bench stretched us in ways we never thought possible! Critical to the success of this project was innovative thinking, investment in tooling, collaboration, and sheer persever-

Integral in the design are subtle features that really make this bench unique. A generous seating surface provides comfort for all user groups while the low-profile ergonomically designed backrest is both attractive and tough to tag with graffiti. Sleek armrests, a centre armrest option, and hidden fasteners give the bench a sophisticated and clean appearance from every angle. The most unique characteristic of the bench is the ability to powder coat the armrests, pedestal bases and seat section in different powder coat colours!

CUSTOMIZED SOLUTIONS

Custom Powder Coating Multiple Colour Applications for Seat and Back Section, **Armrest and Seat Supports**

(Setup Charges May Apply) Custom lengths up to 8 ft

Centre Arm WCB-6C

INST-1.5 Stainless Steel Bolt-Down Kit

PRODUCT DIMENSIONS

Height Armrest

Depth Length Seat Height

Seat Depth

24 inches / 610 mm 23 inches / 584 mm 65 inches / 1651 mm

17.5 inches / 445 mm 18.5 inches / 476 mm

Weight | 93 lbs / 42 kg

AVAILABLE RECYCLED PLASTIC LUMBER COLOURS













RECYCLED CONTENT

28V% RECYCLED CONTENT BY WEIGHT **100% RECYCLABLE**





Wishbone Ltd. provides an extended 10 year limited warranty from the date



PARKER LEANING BENCH

Model Number: PL-5







The Parker Leaning Bench design is a result of requests from customers looking for a leaning type bench. Our design criteria were to achieve these goals: maximize the materials we currently have in stock (to keep our costs in line), complement our very popular Parker family series, and make it comfortable and stylish. We think we nailed it! The value of leaning benches is that they provide a perfect solution for those who don't want or need to sit down but need a place to temporarily rest. They also provide an alternative to standing in locations where benches are not feasible.

AVAILABLE RECYCLED PLASTIC LUMBER COLOURS







Wishbone Ltd. provides an extended 10 year limited warranty from the date of invoice.



Visit us online at www.Wishboneltd.com

Wishbane site furnishings

PRODUCT SPECIFICATIONS

100% Recycled Plastic Slats

This product will not rot, splinter, or warp reducing maintenance costs over the life of the product.

Colours Available: Black, Grey, Redwood, Sand, Walnut

10 YEAR LIMITED WARRANTY

Durable Powder Coated Aluminum Frame

Standard Colours: Brown Slate, Victor Ridge II, Nordic Lichen, Timeless Rust, Grey Gold, Textured Silver, Precious Sand, Groovy Red, Black Textured, Earth Clay, Noble Bronze, Modern Khaki, Flame Red, Pastel Orange, Signal Violet, Traffic Yellow, Ultramarine Blue, Water Blue, Yellow Green

Long Lasting Stainless Steel Hardware

CUSTOMIZED SOLUTIONS

Custom Powder Coating (Setup Charges May Apply) Gifting Program (Custom Inset Bronze Plaques) 2 ft up to 10 ft Lengths INST-1.5 Stainless Steel Bolt-Down Kit

PRODUCT DIMENSIONS

Height Depth Length Weight 36 inches / 914 mm 10 inches / 254 mm 5 feet / 152.4 cm 50 lbs / 23 kg

RECYCLED CONTENT

57% RECYCLED CONTENT BY WEIGHT 100% RECYCLABLE

PARKER ALL ALUMINUM LEANING BENCH

Model Number: PLAL-2 (2ft) PLAL-5 (5ft) PLAL-6 (6ft)



DESIGNER NOTES

The Parker All-Aluminum Leaning Bench design is a result of requests from customers and I think we nailed it! Our design criteria were to achieve these goals: maximize the materials we currently have in stock (to keep our costs in line), complement our very popular Parker family series, and make it comfortable and stylish. The value of leaning benches is that they provide a perfect solution for those who don't want or need to sit but need a place to temporarily rest. Perfect for areas where there are plenty of commuters, this bench provides an alternative to standing in locations where benches are not feasible.



PRODUCT SPECIFICATIONS

10 YEAR LIMITED WARRANTY Durable Powder Coated Aluminum Frame 20 Standard Powder Coat Colours Long Lasting Stainless Steel Hardware

CUSTOMIZED SOLUTIONS

Custom Powder Coating (Setup Charges May Apply) Gifting Program (Custom Inset Bronze Plaques) 2 ft up to 10 ft Lengths INST-1.5 Stainless Steel Bolt-Down Kit

PRODUCT DIMENSIONS

Height Depth Length Weight 36 inches / 914 mm 10 inches / 254 mm 5 feet / 152.4 cm 19 lbs / 8.6 kg

RECYCLED CONTENT

0% RECYCLED CONTENT BY WEIGHT 100% RECYCLABLE





Wishbone Ltd. provides an extended 10 year limited warranty from the date of invoice



RUTHERFORD LEANING BENCH

Model Number: RL-5





PRODUCT SPECIFICATIONS

100% Recycled Plastic Slats

This product will not rot, splinter, or warp reducing maintenance costs over the life of the

Colours Available: Black, Grey, Redwood, Sand, Walnut

10 YEAR LIMITED WARRANTY

Durable Powder Coated Aluminum Frame

Standard Colours: Brown Slate, Victor Ridge II, Nordic Lichen, Timeless Rust, Grey Gold, Textured Silver, Precious Sand, Groovy Red, Black Textured, Earth Clay, Noble Bronze, Modern Khaki, Flame Red, Pastel Orange, Signal Violet, Traffic Yellow, Ultramarine Blue, Water Blue, Yellow Green

Long Lasting Stainless Steel Hardware

CUSTOMIZED SOLUTIONS

Custom Powder Coating
(Setup Charges May Apply)
Gifting Program
(Custom Inset Bronze Plaques)
Custom Lengths from 2 ft up to 10 ft
INST-1.5 Stainless Steel Bolt-Down Kit

DESIGNER NOTES

The Rutherford Leaning Bench was made to round out our Rutherford family series and provide another option in the leaning bench category. The design criteria were to achieve these goals: maximize the materials we currently have in stock (to keep our costs in line), complement our very popular Rutherford family series, and lastly make it comfortable and stylish. We think we nailed it! The value of leaning benches is that they provide a perfect solution for those who don't want or need to sit down but need a place to temporarily rest. They also provide an alternative to standing in locations where benches are not feasible.

AVAILABLE RECYCLED PLASTIC LUMBER COLOURS



PRODUCT DIMENSIONS

Height Depth Length Weight 36 inches / 914 mm 9 inches / 229 mm 5 feet / 152.4 cm 32 lbs / 14.5 kg

RECYCLED CONTENT

57% RECYCLED CONTENT BY WEIGHT 100% RECYCLABLE





Wishbone Ltd. provides an extended 10 year limited warranty from the date of invoice



URBAN FORM WALL MOUNT BENCH

Model Number: UFWM-17 (17" Seat Depth)

UFWM-24 (24" Seat Depth)





Taking its design cues from the Urban Form line, this cantilevered wall-mounted bench system is as straightforward as it is attractive. Crisp, modern lines and subtle motifs on the supports complete the look. This bench is great in applications where space is at a premium and where ease of cleaning around the base of a traditional bench could be cumbersome. The overall impression is that the bench is 'floating' along the wall and the capped lumber ends add to the aesthetic appeal.

Determining what is required for every application is simple. Each bench requires 2 ends (UFWM-17E). The number of supports (UFWM-17S) required is determined by measuring the total length and dividing it up to a maximum span distances of 20". For example, a 72" bench would have 3 supports 18" apart from each other and a 60" bench would have 2 supports 20" apart from each other. The lumber comes in 3 lengths 6ft, 10ft and 12ft. The seats are 3 boards deep giving a comfortable 17" seating surface.

AVAILABLE RECYCLED PLASTIC LUMBER COLOURS














Redwood Sand Walnut



PRODUCT SPECIFICATIONS

100% Recycled Plastic Slats Planks Actual Size 1 7/16 x 5 3/8 Standard Lengths are 6,10 and 12Ft

This product will not rot, splinter, or warp reducing maintenance costs over the life of the product.

Colours Available: Black, Grey, Redwood, Sand, Walnut

10 YEAR LIMITED WARRANTY

Durable Powder Coated Aluminum Supports
Spacing Between the Supports NOT TO EXCEED 20"

Standard Colours: Brown Slate, Victor Ridge II, Nordic Lichen, Timeless Rust, Grey Gold, Textured Silver, Precious Sand, Groovy Red, Black Textured, Earth Clay, Noble Bronze, Modern Khaki, Flame Red, Pastel Orange, Signal Violet, Traffic Yellow, Ultramarine Blue, Water Blue, Yellow Green

Long Lasting Stainless Steel Hardware

CUSTOMIZED SOLUTIONS

Custom Powder Coating (Setup Charges May Apply)
2 x 4 Recycled Plastic Planks. (Must specify)
Bolt on Arm Rests (UFWM-ARM)
Customizable to any Length
INST-1 Stainless steel bolt down kit

PRODUCT DIMENSIONS

Seat End UFWM-17E

Depth: 17" inches/432 mm Height: 12.5 inches/318 mm

Weight: 2 lbs/.9 kg

Seat Support UFWM-17S Depth: 17" inches/432 mm Height: 12.5 inches/318 mm

Weight: 2 lbs/.9 kg Re-plast Lumber

Thickness: 1 7/16 inches/38 mm Depth: 5 3/8 inches/138 mm Weight: 3.2 lbs/ft 4.6 kg/meter

RECYCLED CONTENT

86% RECYCLED CONTENT BY WEIGHT 100% RECYCLABLE





Wishbone Ltd. provides an extended 10 year limited warranty from the date of invoice



SKYLINE WALL MOUNT BENCH

Model Number : 11"H | SLWB-11S Seat Support | SLWB-11E Seat End | 2 x 6 Re-plast Planks



Three standard heights.

6" Seat End SLWB-6E Seat Support SLWB-6S

8" Seat End SLWB-8E Seat Support SLWB-8S

11" Seat End SLWB-11E Seat Support SLWB-11S

DESIGNER NOTES

The Skyline series emphasizes the simplicity of many modern architectural styles, and the top wall-mounted bench is no different. Elegant in its design and simple in its style, this bench system is customizable to any top wall-mounted applications. Most commonly installed on top of a concrete wall feature or plinth, this type of bench can be incorporated alongside buildings and architectural features. Each bench requires two ends (BVWB-11E). The number of supports (BVWB-11S) required is determined by the total length and dividing it up to a maximum span distances of 20". For example, a 72" bench would have 3 supports 18" apart from each other and a 60" bench would have 2 supports 20" apart from each other. The lumber comes in 3 lengths: 6ft, 10ft and 12ft. Seats are three boards deep, giving a comfortable 17" seating surface.

AVAILABLE RECYCLED PLASTIC LUMBER COLOURS





PRODUCT SPECIFICATIONS

100% Recycled Plastic Slats Planks Actual Size 1 7/16 x 5 3/8 Standard Lengths are 6,10 and 12Ft

This product will not rot, splinter, or warp reducing maintenance costs over the life of the product.

Colours Available: Black, Grey, Redwood, Sand, Walnut

10 YEAR LIMITED WARRANTY

Durable Powder Coated Aluminum Supports
Spacing Between the Supports NOT TO EXCEED 20"

Standard Colours: Brown Slate, Victor Ridge II, Nordic Lichen, Timeless Rust, Grey Gold, Textured Silver, Precious Sand, Groovy Red, Black Textured, Earth Clay, Noble Bronze, Modern Khaki, Flame Red, Pastel Orange, Signal Violet, Traffic Yellow, Ultramarine Blue, Water Blue, Yellow Green

Long Lasting Stainless Steel Hardware

CUSTOMIZED SOLUTIONS

Custom Powder Coating (Setup Charges May Apply)
2 x 4 Recycled Plastic Planks. (Must specify)
Bolt on Arm Rests (SLWM-ARM)
Customizable to any Length
INST-1 Stainless steel bolt down kit

PRODUCT DIMENSIONS

Seat End SLWB-11E
Seat Depth: 16.5 inches/419 mm
Base Depth: 9 inches/229 mm
Height Including Lumber: 11 inches/279 mm
Weight: 2 lbs/.9 kg

Seat Support SLWB-11S
Seat Depth: 16.5 inches/419 mm
Base Depth: 16.5 inches/419 mm
Height Including Lumber: 11 inches/279 mm
Weight: 2 lbs/.9 kg

RECYCLED CONTENT

86% RECYCLED CONTENT BY WEIGHT 100% RECYCLABLE





Wishbone Ltd. provides an extended 10 year limited warranty from the date of invoice



STANDARD WALL MOUNT BENCH

Model Number : SWB-14A Seat Support 2 x 4 Re-plast Planks



DESIGNER NOTES

This tried-and-true design has been requested time and time again for applications where customers are looking for a low maintenance and sterile option instead of wood and steel. Primarily used in washroom and change room environments, this simple design works great, whether the seating requirement is large or small. Determining what is required for every application is simple. The number of supports (SWB-14A) is determined by the total length of the seating surface minus 4" overhang on each end and then dividing up the difference to maximum span distances of 20". For example, a 72" bench would have 4 supports 16" apart from each other. A 60" bench would have 3 supports 17" apart from each other. A 48" bench would have 3 supports 20" apart from each other. The recycled plastic lumber comes in 3 lengths: 6ft, 10ft and 12ft. The seating surface utilizes 4-2 x 4 boards giving a comfortable 14" seating depth. Note that there is an optional bullnose board for the leading edge making the seating even more comfortable.

AVAILABLE RECYCLED PLASTIC LUMBER COLOURS





PRODUCT SPECIFICATIONS

100% Recycled Plastic Slats
Planks Actual Size 1 7/16 x 3 3/8
Standard Lengths are 6,10 and 12Ft
This product will not rot, splinter, or warp reducing maintenance costs over the life of the product.

Colours Available: Black, Grey, Redwood, Sand, Walnut

10 YEAR LIMITED WARRANTY

Durable Powder Coated Aluminum Supports
Spacing Between the Supports NOT TO EXCEED 20"

Standard Colours: Brown Slate, Victor Ridge II, Nordic Lichen, Timeless Rust, Grey Gold, Textured Silver, Precious Sand, Groovy Red, Black Textured, Earth Clay, Noble Bronze, Modern Khaki, Flame Red, Pastel Orange, Signal Violet, Traffic Yellow, Ultramarine Blue, Water Blue, Yellow Green

CUSTOMIZED SOLUTIONS

Custom Powder Coating (Setup Charges May Apply)
Factory Assembled with Lumber Already Installed
2 x 6 Recycled Plastic Planks. (Must specify)
Stainless Mounting Hardware for Wall Mount
and Lumber is Available but Sold Separately

PRODUCT DIMENSIONS

Seat Support SWB-14A
Depth: 13.5 inches / 343 mm
Height: 15 inches / 381 mm
Weight: 2.5 lbs/ 1 kg

Re-plast Lumber

Thickness: 17/16 inches / 38 mm Depth: 33/8 inches / 86 mm Weight: 2 lbs/ft 3.2 kg/meter

RECYCLED CONTENT

86% RECYCLED CONTENT BY WEIGHT 100% RECYCLABLE





Wishbone Ltd. provides an extended 10 year limited warranty from the date of invoice



BESELT WALL TOP BENCH

Model Number: BVWTB-6 (6ft)



PRODUCT SPECIFICATIONS

100% Recycled Plastic Slats

This product will not rot, splinter, or warp reducing maintenance costs over the life of the product.

Colours Available: Black, Grey, Redwood, Sand, Walnut

10 YEAR LIMITED WARRANTY

Durable Powder Coated Aluminum Frame

Standard Colours: Brown Slate, Victor Ridge II, Nordic Lichen, Timeless Rust, Grey Gold, Textured Silver, Precious Sand, Groovy Red, Black Textured, Earth Clay, Noble Bronze, Modern Khaki, Flame Red, Pastel Orange, Signal Violet, Traffic Yellow, Ultramarine Blue, Water Blue, Yellow Green

Long Lasting Stainless Steel Hardware



Custom powder coating (Setup Charges May Apply)
Gifting program (Custom Inset Bronze Plaques)
Without armrests (BVWTNA-6)

Center armrest (BVWT-6C)

Custom lengths up to 8 ft

Skate blocks

INST-1 Stainless steel bolt down kit





DESIGNER NOTES

Design and function come together to create a new design in the Bayview Bench series. Landscape architects have been looking for ways to soften the look of concrete walls and the wall top seat in the Bayview-style brings perfect harmony between the natural environment and urban modernity. Aluminum armrests brings beauty to the bench yet serve two purposes. They make it easier for one to sit and rise, while making it less attractive to skateboarders to 'grind'. The backrest creates a touch of traditional and brings a more comfortable resting experience. The innovative bolt-down design ensures that the bench is strongly secured to the concrete while making it easy to remove for maintenance. This design makes a perfect addition to an urban space.

AVAILABLE RECYCLED PLASTIC LUMBER COLOURS



PRODUCT DIMENSIONS

Height Depth Seat Depth Length Weight 17 5/16 inches / 438 mm 24 inches / 610 mm 18.5 inches / 470 mm 6 feet / 183 cm 144 lbs / 65 kg

RECYCLED CONTENT

42% RECYCLED CONTENT BY WEIGHT 100% RECYCLABLE





Wishbone Ltd. provides an extended 10 year limited warranty from the date of invoice



BAYVIEW BACKLESS WALL TOP BENCH

Model Number: BVSWTB-6 (6ft)





PRODUCT SPECIFICATIONS

100% Recycled Plastic Slats

This product will not rot, splinter, or warp reducing maintenance costs over the life of the product.

Colours Available: Black, Grey, Redwood, Sand, Walnut

10 YEAR LIMITED WARRANTY

Durable Powder Coated Aluminum Frame

Standard Colours: Brown Slate, Victor Ridge II, Nordic Lichen, Timeless Rust, Grey Gold, Textured Silver, Precious Sand, Groovy Red, Black Textured, Earth Clay, Noble Bronze, Modern Khaki, Flame Red, Pastel Orange, Signal Violet, Traffic Yellow, Ultramarine Blue, Water Blue, Yellow Green

Long Lasting Stainless Steel Hardware

CUSTOMIZED SOLUTIONS

Custom powder coating (Setup Charges May Apply) With armrests (BVSWTB-6A)

With center armrest (BVSWTB-6C) Custom lengths up to 10 ft

Skate blocks

INST-1 Stainless steel bolt down kit

DESIGNER NOTES

The Bayview Backless Wall Top Bench is a perfect addition to an urban space where concrete plays a large part in the landscape design. Its low-profile wall top seating on concrete is the modern approach to the traditional bench in these environments. This attractive minimalistic design carries a warm and contemporary look in places where concrete walls border a garden or park. The innovative bolt-down design ensures that the bench is well-secured to the concrete while at the same time allowing for easy removal for maintenance.

AVAILABLE RECYCLED PLASTIC LUMBER COLOURS













PRODUCT DIMENSIONS

Height Depth Seat Depth Length Weight

3 13/16 inches / 97 mm 18.5 inches / 470 mm 18.5 inches / 470 mm 6 feet / 183 cm 100 lbs / 45 kg

RECYCLED CONTENT

42% RECYCLED CONTENT BY WEIGHT 100% RECYCLABLE





Wishbone Ltd. provides an extended 10 year limited warranty from the date



BESELT WALL TOP BENCH

Model Number: BWB-6024







PRODUCT SPECIFICATIONS

100% Recycled Plastic Slats

This product will not rot, splinter, or warp reducing maintenance costs over the life of the product.

Colours Available: Black, Grey, Redwood, Sand, Walnut

10 YEAR LIMITED WARRANTY

Durable Powder Coated Aluminum Frame

Standard Colours: Brown Slate, Victor Ridge II, Nordic Lichen, Timeless Rust, Grey Gold, Textured Silver, Precious Sand, Groovy Red, Black Textured, Earth Clay, Noble Bronze, Modern Khaki, Flame Red, Pastel Orange, Signal Violet, Traffic Yellow, Ultramarine Blue, Water Blue, Yellow Green

Long Lasting Stainless Steel Hardware

CUSTOMIZED SOLUTIONS

Custom powder coating (Setup Charges May Apply)

With armrests BWB-6024A

With center armrest BWB-6024C

Custom lengths up to 10 ft

Skate blocks

PEG Epoxy Mounting System (Please Specify When

INST-1 Stainless steel bolt down kit

DESIGNER NOTES

Urban and modern, the Beselt Wall Top Bench adds a clean and contemporary look to most park settings. A unique two-piece design makes the bench a cinch to install. It can either be secured to concrete by using our regular fastening system or our innovative "PEG" system.

In both cases the base separates from the main section that holds the lumber. To install using the "PEG" system, separate the base from the main section, mark where the pegs line up on the concrete, drill down, fill with epoxy and then set the pegs into the epoxy. Level and let set. The main section slides over and is secured by the bolts on the ends and the fasteners that hold the boards are hidden. The seat sections can be easily removed for cleaning and removed and replaced if any boards are vandalized. The design is simple, sharp and chic.

AVAILABLE RECYCLED PLASTIC LUMBER COLOURS



Black



Grey











PRODUCT DIMENSIONS

Height Seat Depth Length Weight

4 inches / 102 mm 24 inches / 610 mm 60 inches / 152 cm 94 lbs / 43 kg

RECYCLED CONTENT

80% RECYCLED CONTENT BY WEIGHT **100% RECYCLABLE**





Wishbone Ltd. provides an extended 10 year limited warranty from the date of invoice.



BEAVER TAIL SEAT-FUNCTIONAL ART

Model Number: BTS-17





Durable Powder Coated Cast Aluminum Frame

Standard Colours: Brown Slate, Victor Ridge II, Nordic Lichen, Timeless Rust, Grey Gold, Textured Silver, Precious Sand, Groovy Red, Black Textured, Earth Clay, Noble Bronze, Modern Khaki, Flame Red, Pastel Orange, Signal Violet, Traffic Yellow, Ultramarine Blue, Water Blue, Yellow Green



CUSTOMIZED SOLUTIONS

Custom Powder Coating (Setup Charges May Apply)

DESIGNER NOTES

You ask, we listen, and we get to work to come up with something functional and fun. We asked those folks in the prairie provinces what they would want in a sculptured seat. The beaver tail was suggested. And dam, we did it! Like the master builders that beavers are, we busily went to work. Nanaimo artist, Jeff King sunk his teeth into the creative process, and we are pleased to introduce the Beaver Tail. Made with 100 percent recycled sturdy cast aluminum, it is good for the environment and when placed near a river or stream, it will bring hours of seated enjoyment. Who knows! You may just see an eager beaver do a double take as it swims by.

PRODUCT DIMENSIONS

Width Across Tail Height of Tail Depth of Seat Total Depth Weight 11 inches / 280 mm 17 3/8 inches / 439 mm 16.5 inches / 419 mm 30.5 inches / 775 mm 52 lbs / 23.5 kg

RECYCLED CONTENT

100% RECYCLED CONTENT BY WEIGHT 100% RECYCLABLE





Wishbone Ltd. provides an extended 10 year limited warranty from the date of invoice



DOLPHIN TAIL SEAT-FUNCTIONAL ART

Model Number: DTS-25



PRODUCT SPECIFICATIONS

Durable Powder Coated Cast Aluminum Frame

Standard Colours: Brown Slate, Victor Ridge II, Nordic Lichen, Timeless Rust, Grey Gold, Textured Silver, Precious Sand, Groovy Red, Black Textured, Earth Clay, Noble Bronze, Modern Khaki, Flame Red, Pastel Orange, Signal Violet, Traffic Yellow, Ultramarine Blue, Water Blue, Yellow Green



CUSTOMIZED SOLUTIONS

Custom Powder Coating (Setup Charges May Apply) Custom Hand Painted to Match a Specific Species of Fish

DESIGNER NOTES

Dolphins are playful, graceful and curious. The new Dolphin Tail brings all those things to life in a beautiful artistic sculpture, designed by Nanaimo artist Jeff King. Functional and fantastic, the 100 percent recycled sturdy cast aluminum Dolphin Tail is a wonderful addition to any oceanside and waterscape setting. It's not a fluke that the tail sits comfortably. Dive into your imagination with this curious design. Sit and see the sea in a whole new way!

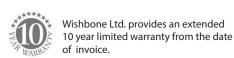
PRODUCT DIMENSIONS

Width Tail Height Tips Width Base Length Base Weight 25.5 inches / 648 mm 21 inches / 533 mm 28 inches / 711 mm 25 inches / 635 mm 55 lbs / 25 kg

RECYCLED CONTENT

100% RECYCLED CONTENT BY WEIGHT 100% RECYCLABLE







FISH TAIL SEAT-FUNCTIONAL ART

Model Number: FTS-24





Durable Powder Coated Cast Aluminum Frame

Standard Colours: Brown Slate, Victor Ridge II, Nordic Lichen, Timeless Rust, Grey Gold, Textured Silver, Precious Sand, Groovy Red, Black Textured, Earth Clay, Noble Bronze, Modern Khaki, Flame Red, Pastel Orange, Signal Violet, Traffic Yellow, Ultramarine Blue, Water Blue, Yellow Green



CUSTOMIZED SOLUTIONS

Custom Powder Coating (Setup Charges May Apply) Custom Hand Painted to Match a Specific Species of Fish

DESIGNER NOTES

After listening to our clients looking for another artistic seating experience, we asked the talented Nanaimo artist Jeff King to create a new sculptural masterpiece with the new fin-tastic Fish Tail Seat. This seat, made from 100 percent recycled sturdy cast aluminum, is a less costly alternative to the whale tail and will be a wonderful addition to a variety of sites and locations. The contoured fish tail seat is a comfortable height for all age groups and will provide hours of conversation and curiosity.

The "whimsical" tail will make a splash at waterparks, fishing holes, indoor and outdoor pools. It will also make a positive impact on our environment as three recycled aluminum vehicle rims went into the aluminum casting. Carp-e-diem!

PRODUCT DIMENSIONS

Width Tail Height Tips Width Base Length Base Weight 24 inches/610 mm 18 3/8 inches/464 mm 28 5/16 inches/724 mm 25 inches/635 mm 55 lbs/25 kg

RECYCLED CONTENT

100% RECYCLED CONTENT BY WEIGHT 100% RECYCLABLE





Wishbone Ltd. provides an extended 10 year limited warranty from the date of invoice.



WHALE TAIL PARK BENCH FUNCTIONAL ART DESIGNED BY JEFF KING

Model Number: WT-76A



DESIGNER NOTES

This functional art design was created by artist Jeff King. The concept is to use artwork in a functional application and the Whale Tail bench is the first in a series of benches that explores the idea. Perfect as an addition to coastal areas, seaside lookouts, watermarks, or any other waterside setting. An amazing statement, conversation piece, and photo opportunity . Enhance your project with this unique piece and stand back to see the comments and conversations it evokes. The tail spans 6 feet across and can comfortably seat 2-4 adults. These take some time to make so keep in mind longer than normal lead times.



PRODUCT SPECIFICATIONS

Durable Powder Coated Cast Aluminum Frame

Standard Colours: Brown Slate, Victor Ridge II, Nordic Lichen, Timeless Rust, Grey Gold, Textured Silver, Precious Sand, Groovy Red, Black Textured, Earth Clay, Noble Bronze, Modern Khaki, Flame Red, Pastel Orange, Signal Violet, Traffic Yellow, Ultramarine Blue, Water Blue, Yellow Green

CUSTOMIZED SOLUTIONS

Custom Powder Coating

(Setup Charges May Apply)

Spray Nozzles For Water Park Applications

Optional LED Lighting In The Tail

Concrete Version with C.S.A approved 10mil and 15 mil welded rebar skeleton.

INST- 3.75 Stainless Steel Concrete Wedge Anchor Bolt Down Kit

PRODUCT DIMENSIONS

Width Tail Width Base Height Tips Height Center Depth Base Total Depth Weight

71.5 inches / 1816 mm 21 inches / 533 mm 30 1/2 inches / 775 mm 26 inches / 660 mm 33 inches / 838 mm 62 inches / 1575 mm 160 lbs / 73 kg

RECYCLED CONTENT

100% RECYCLED CONTENT BY WEIGHT 100% RECYCLABLE





Wishbone Ltd. provides an extended 10 year limited warranty from the date of invoice



Model Number: BVGT-24



PRODUCT SPECIFICATIONS

100% Recycled Plastic Slats

This product will not rot, splinter, or warp reducing maintenance costs over the life of the

Colours Available: Black, Grey, Redwood, Sand, Walnut

10 YEAR LIMITED WARRANTY

Durable Powder Coated Aluminum Frame

Standard Colours: Brown Slate, Victor Ridge II, Nordic Lichen, Timeless Rust, Grey Gold, Textured Silver, Precious Sand, Groovy Red, Black Textured, Earth Clay, Noble Bronze, Modern Khaki, Flame Red, Pastel Orange, Signal Violet, Traffic Yellow, Ultramarine Blue, Water Blue, Yellow Green

Surface Mount



DESIGNER NOTES

The fun cousin has joined the Bayview family of products. This 2-seater table is the perfect addition to an apartment, townhouse or condominium complex's courtyard or outdoor social area. Simply splendid for a visit over a cup of coffee, this table can also be created with an aluminum powder-coated chess/checker board (game pieces not included) for those desiring some friendly competition. Robust and sturdy, easily accessible and complimentary to a variety of spaces, spending time together just got better.

CUSTOMIZED SOLUTIONS

Custom Powder Coating (Setup Charges May Apply) Hole in Table Top for Umbrella Powder Coated Aluminum Chess Board INST-1 Stainless steel bolt down kit

PRODUCT DIMENSIONS

RECYCLED CONTENT

100% RECYCLABLE

Table Height 30 inches / 762 mm Table Top Width 24 inches / 610 mm Table Top Depth 24 inches / 610 mm Seat Height 17.25 inches / 438 mm 13 inches / 330 mm Seat Depth Total Length 59 inches / 1500 mm Total Width 30 inches / 762 mm 118 lbs / 53.5 kg Weight

AVAILABLE RECYCLED PLASTIC LUMBER COLOURS







Wishbone Ltd. provides an extended 10 year limited warranty from the date



42% RECYCLED CONTENT BY WEIGHT

BAYVIEW COFFEE TABLE

Model Number: BVCT-34







PRODUCT SPECIFICATIONS

100% Recycled Plastic Slats

This product will not rot, splinter, or warp reducing maintenance costs over the life of the product.

Colours Available: Black, Grey, Redwood, Sand, Walnut

10 YEAR LIMITED WARRANTY

Durable Powder Coated Aluminum Frame

Standard Colours: Brown Slate, Victor Ridge II, Nordic Lichen, Timeless Rust, Grey Gold, Textured Silver, Precious Sand, Groovy Red, Black Textured, Earth Clay, Noble Bronze, Modern Khaki, Flame Red, Pastel Orange, Signal Violet, Traffic Yellow, Ultramarine Blue, Water Blue, Yellow Green

Long Lasting Stainless Steel Hardware

CUSTOMIZED SOLUTIONS

Custom Powder Coating (Setup Charges May Apply) **LED Lighting** Stainless steel bolt down kit

PRODUCT DIMENSIONS

Table Height

Weight

Width / Depth

DESIGNER NOTES

The Bayview Coffee Table concept came about from a customer who envisioned an intimate "living room" experience in an outdoor application. Created to match the popular Bayview Series of site furnishings, the Bayview Coffee Table incorporates a reverse angle leg motif and is beautifully finished with a recycled plastic lumber table surface. Installed alongside a pair of benches or chairs, this piece invokes conversation and creates a familiar indoor setting in an outdoor environment. This coffee table is easy to install and even easier to maintain.

AVAILABLE RECYCLED PLASTIC LUMBER COLOURS



Black











RECYCLED CONTENT

77% RECYCLED CONTENT BY WEIGHT **100% RECYCLABLE**





Wishbone Ltd. provides an extended 10 year limited warranty from the date



Visit us online at www.Wishboneltd.com

19.5 inches / 495mm

34 inches / 864mm

145 lbs / 66 kg

BAYVIEW HEXAGONAL PICNIC TABLE

Model Number: BVHPT-84 (Reg) BVHPTWC-84 (Wheelchair Accessible)







PRODUCT SPECIFICATIONS

100% Recycled Plastic Slats

This product will not rot, splinter, or warp reducing maintenance costs over the life of the

Colours Available: Black, Grey, Redwood, Sand, Walnut

10 YEAR LIMITED WARRANTY

Durable Powder Coated Aluminum Frame

Standard Colours: Brown Slate, Victor Ridge II, Nordic Lichen, Timeless Rust, Grey Gold, Textured Silver, Precious Sand, Groovy Red, Black Textured, Earth Clay, Noble Bronze, Modern Khaki, Flame Red, Pastel Orange, Signal Violet, Traffic Yellow, Ultramarine Blue, Water Blue, Yellow Green

Surface Mount

CUSTOMIZED SOLUTIONS

Custom Powder Coating (Setup Charges May Apply) Wheel Chair Accessible Version (BVHPTWC-84) INST-1 Stainless steel bolt down kit

DESIGNER NOTES

The honeybee's ingenious honeycomb shape has been used for thousands of years. The Bayview hexagonal picnic table takes its design cues from this ensuring it never goes out of style! While the table shape is ancient and organic, it still brings with it a fresh and modern style that will withstand the rigors of heavy-use and whatever the environment throws at it. By using low-maintenance recycled plastic and aluminum materials, this design as well resists wear and corrosion ensuring years of trouble-free use. The large seating capacity seats six people comfortably, making it a perfect place to picnic with pals. Slip into your seat; there is plenty of space to allow for easy access to the table. The umbrella hole with a locking mechanism, makes sure that your umbrella doesn't blow away in a wind gust. From the gueen bee to the worker bee and to the baby bee, this design gets everyone together!

AVAILABLE RECYCLED PLASTIC LUMBER COLOURS











PRODUCT DIMENSIONS

Total Height: 30.5 inches / 78 cm Seat Height: 17.5 inches / 45 cm Seat Depth: 11.5 inches / 30 cm Length: 75 inches / 190 cm Weight: 385 lbs / 175 kg

RECYCLED CONTENT

64% RECYCLED CONTENT BY WEIGHT 100% RECYCLABLE





Wishbone Ltd. provides an extended 10 year limited warranty from the date



Model Number: BVCT-68





100% Recycled Plastic Slats

This product will not rot, splinter, or warp reducing maintenance costs over the life of the

Colours Available: Black, Grey, Redwood, Sand, Walnut

10 YEAR LIMITED WARRANTY

Durable Powder Coated Aluminum Frame

Standard Colours: Brown Slate, Victor Ridge II, Nordic Lichen, Timeless Rust, Grey Gold, Textured Silver, Precious Sand, Groovy Red, Black Textured, Earth Clay, Noble Bronze, Modern Khaki, Flame Red, Pastel Orange, Signal Violet, Traffic Yellow, Ultramarine Blue, Water Blue, Yellow Green

Long Lasting Stainless Steel Hardware





CUSTOMIZED SOLUTIONS

Custom Powder Coating (Setup Charges May Apply) Skate blocks INST-1 Stainless steel bolt down kit

DESIGNER NOTES

The Bayview Coffee Table concept came about from a customer who envisioned an intimate "living room" experience in an outdoor application. Created to match the popular Bayview Series of site furnishings, the Bayview Rectangular Coffee Table incorporates a reverse angle leg motif and is beautifully finished with a recycled plastic lumber table surface. Installed alongside a pair of benches or chairs, this piece invokes conversation and creates a familiar indoor setting in an outdoor environment. Ideal for a larger gathering or where you want just a little more table space, this coffee table is the perfect addition. Easy to install and even easier to maintain, the installation and maintenance crews will thank you for it!

PRODUCT DIMENSIONS

Height Depth Width Weight

19.5 inches / 495 mm 34 inches / 864 mm 68 inches / 1727 mm 179 lbs / 84 kg

AVAILABLE RECYCLED PLASTIC LUMBER COLOURS



RECYCLED CONTENT

52% RECYCLED CONTENT BY WEIGHT 100% RECYCLABLE





Wishbone Ltd. provides an extended 10 year limited warranty from the date



BAYVIEW PICNIC TABLE

Model Number: BVPT-6 (Reg) BVPTWC-6, BVPTWC-8 (Wheelchair Accessible)





DESIGNER NOTES

Aesthetically pleasing and extremely functional, the Bayview Picnic Table was designed to match our popular Bayview Park Bench. The goal with this model was to address the shortcomings of traditional picnic tables such as accessibility, comfort, and seat depth. To increase accessibility, the feet and structural elements are angled away from the user meaning less bumped knees and awkward entries. Bull-nosed boards on the tabletop and seat soften the edges and allow a person to comfortably lean against the table edge as a backrest. The Bayview Picnic Table also has a significantly wider seat depth to accommodate a variety of patrons. It can be Wheelchair accessible with either a table top extension, or by custom building it as a one-sided picnic table with no bench on one side. This design has all the low-maintenance features inherent to our products: powder coated aluminum frame, 100% recycled plastic slats, and stainless-steel fasteners.

AVAILABLE RECYCLED PLASTIC LUMBER COLOURS











Redwood Sand





PRODUCT SPECIFICATIONS

100% Recycled Plastic Slats

This product will not rot, splinter, or warp reducing maintenance costs over the life of the

Colours Available: Black, Grey, Redwood, Sand, Walnut

10 YEAR LIMITED WARRANTY

Durable Powder Coated Aluminum Frame

Standard Colours: Brown Slate, Victor Ridge II, Nordic Lichen, Timeless Rust, Grey Gold, Textured Silver, Precious Sand, Groovy Red, Black Textured, Earth Clay, Noble Bronze, Modern Khaki, Flame Red, Pastel Orange, Signal Violet, Traffic Yellow, Ultramarine Blue, Water Blue, Yellow Green

Long Lasting Stainless Steel Hardware

CUSTOMIZED SOLUTIONS

Custom Powder Coating (Setup Charges May Apply) Wheelchair Accessible one side (BVPTWC-8) Hole in Table Top for Umbrella Skate blocks INST-13 Stainless steel bolt down kit

PRODUCT DIMENSIONS

Table Height Seat Height Seat Depth Total Length Table Top Depth Total Depth Weight

32 inches / 813 mm 19 inches / 483 mm 14.5 inches / 368 mm 6 feet / 183 cm 29 inches / 737 mm 66 inches / 1676 mm 315 lbs / 143 kg

RECYCLED CONTENT

75% RECYCLED CONTENT BY WEIGHT **100% RECYCLABLE**





Wishbone Ltd. provides an extended 10 year limited warranty from the date



JEM SIDE TABLE

Model Number: JST-16





DESIGNER NOTES

The ideal place for that cup of coffee, a game of cribbage with a friend, or a sunny place for a plant, the JEM Side Table is the perfect complement to the JEM Lounge Chair. Create visual impact with a conversation nook that two can enjoy the view together. Its bolt-down ready to secure to the ground to ensure that it doesn't get taken by an envious thief. The JEM Side Table can be colour matched to the JEM Chair of choice or in a complimentary colour to add a little 'pop' to the set. Let the conversations begin!

AVAILABLE RECYCLED PLASTIC LUMBER COLOURS







Wishbone Ltd. provides an extended 10 year limited warranty from the date of invoice.



Visit us online at www.Wishboneltd.com

Wishbane site furnishings

PRODUCT SPECIFICATIONS

100% Recycled Plastic Slats

This product will not rot, splinter, or warp reducing maintenance costs over the life of the product.

Colours Available: Black, Grey, Redwood, Sand, Walnut

10 YEAR LIMITED WARRANTY

Durable Powder Coated Aluminum Frame

Standard Colours: Brown Slate, Victor Ridge II, Nordic Lichen, Timeless Rust, Grey Gold, Textured Silver, Precious Sand, Groovy Red, Black Textured, Earth Clay, Noble Bronze, Modern Khaki, Flame Red, Pastel Orange, Signal Violet, Traffic Yellow, Ultramarine Blue, Water Blue, Yellow Green

Long Lasting Stainless Steel Hardware

Bolt Down Ready Tabs

CUSTOMIZED SOLUTIONS

Custom Powder Coating (Setup Charges May Apply) INST-1 Stainless Steel Bolt-Down Kit

PRODUCT DIMENSIONS

Height 18 inches / 457 mm Depth 16 inches / 406 mm

Width 16 inches / 406 mm Weight 18 lbs / 8 kg

RECYCLED CONTENT

53% RECYCLED CONTENT BY WEIGHT 100% RECYCLABLE

LARSON 30" BENCH TABLE

Model Number: LT-30





PRODUCT SPECIFICATIONS

100% Recycled Plastic Slats

This product will not rot, splinter, or warp reducing maintenance costs over the life of the product.

Colours Available: Black, Grey, Redwood, Sand, Walnut

10 YEAR LIMITED WARRANTY

Durable Powder Coated Aluminum Frame

Standard Colours: Brown Slate, Victor Ridge II, Nordic Lichen, Timeless Rust, Grey Gold, Textured Silver, Precious Sand, Groovy Red, Black Textured, Earth Clay, Noble Bronze, Modern Khaki, Flame Red, Pastel Orange, Signal Violet, Traffic Yellow, Ultramarine Blue, Water Blue, Yellow Green

Designed to go with the Larson Series Benches LB-6. Long Lasting Stainless Steel Hardware

CUSTOMIZED SOLUTIONS

Custom Powder Coating (Setup Charges May Apply)

Stainless steel bolt down kit

DESIGNER NOTES

The Larson 30" Bench Table is a functional way to enhance outdoor seating spaces with a table surface. Taking the concept originally developed with the Parker Bench Table, this minimalist design provides the benefits of a picnic table without the size and footprint. Enjoy a lunch for two, work on a laptop, take in the view, and rest your coffee or drink. The highly visible surface also means you won't leave anything behind! The Larson Bench table is also wheelchair accessible from one side. Available in lengths from 30" – 72".

AVAILABLE RECYCLED PLASTIC LUMBER COLOURS



PRODUCT DIMENSIONS

Table Height Length Depth Weight 30 inches / 760mm 30 inches / 760mm 14 inches / 356mm 40 lbs / 18 kg

RECYCLED CONTENT

67% RECYCLED CONTENT BY WEIGHT 100% RECYCLABLE





Wishbone Ltd. provides an extended 10 year limited warranty from the date of invoice



LARSON PICNIC TABLE

Model Number: LPT-6





DESIGNER NOTES

Versatile and highly customizable depending on the application, this model was created to match the popular Larson Park Bench. Design improvements such as bull-nosed boards on edges, capping on all the ends for a finished look, and minimal board gapping to prevent debris build up are all present on the Larson Picnic Table. The leg supports are intentionally recessed to increase overall accessibility and ease of use. Because the seat sections are not attached to the table section, a wide variety of seating options are available (see Product Gallery photos). For example, a creative configuration makes use of two short benches with a space in between for 'inclusive' wheelchair accessibility. Available in lengths from 4 to 6 feet.

AVAILABLE RECYCLED PLASTIC LUMBER COLOURS









Black Grey

Redwood Sand

Walnut



PRODUCT SPECIFICATIONS

100% Recycled Plastic Slats

This product will not rot, splinter, or warp reducing maintenance costs over the life of the

Colours Available: Black, Grey, Redwood, Sand, Walnut

10 YEAR LIMITED WARRANTY

Durable Powder Coated Aluminum Frame

Standard Colours: Brown Slate, Victor Ridge II, Nordic Lichen, Timeless Rust, Grey Gold, Textured Silver, Precious Sand, Groovy Red, Black Textured, Earth Clay, Noble Bronze, Modern Khaki, Flame Red, Pastel Orange, Signal Violet, Traffic Yellow, Ultramarine Blue, Water Blue, Yellow Green

Long Lasting Stainless Steel Hardware

CUSTOMIZED SOLUTIONS

Custom Powder Coating

(Setup Charges May Apply)

Accessible On The End (LPTWC-866)

Accessible One Side (LPTWC-663)

Accessible One Side In The Middle Between 2 Benches

(LPTWC-6622)

Accessible One Side And On The End (LPTWC-664)

Umbrella with stand

Skate blocks

PRODUCT DIMENSIONS

Total Height: 30 inches / 77 cm Total Depth: 67.5 inches / 171 cm Seat Height: 17.5 inches / 45 cm Seat Depth: 14 inches / 36 CM Length: 72 inches / 183 cm Weight: 281 lbs / 127.5 kg

RECYCLED CONTENT

68% RECYCLED CONTENT BY WEIGHT 100% RECYCLABLE





Wishbone Ltd. provides an extended 10 year limited warranty from the date



Visit us online at

MOUNTAIN CLASSIC COFFEE TABLE

Model Number: MCCT-37







PRODUCT SPECIFICATIONS

100% Recycled Plastic Slats

This product will not rot, splinter, or warp reducing maintenance costs over the life of the product.

Colours Available: Black, Grey, Redwood, Sand, Walnut

10 YEAR LIMITED WARRANTY

Durable Powder Coated Aluminum Frame

Standard Colours: Brown Slate, Victor Ridge II, Nordic Lichen, Timeless Rust, Grey Gold, Textured Silver, Precious Sand, Groovy Red, Black Textured, Earth Clay, Noble Bronze, Modern Khaki, Flame Red, Pastel Orange, Signal Violet, Traffic Yellow, Ultramarine Blue, Water Blue, Yellow Green

Long Lasting Stainless Steel Hardware Surface Mount

CUSTOMIZED SOLUTIONS

Custom Powder Coating (Setup Charges May Apply)

INST-1.5 Stainless steel bolt down kit

DESIGNER NOTES

This rustic coffee table is designed to match our Mountain Classic Park Bench and create an indoor atmosphere in an outdoor application. The 100% recycled cast aluminum legs of the table are specifically made to match the profile of the leading edge of the bench design. Built-in corner features act as skate deterrents, while the all-plastic top is extremely sturdy and easy to clean. Easy to install, maintain, and fit replacement parts, this durable model is a great addition to a pair of benches or single seats.

AVAILABLE RECYCLED PLASTIC LUMBER COLOURS











Walnut

PRODUCT DIMENSIONS

Table Height Width / Depth Weight

19.5 inches / 495 mm 37 inches / 940 mm 88lbs / 40 kg

RECYCLED CONTENT

95% RECYCLED CONTENT BY WEIGHT **100% RECYCLABLE**





Wishbone Ltd. provides an extended 10 year limited warranty from the date



PARKER PICNIC TABLE

Model Number: PKPT-6 (Reg) PKPTWC-6, PKPTWC-8 (Wheelchair Accessible)



PRODUCT SPECIFICATIONS

100% Recycled Plastic Slats

This product will not rot, splinter, or warp reducing maintenance costs over the life of the

Colours Available: Black, Grey, Redwood, Sand, Walnut

10 YEAR LIMITED WARRANTY

Durable Powder Coated Aluminum Frame

Standard Colours: Brown Slate, Victor Ridge II, Nordic Lichen, Timeless Rust, Grey Gold, Textured Silver, Precious Sand, Groovy Red, Black Textured, Earth Clay, Noble Bronze, Modern Khaki, Flame Red, Pastel Orange, Signal Violet, Traffic Yellow, Ultramarine Blue, Water Blue, Yellow Green

Long Lasting Stainless Steel Hardware



Custom Powder Coating

(Setup Charges May Apply)

Wheelchair Accessible one side (PKPTWC-8)

Umbrella with stand

Skate blocks

INST-13 Stainless steel bolt down kit





DESIGNER NOTES

The Parker Picnic Table (part of the Parker Series) improves on existing features found in our other benches and picnic tables and adds some new ones! The simple curves were intentionally designed to match modern playground environments that incorporate curved shapes and non-linear forms. The connecting structural pieces are made as narrow as possible so that the user does not have to step over a large unsightly object thus reducing the tripping hazard. The maximized spacing between the seats and table tops combined with the curved leg design allows a person to slide into this picnic table without interference. Legs are centered but slope away. This picnic table also has wheelchair accessible extensions available on one or both ends (see Product Gallery photos). The table is made in 3 to 8-foot lengths.

AVAILABLE RECYCLED PLASTIC LUMBER COLOURS











Walnut

PRODUCT DIMENSIONS

Table Height Seat Height Seat Depth Total Length Weight

30 inches / 762 mm 18 inches / 457 mm 12 inches / 305 mm 6 feet / 183 cm 250lbs / 113 kg

RECYCLED CONTENT

65% RECYCLED CONTENT BY WEIGHT 100% RECYCLABLE





Wishbone Ltd. provides an extended 10 year limited warranty from the date



PARKER BENCH AND TABLE COMBO

Model Number: PKB-6 | PKT-30



PRODUCT SPECIFICATIONS

100% Recycled Plastic Slats

This product will not rot, splinter, or warp reducing maintenance costs over the life of the

Colours Available: Black, Grey, Redwood, Sand, Walnut

10 YEAR LIMITED WARRANTY

Durable Powder Coated Aluminum Frame

Standard Colours: Brown Slate, Victor Ridge II, Nordic Lichen, Timeless Rust, Grey Gold, Textured Silver, Precious Sand, Groovy Red, Black Textured, Earth Clay, Noble Bronze, Modern Khaki

Long Lasting Stainless Steel Hardware



CUSTOMIZED SOLUTIONS

Custom Powder Coating (Setup Charges May Apply Gifting Program (Custom Inset Bronze Plaques) LED Lighting built into the seat. Without arms (PKBNA-6) Skate Blocks INST-1.5 Stainless Steel Bolt-Down Kit

DESIGNER NOTES

Take the benefits of a picnic table and redesign it as a bistro-height table companion to a park bench. The Parker Table is a multi-faceted way to engage with and support people in outdoor environments with a very minimal footprint. In fact, as family sizes getting smaller, it affords most of the benefits of a picnic table without the massive size. Enjoy a lunch for two, work on a laptop, take in the view, and rest your coffee or drink. The highly visible surface also means you won't leave anything behind! The Parker Table is also fully wheelchair accessible!

PRODUCT DIMENSIONS

Bench: See spec on PKB-6 Table: See spec on PKT-30

AVAILABLE RECYCLED PLASTIC LUMBER COLOURS













RECYCLED CONTENT

78% RECYCLED CONTENT BY WEIGHT 100% RECYCLABLE





Wishbone Ltd. provides an extended 10 year limited warranty from the date



PARKER BENCH AND TABLE COMBO

Model Number: PKB-6 | PKT-30



PRODUCT SPECIFICATIONS

100% Recycled Plastic Slats

This product will not rot, splinter, or warp reducing maintenance costs over the life of the

Colours Available: Black, Grey, Redwood, Sand, Walnut

10 YEAR LIMITED WARRANTY

Durable Powder Coated Aluminum Frame

Standard Colours: Brown Slate, Victor Ridge II, Nordic Lichen, Timeless Rust, Grey Gold, Textured Silver, Precious Sand, Groovy Red, Black Textured, Earth Clay, Noble Bronze, Modern Khaki, Flame Red, Pastel Orange, Signal Violet, Traffic Yellow, Ultramarine Blue, Water Blue, Yellow Green

Long Lasting Stainless Steel Hardware



PRODUCT DIMENSIONS

Bench: See spec on PKB-6

Table: See spec on PKT-30

Custom Powder Coating
(Setup Charges May Apply
Gifting Program
(Custom Inset Bronze Plaques)
LED Lighting built into the seat.
Without arms (PKBNA-6)
Skate Blocks

INST-1.5 Stainless Steel Bolt-Down Kit

DESIGNER NOTES

Take the benefits of a picnic table and redesign it as a bistro-height table companion to a park bench. The Parker Table is a multi-faceted way to engage with and support people in outdoor environments with a very minimal footprint. In fact, as family sizes getting smaller, it affords most of the benefits of a picnic table without the massive size. Enjoy a lunch for two, work on a laptop, take in the view, and rest your coffee or drink. The highly visible surface also means you won't leave anything behind! The Parker Table is also fully wheelchair accessible!

RECYCLED CONTENT

78% RECYCLED CONTENT BY WEIGHT 100% RECYCLABLE

AVAILABLE RECYCLED PLASTIC LUMBER COLOURS








Wishbone Ltd. provides an extended 10 year limited warranty from the date of invoice



PEDESTAL BISTRO TABLE 2 SEAT

Model Number: PBT-2









PRODUCT SPECIFICATIONS

Durable Powder Coated Aluminum Frame

Standard Colours: Brown Slate, Victor Ridge II, Nordic Lichen, Timeless Rust, Grey Gold, Textured Silver, Precious Sand, Groovy Red, Black Textured, Earth Clay, Noble Bronze, Modern Khaki, Flame Red, Pastel Orange, Signal Violet, Traffic Yellow, Ultramarine Blue, Water Blue, Yellow Green

Long Lasting Stainless Steel Hardware

CUSTOMIZED SOLUTIONS

Custom Powder Coating (Setup Charges May Apply) **Custom Branding of Seat and Table Sections** INST- 2.75 Stainless Steel Wedge Anchor Bolt Down Kit

DESIGNER NOTES

The Pedestal Bistro Table is a versatile 2-seat, outdoor table with a very small footprint. Its powder-coated aluminum frame is light, robust, and is easy to clean and maintain. The top surfaces are "perforated" with an attractive pattern to reduce the temperature of the metal in direct sunlight by decreasing surface area and increasing airflow. To dress the product up and add some customization, the table top design can be customized with a logo.

Similar to many of our other site furnishings, the Pedestal Bistro Table was created in response to a specific client conundrum. Municipalities, businesses, restaurants, and coffee shops sometimes struggle with little-to-no footprint for outdoor seating. During the warm months of the year many owners want to take advantage of their business' excellent location. This often leads to undersized, mismatched or temporary furnishings that detract curb appeal of a business or streetscape. This product takes away the hassle and looks great all year round.

PRODUCT DIMENSIONS

Table Height Table Top Seat Height Seat Depth Total Length Total Width

44 inches / 1118 mm 20x20 inches / 508x508 mm 30.5 inches / 775 mm 12x12 inches / 305x305 mm 51 inches / 1295 mm 20 inches / 508 mm Weight | 36 lbs / 16 kg

RECYCLED CONTENT

0% RECYCLED CONTENT BY WEIGHT 100% RECYCLABLE





Wishbone Ltd. provides an extended 10 year limited warranty from the date



PIPELINE PICNIC TABLE

Model Number : PLPT-610 (2x10 Boards) PLPT-66 (2x6 Boards)





DESIGNER NOTES

This tubular style picnic table is probably the most recognized design in municipal applications. And for good reason; they are very strong, functional, and represent a good value in these settings. The only challenge to the design is that most are made for wood and retrofitting for the lower maintenance recycled plastic lumber and aluminum frames has really not been done effectively.... until now!

As an innovator in this area, we have overcome this challenge and the Pipeline Picnic Table now effectively bridges that gap. It maintains that classic style, providing a uniform consistent look in the municipal setting while maximizing the strength and low maintenance virtues of aluminum and recycled plastic lumber.



PRODUCT SPECIFICATIONS

100% Recycled Plastic Slats

This product will not rot, splinter, or warp reducing maintenance costs over the life of the

Colours Available: Black, Grey, Redwood, Sand, Walnut

10 YEAR LIMITED WARRANTY

Schedule 40 Aluminum Pipe

Super Durable Powder Coated Aluminium Frame

Standard Colours: Brown Slate, Victor Ridge II, Nordic Lichen, Timeless Rust, Grey Gold, Textured Silver, Precious Sand, Groovy Red, Black Textured, Earth Clay, Noble Bronze, Modern Khaki, Flame Red, Pastel Orange, Signal Violet, Traffic Yellow, Ultramarine Blue, Water Blue, Yellow Green

Surface Mount

CUSTOMIZED SOLUTIONS

Custom Powder Coating

(Setup Charges May Apply)

Wheel Chair Accessible One End (PLPTWC-810 2x10Boards, PLPTWC-86 2x6 Boards)

BBQ Extension One End

Hole in Table Top for Umbrella

Skate Blocks

INST-1 Stainless steel bolt down kit

PRODUCT DIMENSIONS

Table Height
Seat Height
Seat Depth
Total Length
Table Top Depth
Total Depth

RECYCLED CONTENT

100% RECYCLABLE

Weight

30 3/4 inches / 781 mm 18 inches / 457 mm 9 3/8 inches / 235 mm 6 feet / 183 cm 28 1/8 inches/ 711 mm 58 3/8 inches/ 1480 mm 235 lbs / 106.6 kg

AVAILABLE RECYCLED PLASTIC LUMBER COLOURS







Wishbone Ltd. provides an extended 10 year limited warranty from the date of invoice



81% RECYCLED CONTENT BY WEIGHT

RUTHERFORD PICNIC TABLE

Model Number: RPT-6





Wheelchair Accessible Version

DESIGNER NOTES

The Rutherford Picnic Table was the first picnic table designed by Wishbone. Practical and functional, this was also the first model that incorporated the low- maintenance components found in almost all of our products today: powder-coated aluminum frame, 100% recycled plastic lumber, and stainless-steel fasteners. Developed specifically to address the challenges of working with plastic lumber such as expansion, contraction, and non-structure, the Rutherford Picnic Table is tried and true. It has, in fact become the standard in many municipalities, colleges and universities. Over the years many different versions have been created for various applications: wheelchair accessibility, a reinforced portable model, and umbrella-compatible (see Installation Gallery).

Note that we have recently redesigned the table to have separate seat and table sections. This new design offers a lot of practical benefits while maintaining the traditional look and feel of the table. We can now offer more seating options such as having seating on just one side or two smaller seats on one side making it wheelchair accessible on that side rather than on one end. The table is easier to get in and out, reducing the potential trip hazard as there is no tubing between the seat sections and the tabletop. Separate seat sections make it easier to package reducing freight costs and potential freight damage and lastly, it is easier to sweep and clean under for those folks charged with maintaining it.

AVAILABLE RECYCLED PLASTIC LUMBER COLOURS



Black











PRODUCT SPECIFICATIONS

100% Recycled Plastic Slats

This product will not rot, splinter, or warp reducing maintenance costs over the life of the

Colours Available: Black, Grey, Redwood, Sand, Walnut

10 YEAR LIMITED WARRANTY

Durable Powder Coated Aluminum Frame

Standard Colours: Brown Slate, Victor Ridge II, Nordic Lichen, Timeless Rust, Grey Gold, Textured Silver, Precious Sand, Groovy Red, Black Textured, Earth Clay, Noble Bronze, Modern Khaki, Flame Red, Pastel Orange, Signal Violet, Traffic Yellow, Ultramarine Blue, Water Blue, Yellow Green

Long Lasting Stainless Steel Hardware

CUSTOMIZED SOLUTIONS

Custom Powder Coating

(Setup Charges May Apply)

Wheelchair Accessible one end (RPTWC-8) see drawings Wheelchair Accessible one side (RPTWC-6) see drawings Portable Version with extra seat and table supports (RPT-6P)

Skate blocks

INST-13 Stainless steel bolt down kit

PRODUCT DIMENSIONS

Total Height: 30.5 inches / 78 cm Total Depth: 58 inches / 147 cm Seat Height: 18.5 inches / 47 cm Seat Depth: 11.5 inches 29 cm Length: 72 inches / 183 cm Weight: 250 lbs / 113.5 kg

RECYCLED CONTENT

70% RECYCLED CONTENT BY WEIGHT 100% RECYCLABLE





Wishbone Ltd. provides an extended 10 year limited warranty from the date of invoice



RUTHERFORD HEAVY DUTY FREE STANDING PICNIC TABLE

Model Number: RPTFS-6 (Reg) RPTWCFS-8 (Wheelchair Accessible)





DESIGNER NOTES

Outdoor gathering spaces need flexibility as needs of the community change. Creating a table that can be moved around for different kinds of outdoor events, allowing for creative gatherings is a necessity. Due to the recent demand for portable products that can withstand all kinds of weather, this picnic table is a perfect pick. Used in Whistler for over 8 years, this product has shown its ability to withstand the harshest weather and use. Heavy-duty design paired with extra table and seat supports is light enough to be moved yet too heavy to walk off with. This table offers users a few options: an umbrella hole for extra comfort and shade, a BBQ holder on one end to keep the tabletop clean and minimize damage, and wheelchair accessibility on one or both ends of the table. With 'fewer faces in bigger spaces', the adaptability and functionality of this table ticks all of the boxes.

AVAILABLE RECYCLED PLASTIC LUMBER COLOURS





PRODUCT SPECIFICATIONS

100% Recycled Plastic Slats

This product will not rot, splinter, or warp reducing maintenance costs over the life of the

Colours Available: Black, Grey, Redwood, Sand, Walnut

10 YEAR LIMITED WARRANTY

Super Durable Powder Coated Aluminum Frame

Standard Colours: Brown Slate, Victor Ridge II, Nordic Lichen, Timeless Rust, Grey Gold, Textured Silver, Precious Sand, Groovy Red, Black Textured, Earth Clay, Noble Bronze, Modern Khaki, Flame Red, Pastel Orange, Signal Violet, Traffic Yellow, Ultramarine Blue, Water Blue, Yellow Green

Bolt Through Stainless Steel Hardware

Surface Mount or Stand Alone Design

CUSTOMIZED SOLUTIONS

Custom Powder Coating

(Setup Charges May Apply)

Wheel Chair Accessible One Side (RPTWCFS-8)

BBQ Extension One Side

Hole in Table Top for Umbrella

Skate Blocks

INST-1 Stainless steel bolt down kit for Non Standalone Applications

PRODUCT DIMENSIONS

Table Height
Table Top Depth
Seat Height
Seat Depth
Total Length
Total Depth

30 1/2 inches / 775 mm 28 5/8 inches / 726 mm 18 1/2 inches / 470 mm 11 1/8 inches / 280mm 6 feet / 183 cm

epth | 59 1/8 inches / 1504 mm

Weight | 255 lbs / 116 kg

RECYCLED CONTENT

70% RECYCLED CONTENT BY WEIGHT 100% RECYCLABLE





Wishbone Ltd. provides an extended 10 year limited warranty from the date of invoice.



RUTHERFORD CHILD-SIZED PICNIC TABLE \\/\is\| site furnishings

Model Number: RCPT-4





DESIGNER NOTES

This custom request turned out so nice that we decided to add it to our current product offering. The Rutherford series has been popular for years and the idea was to make a downsized version for children. This kid-sized picnic table is ideal in playgrounds and parks where our customers are trying to keep consistency in the design elements. The lumber is the same dimensions as the fullsized versions allowing easy replacement if needed. Seat and table heights have been reduced to make it a very comfortable table for children while still giving room to allow adults to squeeze in.

AVAILABLE RECYCLED PLASTIC LUMBER COLOURS







Wishbone Ltd. provides an extended 10 year limited warranty from the date

Visit us online at www.Wishboneltd.com

PRODUCT SPECIFICATIONS

100% Recycled Plastic Slats

This product will not rot, splinter, or warp reducing maintenance costs over the life of the

Colours Available: Black, Grey, Redwood, Sand, Walnut

10 YEAR LIMITED WARRANTY

Durable Powder Coated Aluminum Frame

Standard Colours: Brown Slate, Victor Ridge II, Nordic Lichen, Timeless Rust, Grey Gold, Textured Silver, Precious Sand, Groovy Red, Black Textured, Earth Clay, Noble Bronze, Modern Khaki, Flame Red, Pastel Orange, Signal Violet, Traffic Yellow, Ultramarine Blue, Water Blue, Yellow Green

Long Lasting Stainless Steel Hardware

CUSTOMIZED SOLUTIONS

Custom Powder Coating (Setup Charges May Apply) Skate blocks INST-1 Stainless steel bolt down kit

PRODUCT DIMENSIONS

Table Height Table Width Seat Height Seat Depth Total Length

24 inches / 610 mm 56.5 inches / 1435 mm 14 inches / 356 mm 12 inches / 305mm 48 inches / 1219 cm Weight | 155 lbs / 70 kg

RECYCLED CONTENT

70% RECYCLED CONTENT BY WEIGHT 100% RECYCLABLE

RUTHERFORD CHILD-SIZED BUDDY PICNIC TABLE

Model Number: RCBPT-4



DESIGNER NOTES

Here is another example of a custom request that turned out so nice that we decided to add it to our current product offering. The Rutherford series has been popular for years and the idea was to make a downsized version for children. This fun and colorful picnic table is ideal in playgrounds and parks where our customers are trying to keep consistency in the design elements. The lumber is the same dimensions as the full-sized versions allowing easy replacement if needed. Seat and table heights have been reduced to make it a very comfortable table for children while still giving room to allow adults to squeeze in.

AVAILABLE RECYCLED PLASTIC LUMBER COLOURS





PRODUCT SPECIFICATIONS

100% Recycled Plastic Slats

This product will not rot, splinter, or warp reducing maintenance costs over the life of the

Colours Available: Cherry Red, Blue, Yellow, Ocean Green

10 YEAR LIMITED WARRANTY **Durable Powder Coated Aluminum Frame**

Long Lasting Stainless Steel Hardware

CUSTOMIZED SOLUTIONS

Custom Powder Coating (Setup Charges May Apply) Skate blocks INST-1 Stainless steel bolt down kit

PRODUCT DIMENSIONS

Table Height Table Width Seat Height Seat Width Total Length

24 inches / 610 mm 56.5 inches / 1435 mm 14 inches / 356 mm 17.5 inches / 305 mm 48 inches / 1219 mm Weight | 155 lbs / 70 kg

RECYCLED CONTENT

70% RECYCLED CONTENT BY WEIGHT 100% RECYCLABLE





Wishbone Ltd. provides an extended 10 year limited warranty from the date



SINGLE PEDESTAL PICNIC TABLE

SPPTP-40 (Regular)

SPPTPWC-40 (Wheelchair Accessible)



DESIGNER NOTES

The single pedestal table is one of our tried-and-true designs going back to the inception of Wishbone. All of the tables we have supplied in the last 15 years are still in use and continue to perform beyond our customers' expectations. This is in part due to the heavy-duty steel frame, and low-maintenance recycled plastic lumber. To ensure the tables lifespans are lengthened even further, we are now sandblasting and applying a Zinc Primer coat to the steel frames prior to powder coating ensuring maximum rust resistance. This table continues to be popular year after year for many reasons. The single pedestal picnic table has a significantly smaller footprint compared to a standard picnic table, works great as a game table where everyone is engaged and comes with a few options such as direct burial or surface mount. It can be wheelchair accessible by omitting one of the seats (see Installation Gallery).

AVAILABLE RECYCLED PLASTIC LUMBER COLOURS











Black

Grey

Redwood Sand

Walnut



PRODUCT SPECIFICATIONS

100% Recycled Plastic Slats

This product will not rot, splinter, or warp reducing maintenance costs over the life of the

Colours Available: Black, Grey, Redwood, Sand, Walnut

10 YEAR LIMITED WARRANTY

Super Durable Powder Coated over Zinc Primed and Sandblasted Steel Frame

Standard Colours: Brown Slate, Victor Ridge II, Nordic Lichen, Timeless Rust, Grey Gold, Textured Silver, Precious Sand, Groovy Red, Black Textured, Earth Clay, Noble Bronze, Modern Khaki, Flame Red, Pastel Orange, Signal Violet, Traffic Yellow, Ultramarine Blue, Water Blue,

Long Lasting Stainless Steel Hardware

CUSTOMIZED SOLUTIONS

Custom Powder Coating (Setup Charges May Apply) Wheel Chair Accessible one side (SPPTPWC-40) In Ground Mounting Skate blocks

INST- 3.75 Stainless Steel Concrete Wedge Anchor Bolt Down Kit

PRODUCT DIMENSIONS

Table Height Seat Height Seat Depth Seat Length Table Top Total Length Weight

32 inches / 813 mm 17.5 inches / 445 mm 11.5 inches / 292 mm 40 inches / 102 mm 40x40 inches / 102x102 cm 71x71 inches / 180x180cm 378 lbs / 171 kg

RECYCLED CONTENT

43% RECYCLED CONTENT BY WEIGHT 100% RECYCLABLE





Wishbone Ltd. provides an extended 10 year limited warranty from the date



URBAN FORM PICNIC TABLE

Model Number: UFPT-6



With its rich textures, clean lines, and architectural appeal, the Urban Form Picnic Table was created as a complement to the rest of the Urban Form Series. This model is the perfect showcase of our intentional design philosophy, specifically waste reduction. Using short lumber lengths in the seats allows us to use our own waste material (often cut offs) created in-house. The tongue-and-groove plastic lumber also minimizes the number of fasteners needed, making replacement of damaged boards simple. As with the rest of the series, the Urban Form Picnic Table has a finished look on every edge and surface. The plastic lumber is raised slightly on the seat and table tops to soften the edges and create a more comfortable seating surface. The table is available by itself or with any combination of long or short bench seating. A shorter bench on one side can permit wheelchair access. By omitting the side panels, a different, more open look can be created with the exact same basic design.

AVAILABLE RECYCLED PLASTIC LUMBER COLOURS





PRODUCT SPECIFICATIONS

100% Recycled Plastic Slats

This product will not rot, splinter, or warp reducing maintenance costs over the life of the product.

Colours Available: Black, Grey, Redwood, Sand, Walnut

10 YEAR LIMITED WARRANTY

Durable Powder Coated Aluminum Frame

Standard Colours: Brown Slate, Victor Ridge II, Nordic Lichen, Timeless Rust, Grey Gold, Textured Silver, Precious Sand, Groovy Red, Black Textured, Earth Clay, Noble Bronze, Modern Khaki, Flame Red, Pastel Orange, Signal Violet, Traffic Yellow, Ultramarine Blue, Water Blue, Yellow Green

Long Lasting Stainless Steel Hardware

CUSTOMIZED SOLUTIONS

Custom Powder Coating (Setup Charges May Apply) Wheelchair Accessible 1 End (UFPTWC-8) INST-13 Stainless steel bolt down kit

PRODUCT DIMENSIONS

Table
Depth 29" / 737 mm
Height 29.5" / 749 mm
Length 72" / 1829 mm
Weight 150lbs/68 kg

Single Seat Depth 12" / 305 mm Height 18" / 457 mm Length 72" / 1829 mm Weight 60 lbs/27 kg

Total Weight 270 lbs/123kg Depth of the complete unit with 8" spacing between the seats and the table is 69"/1753mm

RECYCLED CONTENT

63% RECYCLED CONTENT BY WEIGHT 100% RECYCLABLE





Wishbone Ltd. provides an extended 10 year limited warranty from the date of invoice



URBAN FORM COFFEE TABLE

Model Number: UFCT-32



PRODUCT SPECIFICATIONS

100% Recycled Plastic Slats

This product will not rot, splinter, or warp reducing maintenance costs over the life of the product.

Colours Available: Black, Grey, Redwood, Sand, Walnut

10 YEAR LIMITED WARRANTY

Durable Powder Coated Aluminum Frame

Standard Colours: Brown Slate, Victor Ridge II, Nordic Lichen, Timeless Rust, Grey Gold, Textured Silver, Precious Sand, Groovy Red, Black Textured, Earth Clay, Noble Bronze, Modern Khaki, Flame Red, Pastel Orange, Signal Violet, Traffic Yellow, Ultramarine Blue, Water Blue, Yellow Green

Long Lasting Stainless Steel Hardware





CUSTOMIZED SOLUTIONS

Custom Powder Coating (Setup Charges May Apply)

INST-1 Stainless steel bolt down kit

DESIGNER NOTES

With all of our site furnishings we try and create a sense of community. Outdoor coffee tables combined with benches and other seating options are a great way to achieve this. Coffee tables can provide a staging area for people to gather around, encouraging conversation and interaction. The Urban Form Coffee Table creates an inviting outdoor space that mimics an indoor environment where you can relax, stop for a coffee, put down your laptop, or put your feet up. This table works splendidly alongside the rest of our Urban Form family, though it could be used with many other site furnishings and still be a good match due to its elegant, modern and understated design.

AVAILABLE RECYCLED PLASTIC LUMBER COLOURS











Walnut

PRODUCT DIMENSIONS

Table Height Width / Depth Weight

20 inches / 508 mm 32 inches / 813 mm 55lbs / 25 kg

RECYCLED CONTENT

64% RECYCLED CONTENT BY WEIGHT 100% RECYCLABLE





Wishbone Ltd. provides an extended 10 year limited warranty from the date of invoice.



URBAN SPACE ROUND PICNIC TABLE - ALL ALUMINUM

Model Number: USPT-70 Regular
USPTWC-70 Wheel Chair Accessible Version



PRODUCT SPECIFICATIONS



Standard Colours: Brown Slate, Victor Ridge II, Nordic Lichen, Timeless Rust, Grey Gold, Textured Silver, Precious Sand, Groovy Red, Black Textured, Earth Clay, Noble Bronze, Modern Khaki, Flame Red, Pastel Orange, Signal Violet, Traffic Yellow, Ultramarine Blue, Water Blue, Yellow Green

Long Lasting Stainless Steel Hardware
Easy on Site Seat Replacement







CUSTOMIZED SOLUTIONS

Custom Powder Coating (Setup Charges May Apply)
Wheel Chair Accessible Version Model # USPTWC-70
Custom Branding of Seat and Table Sections
Umbrella Table Top Mounting System
INST- 3.75 Stainless Steel Concrete Wedge Anchor Bolt
Down Kit

DESIGNER NOTES

Ideal for high-traffic seating areas in parks, campuses, urban settings, the Urban Space Picnic Table is designed to encourage faceto-face interaction. This modern, all-aluminum design has several key benefits. Spacious seating and rounded corners make it both comfortable and accessible providing seating for up to as many as 8 people. The top surfaces are "perforated" with an attractive pattern to reduce the temperature of the metal in direct sunlight by decreasing surface area and increasing airflow. This feature also discourages graffiti. The pedestal and cantilevered seat design make it easily convertible to wheel chair accessibility by omitting one of the seat sections. There are intentional blank sections on the tabletop and seat sections that be used for customization purposes. During the manufacturing process we can C&C router logos or inscriptions for branding or dedication purposes. From a maintenance perspective the powder-coated aluminum is simple to upkeep and seat sections can be removed easily if needed.

PRODUCT DIMENSIONS

Table Height
Table Top
Seat Height
Seat Depth
Seat Length
Total OutsideDiameter

Height ble Top 40 inches / 762 mm 40 inches round / 1010 mm 18 inches / 457 mm 12 inches / 305mm 37.5 inches / 953 mm 70 inches / 1790 mm Weight 125 lbs / 57 kg

RECYCLED CONTENT

0% RECYCLED CONTENT BY WEIGHT 100% RECYCLABLE





Wishbone Ltd. provides an extended 10 year limited warranty from the date of invoice



VINCENT PICNIC TABLE

Model Number: VPT-6, VPTWC-8 Wheelchair Accessible







PRODUCT SPECIFICATIONS

100% Recycled Plastic Slats

The UV stabilized recycled plastic planks are made of thermoplastic polymers (100% recycled plastic). Extremely resistant to chemical products, oil, mould and mildew, salt spray and insects. Its moisture resistant, therefore will not split, rot or splinter.

Colours Available: Black, Grey, Redwood, Sand, Walnut

10 YEAR LIMITED WARRANTY

Super Durable Powder Coated Aluminium Frame

Standard Colours: Brown Slate, Victor Ridge II, Nordic Lichen, Timeless Rust, Grey Gold, Textured Silver, Precious Sand, Groovy Red, Black Textured, Earth Clay, Noble Bronze, Modern Khaki, Flame Red, Pastel Orange, Signal Violet, Traffic Yellow. Ultramarine Blue. Water Blue. Yellow Green

Surface Mount

CUSTOMIZED SOLUTIONS

Custom Powder Coating
(Setup Charges May Apply)
Wheel Chair Accessible One End (VPTWC-8)
Skate Blocks
INST-13 Stainless steel bolt down kit

DESIGNER NOTES

Working together with a landscape architect, we intentionally created this industrial-style picnic table so it could stand up to the wear and tear of high impact locations. In this particular case it was in a university setting. Careful attention was given to the structural integrity of the frame while trying to not compromise its aesthetic appeal in this environment. The Vincent Picnic Table creatively uses capped ends and skate blocks in its design for a stylishly rugged look and coordinates well with the companion Vincent Bench. Separated bench seats are worth noting; for comfort purposes they are 33% wider than our traditional bench seats. The seat mounting distance from the table is flexible for accessibility based on the user group. With no crossbar attaching them to the table, this design provides greater ease for people getting in and out. Finally, for maintenance purposes, this design is easier to clean in and around as there is access from all sides. We merge style with function and fused together, they create dynamic design.

PRODUCT DIMENSIONS

Table Height
Seat Height
Seat Depth
Total Length
Table Top Depth
Total Depth
Weight

RECYCLED CONTENT

100% RECYCLABLE

30 inches / 762 mm 18 inches / 457 mm 17.5 inches / 445 mm 6 feet / 183 cm 29 inches/ 737 mm 72 inches/ 183 cm 308 lbs / 140 kg

AVAILABLE RECYCLED PLASTIC LUMBER COLOURS







Wishbone Ltd. provides an extended 10 year limited warranty from the date of invoice



64% RECYCLED CONTENT BY WEIGHT

URBAN FORM SIDE MOUNT CIGARETTE RECEPTACLE

Model Number: UFAT-19 Square





DESIGNER NOTES

The Wishbone Urban Form and Re-Plast Urban Design side-mount ashtrays mount to the sides of most waste and recycling receptacles, structural walls and columns offering a stylish and space saving alternative to standalone cigarette receptacles. They are robustly designed to withstand all the elements and the super durable power coat finish protects against corrosion for years to come. The routered cigarette snuffer encourages proper disposal and "butting" of cigarettes keeping them out of the waste receptacles reducing any risk of potential fire. The locking interior liner slides out from the underside providing an easy and clean way of disposing of the "butts".



PRODUCT SPECIFICATIONS

Durable Powder Coated Metal

Standard Colours: Brown Slate, Victor Ridge II, Nordic Lichen, Timeless Rust, Grey Gold, Textured Silver, Precious Sand, Groovy Red, Black Textured, Earth Clay, Noble Bronze, Modern Khaki, Flame Red, Pastel Orange, Signal Violet, Traffic Yellow, Ultramarine Blue, Water Blue, Yellow Green

Long Lasting Stainless Steel Mounting Hardware

CUSTOMIZED SOLUTIONS

Custom Powder Coating (Setup Charges May Apply)

PRODUCT DIMENSIONS

Total Height: 19 inches / 49 cm Total Depth: 3 inches / 8 cm Length: 3 inches / 8 cm Weight: 2 lbs / 1 kg

RECYCLED CONTENT

0% RECYCLED CONTENT BY WEIGHT 100% RECYCLABLE





Wishbone Ltd. provides an extended 10 year limited warranty from the date of invoice



BOTTLE & CAN RECYCLER

Model Number: BCRSS-10S Square | BCRSS-10R Round





DESIGNER NOTES

When it comes to recycling at street level, the Bottle & Can Recycler is the most effective solution ever! This unit is designed to capture a recycling stream that is often poorly-managed and sometimes completely ignored. People will feel good about placing their recyclables into this practical unit instead of in the garbage or on top of the bin. The simple, stainless steel, no-maintenance design allows anyone to remove recyclables without having to rummage through the actual trash, thus creating a better experience for everyone. Available in a curved or square version and can be fixed to virtually any receptacle (see Installation Gallery)



PRODUCT SPECIFICATIONS

Sturdy 6 Gage Low Maintenance Stainless Steel
Designed To Fit On Flat Or Round Surface
Designed To Hold 10-15 Bottles And cans
Designed To Fit On 45 Gallon Steel Drum
4 Fastening Points To Ensure Strong Hold
Backless Design Discourages Theft

CUSTOMIZED SOLUTIONS

Custom Wording On Name Plate

Optional Powder Coating

Standard Colours: Brown Slate, Victor Ridge II, Nordic Lichen, Timeless Rust, Grey Gold, Textured Silver, Precious Sand, Groovy Red, Black Textured, Earth Clay, Noble Bronze, Modern Khaki, Flame Red, Pastel Orange, Signal Violet, Traffic Yellow, Ultramarine Blue, Water Blue, Yellow Green

PRODUCT DIMENSIONS

Total Height Width Round Width Square Depth Round Depth Square 10.5 inches / 267mm 11.5 inches / 292mm 10 inches / 254mm 7 inches / 178mm 5.5 inches / 140mm

RECYCLED CONTENT

100% RECYCLABLE





Wishbone Ltd. provides an extended 10 year limited warranty from the date of invoice



BESELT ROUND WASTE RECEPTACLE

Model Number: BTRR-24



DESIGNER NOTES

This traditional top-load waste receptacle was designed to go alongside the Beselt Park Bench at the request of a customer. The cast aluminum construction, vertical slats, foot design, and overall aesthetic compliment the Beselt Bench nicely. The round lid is intentionally designed with a small opening to restrict the type and size of garbage that can go in it. The lid is secured to the base to prevent it being stolen or taking off in high winds and to allow for easy replacement due to damage or vandalism. On the durability side, aluminum is not as corrosive as steel and will last longer and look better with years of use.



PRODUCT SPECIFICATIONS

Durable Powder Coated Cast Aluminum Frame

Standard Colours: Brown Slate, Victor Ridge II, Nordic Lichen, Timeless Rust, Grey Gold, Textured Silver, Precious Sand, Groovy Red, Black Textured, Earth Clay, Noble Bronze, Modern Khaki, Flame Red, Pastel Orange, Signal Violet, Traffic Yellow, Ultramarine Blue, Water Blue, Yellow Green

Top Load Design with Heavy Duty Hinged Cast Aluminum Lid

9" round opening with flap Galvanized Liner Surface Mount

CUSTOMIZED SOLUTIONS

Custom Powder Coating (Setup Charges May Apply) Lockable Lid Bottle and Can Recycler Urbain Cigarette Receptacle Stainless steel bolt down kit

PRODUCT DIMENSIONS

Total Height
Width
Depth
Capacity
Weight

33.5 inches / 851mm 24 inches / 609mm 24inches / 609mm 20.5 Gal / 75L 90lbs / 41kg

RECYCLED CONTENT

70% RECYCLED CONTENT BY WEIGHT 100% RECYCLABLE





Wishbone Ltd. provides an extended 10 year limited warranty from the date of invoice



BESELT LARGE CAPACITY ROUND WASTE RECEPTACIE

Model Number : BTRR-40RT With Rain Top Cover (Shown)

BTRR-40 With-out Rain Top Cover









DESIGNER NOTES

The Large Capacity Beselt Round Waste Receptacle is the handsome big brother to our Beselt Round Waste Receptacle. Though our customers really like the Beselt Round, in some applications the big brother version would be better suited. In true Wishbone fashion we are happy to accommodate. This larger receptacle is a reworking and stretching of the original keeping parks and playgrounds neat and tidier longer, while still adding beauty and style. The following features have been added: For areas with higher volumes of waste we have increased the capacity from 24 gallons to 40 gallons. Added side access to the bin makes it easier for the simple removal of heavy waste as well allowing for easy maintenance. The optional rain top cover brings a modern touch while providing three added benefits. For those locations that receive a lot of rain, rainwater is deflected so that the receptacle does not fill with water. Clever birds such as magpies, seagulls and crows will find it challenging to get into the garbage allowing for a cleaner site. And finally, the height between the hole and lid makes it difficult for people to put in larger items that should be saved for large bins. By design, the top can easily be replaced in case of vandalism or damage.

Like its baby brother, over 50 percent of the receptacle is made from recycled aluminum which is primarily sourced from car and truck rims. Taking care of it is simple and easy with premium low maintenance construction materials so there is no corrosion or rust ensuring years of use while maintaining its handsome look. The Large Capacity Beselt Waste receptacle adds a modern yet classic look to any park.



PRODUCT SPECIFICATIONS

Durable Powder Coated Cast Aluminum Frame

Standard Colours: Brown Slate, Victor Ridge II, Nordic Lichen, Timeless Rust, Grey Gold, Textured Silver, Precious Sand, Groovy Red, Black Textured, Earth Clay, Noble Bronze, Modern Khaki, Flame Red, Pastel Orange, Signal Violet, Traffic Yellow, Ultramarine Blue, Water Blue, Yellow Green

Side Opening with Heavy Duty Hinge System

9" round opening

Aluminum Liner

Rain Top Cover

Surface Mount

CUSTOMIZED SOLUTIONS

Custom Powder Coating

(Setup Charges May Apply)

Second Powder Coat Option for Rain Top Cover and Decal Plate

Lockable side access door

Optional Decal Plate on Side

- -With Rain Top Cover Model #BTRR-40RTD
- -No Rain Top Cover Model # BTRR-40D

Bottle and Can Recycler

Side Ashtray

INST-1.5 Stainless steel bolt down kit

PRODUCT DIMENSIONS

Height top of Cover
Height Top Receptacle
Diameter Base
Capacity
Weight

45 7/8 inches / 1165 mm 37 1/4 inches / 946 mm 26 1/2 inches / 675 mm 40 US Gal / 151 L 110 lbs/ 50 kg

RECYCLED CONTENT

70% RECYCLED CONTENT BY WEIGHT 100% RECYCLABLE





Wishbone Ltd. provides an extended 10 year limited warranty from the date of invoice



BESELT SQUARE TOP

Model Number: BST-24







DESIGNER NOTES

Suggesting a classic mailbox, the commercial Beselt Square was created with aesthetics and practicality in mind. This design addresses all the user groups from landscape architects, contractors, maintenance crews, through to end-users. The optional one-of-a-kind pedal mechanism provides a hands-free experience for the user and closes tightly enough to prevent most critters such as squirrels and birds from accessing the interior. The innovative hidden side door release makes it easy for maintenance crews to empty the bag without having to carry a key or struggle with frozen locks. The receptacle opening was designed specifically with a limited 6" or 8" opening to deter local residents from disposing of their household trash. The solid, non-removable top with a slight curve makes water flow away from the interior of the unit. Available with custom cast lettering on the waste door and bottle/can recycler baskets (see Installation Gallery).

AVAILABLE RECYCLED PLASTIC LUMBER COLOURS













PRODUCT SPECIFICATIONS

100% Recycled Plastic Slats

This product will not rot, splinter, or warp reducing maintenance costs over the life of the

Colours Available: Black, Grey, Light Grey, Redwood, Sand, Walnut

10 YEAR LIMITED WARRANTY

Durable Powder Coated Cast Aluminum Frame

Standard Colours: Brown Slate, Victor Ridge II, Nordic Lichen, Timeless Rust, Grey Gold, Textured Silver, Precious Sand, Groovy Red, Black Textured, Earth Clay, Noble Bronze, Modern Khaki, Flame Red, Pastel Orange, Signal Violet, Traffic Yellow, Ultramarine Blue, Water Blue, Yellow Green

Long Lasting Stainless Steel Hardware Hidden foot latch for front opening door Heavy duty aluminum liner with drain holes

CUSTOMIZED SOLUTIONS

Custom Powder Coating (Setup Charges May Apply)
Foot mechanism to open and close the folding front
door (optional) and back doors
Custom cast labelling on folding front door
Locking side door
Side Ashtray
Bottle and Can Recycler
INST-1 Stainless steel bolt down kit

PRODUCT DIMENSIONS

Total Height: 46 inches / 117 cm Total Depth: 21.5 inches / 55 cm Length: 25.5 inches / 65 cm Capacity: 30 US Gal / 114 L Weight: 160 lbs / 73 kg

RECYCLED CONTENT

95% RECYCLED CONTENT BY WEIGHT 100% RECYCLABLE





Wishbone Ltd. provides an extended 10 year limited warranty from the date of invoice



CITY SCAPE WASTE RECEPTACLE

Model Number: CSTR-35





The minimalist look of the commercial City Scape Waste Receptacle matches well with modern architectural elements. The rectangular footprint minimizes the width of the unit while maximizing capacity for those areas where space is limited. Openings on both sides allow easy access while the funnel design ensures all waste is directed towards the liner. Its solid top and rectangular opening are designed to deter locals from emptying their household waste.



PRODUCT SPECIFICATIONS

Durable Powder Coated Aluminum Frame

Standard Colours: Brown Slate, Victor Ridge II, Nordic Lichen, Timeless Rust, Grey Gold, Textured Silver, Precious Sand, Groovy Red, Black Textured, Earth Clay, Noble Bronze, Modern Khaki, Flame Red, Pastel Orange, Signal Violet, Traffic Yellow, Ultramarine Blue, Water Blue, Yellow Green

Easy Clean and Accessible Front Opening Design

Heavy Duty Aluminum Liner With Drain Holes

Surface Mount

CUSTOMIZED SOLUTIONS

Custom Powder Coating (Setup Charges May Apply) Customizable Ends With Ability to Router in Graphics Bottle and Can Recycler Side Ashtray

Longboard® Woodgrain Aluminum Cladding Accents. INST-1 Stainless Steel Bolt-Down Kit

PRODUCT DIMENSIONS

Total Height
Width
Depth
Capacity
Weight

46 inches / 1168 mm 14 inches / 356 mm 30 inches / 762 mm 35 Gal / 132 L 140 lbs / 63.5kg

RECYCLED CONTENT

0% RECYCLED CONTENT BY WEIGHT 100% RECYCLABLE





Wishbone Ltd. provides an extended 10 year limited warranty from the date of invoice.



FREEDOM 32 "BEAR RESISTANT"

Model Number: HF32C/HF1701 (Recycled Plastic Siding With Foot Pedal)

HF32/HF1701 (All Metal with Foot Pedal)







DESIGNER NOTES

The Freedom 32 Bear Resistant Waste Receptacle improves on several traditional designs in the market by focusing more attention on ease of use, aesthetics, and maintenance. It has gone through extensive testing and has received official bear proof accreditation, certified by the "Living With Wildlife Foundation".

Some of the key design improvements that make this unit unique include.

A redesign of the traditional loading door from the standard "pocket" hand-operated latch system found on many bear resistant receptacles to an innovative foot pedal. Easy to use, the pedal provides a very convenient way to dispose of waste with-out having to worry about touching anything with your hands.

Many communities have issues with residential garbage ending up in the public waste receptacles This design is intentionally restricted to a smaller opening dimension on the loading door to make it more difficult to put large objects in.

A hidden door latch system for accessing the waste makes it easier for the maintenance folks to maintain. Don't have to worry about locks or keys anymore.

Front opening door design allows more flexibility for positioning on a street scape.

The curved back ensures water runoff and does not become a resting spot for objects.

A winter/summer conversion kit is also available that disables the foot pedal (which can be under a foot of snow in some areas in the winter) and allows for the installation of a handle on the loading door during this time. This must be specified at the time the receptacle is ordered.

AVAILABLE RECYCLED PLASTIC LUMBER COLOURS











PRODUCT SPECIFICATIONS

Recycled Plastic Boards

This product will not rot, splinter, or warp reducing maintenance costs over the life of the product.

Colours Available: Grey, Redwood, Sand, Walnut

10 YEAR LIMITED WARRANTY

Durable Powder Coated Galvanized Steel Frame

Available colours: Neufeldt Grabber Blue, Forest Pewter, Semi-Gloss Black

"Hands Free" Foot Pedal Mechanism Long Lasting Stainless Steel Hardware Easy Access Front opening Keyless hidden door latch system Surface Mount

CUSTOMIZED SOLUTIONS

Custom Powder Coating
(Setup Charges May Apply)
24" x 30" Concrete Pad
Bottle and Can Recycler
Side Ashtray
Ad/Branding Inserts on Sides
Key Lock for Front Loading Door
Winter/Summer Conversion Kit
Stainless steel bolt down kit

PRODUCT DIMENSIONS

Total Height: 43 inches / 110 cm Total Depth: 23 inches / 59 cm Length: 23 inches / 59 cm Capacity: 32 US Gal / 122 L Weight: 235 lbs / 107 kg

RECYCLED CONTENT

21% RECYCLED CONTENT BY WEIGHT 100% RECYCLABLE





Wishbone Ltd. provides an extended 10 year limited warranty from the date of invoice.



FREEDOM 32 "RODENT RESISTANT"

Model Number: HF32C (Recycled Plastic Siding with Handle on Loading Door)

HF32 (All Metal with Handle on Loading Door)







DESIGNER NOTES

The commercial grade Freedom 32 Rodent Resistant Waste Receptacle is for those communities where animals other than bears are continually accessing the garbage and creating challenges for maintenance crews. A partial list of animals includes mice squirrels, rats, racoons, crows, ravens, magpies, and gulls. Following the design cues and benefits of the Bear Resistant version, it improves on several traditional designs in the market by focusing more attention on the ease of use, aesthetics, and maintenance.

Some of the key design improvements that make this unit unique include.

Spring loaded hinged loading door ensure the door stays closed and makes it difficult for smaller animals from opening

Many communities have issues with residential garbage ending up in the public waste receptacles. This design intentionally restricts the opening on the loading door to make it more difficult to put large objects in.

A hidden door latch system for accessing the waste makes it easier for maintenance crews to maintain. They do not have to worry about losing keys or locks breaking or freezing.

Front opening door design allows more flexibility for positioning on a street scape.

The curved back ensures water runoff and does not become a resting spot for objects.

AVAILABLE RECYCLED PLASTIC LUMBER COLOURS













PRODUCT SPECIFICATIONS

Recycled Plastic Boards

100% Recycled Plastic Slats

This product will not rot, splinter, or warp reducing maintenance costs over the life of the product.

Colours Available: Grey, Redwood, Sand, Walnut

10 Year LIMITED WARRANTY

Durable Powder Coated Galvanized Steel Frame Available colours: Neufeldt Grabber Blue, Forest Pewter, Semi-Gloss Black

Long Lasting Stainless Steel Hardware Easy Access Front opening Keyless hidden door latch system Surface Mount

CUSTOMIZED SOLUTIONS

Custom Powder Coating (Setup Charges May Apply) 24" x 30" Concrete Pad Bottle and Can Recycler Side Ashtray Ad/Branding Inserts on Sides Key Lock for Front Loading Door Hands Free Foot Pedal Stainless steel bolt down kit

PRODUCT DIMENSIONS

Total Height: 43 inches / 110 cm Total Depth: 23 inches / 59 cm Length: 23 inches / 59 cm Capacity: 32 US Gal / 122 L Weight: 235 lbs / 107 kg

RECYCLED CONTENT

21% RECYCLED CONTENT BY WEIGHT **100% RECYCLABLE**





Wishbone Ltd. provides an extended 10 year limited warranty from the date



FREEDOM 55

Model Number: HF-55 (All Metal Rodent Resistant)
HF-55C (Recycled Plastic Siding Rodent Resistant)
HF-55/HF1701 (All Metal Bear Resistant)
HF55C/HF1701 (Recycled Plastic Siding Bear Resistant)





DESIGNER NOTES

Like is smaller capacity cousin, the Freedom 55 Waste Receptacle is attractive enough to install in urban areas and functional enough for the remote wilderness. This model addresses the aesthetic and functional shortcomings of traditional animal resistant waste systems. The opening mechanism was redesigned from the standard "pocket" hand-operated latch found on many animal resistant receptacles (which can be ergonomically difficult to use) to an innovative foot pedal. A curved back ensures water runoff and a keyless hidden door latch makes it convenient for any maintenance person to empty, clean and move on. As with our other receptacles the rectangular 6"-8" opening is designed to intentionally limit the size and type of garbage permitted.

This multi-functional unit also gives options depending on the season and the types of animals likely to pose a problem in any given area. There might not be bears in a certain locale or time of year – but that doesn't mean there aren't other opportunistic animals such as birds of all types, squirrels, and raccoons! A summer/winter conversion kit disables the foot pedal which can be under a foot of snow in some areas in the winter and allows for the installation of a handle instead. Available with recycled plastic side cladding in a range of colours, all-metal sides, or an advertising-insert capable side design (see Product Gallery). The Freedom 55 Animal Resistant Waste Receptacle has received official bear proof accreditation, certified by "Living With Wildlife Foundation."

AVAILABLE RECYCLED PLASTIC LUMBER COLOURS











PRODUCT SPECIFICATIONS

Recycled Plastic Boards

The UV stabilized recycled plastic planks are made of thermoplastic polymers (100% recycled plastic). It is extremely resistant to chemical products, oil, mould and mildew, salt spray and

insects. It does not absorb moisture, therefore will not split, rot, or splinter. Colours Available: Grey, Redwood, Sand, Walnut

10 YEAR LIMITED WARRANTY

Durable Powder Coated Galvanized Steel Frame

Available colours: Neufeldt Grabber Blue, Forest Pewter, Semi-Gloss Black

"Hands Free" Foot Pedal Mechanism

Long-Lasting Stainless-Steel Hardware

Easy Access Front opening

Keyless hidden door latch system

Surface Mount

CUSTOMIZED SOLUTIONS

Custom Powder Coating (Setup Charges May Apply) 24" x 30" Concrete Pad Bottle and Can Recycler Side Ashtray Banner Advertising on Side Panels

All Metal Design HF-32 Winter / Summer Modification Package

Stainless steel bolt down kit

PRODUCT DIMENSIONS

Total Height: 49 inches / 125 cm Total Depth: 28 inches / 72 cm Length: 29 inches / 74 cm Capacity: 55 US Gal / 209 L Weight: 337 lbs / 153 kg

RECYCLED CONTENT

21% RECYCLED CONTENT BY WEIGHT 100% RECYCLABLE





Wishbone Ltd. provides an extended 10 year limited warranty from the date of invoice



EVENT CANWASTE RECEPTACLE

Model Number: EC-24



DESIGNER NOTES

The Event Can incorporates many intentional features to make it a perfect solution for any outdoor event, community gathering, concert or similar function. These durable high-density polyurethane waste receptacles are easily stacked in 10's, allowing as many as 40 cans to be transported in the back of a pickup truck. Because of the rotational molded construction and tapered design they easy to stack and separate. The built in handles on the underside of the lip make it easy to lift and move. Pre-drilled holes in the bottom and in the lip of the lid make cleaning and draining easy. As an option, your event name, city or municipality logo can be imbedded into the plastic and will not fade, peel or wash off. Finally, a standard Rubbermaid Dome Top locks in for a perfect fit. Many colours available to differentiate between waste, recyclables and organics. Great for events where regular waste containment systems don't have the capacity to deal with the garbage that the event will bring. (see Product Testimonials)



PRODUCT SPECIFICATIONS

Rotational Molded High-Density Polyethylene.
UV Stabalizers Added For Better Protection In The Sun
3/16-1/4 inch Wall Thickness
Lightweight And Stackable
Drain Holes
Built in Handles
Molded Recessed Locking Slots To Accept Standard
Rubbermaid Dome Top Lid #2647

CUSTOMIZED SOLUTIONS

Custom "In Mould" or "Post Mould" Colour or Black and White Graphics. Set up fee's and label costs apply. Minimum order of 30 units. Hundreds of Colour Choices Available Ability To Colour Match Various Lid Options Available Rubbermaid Dome Top Lid #2647

PRODUCT DIMENSIONS

Height Width 24 inches / 610mm
Depth 24 inches / 610mm
Capacity 54 Gal / 204L
Weight 18lbs / 8.16kg

RECYCLED CONTENT

100% RECYCLABLE





Wishbone Ltd. provides an extended 10 year limited warranty from the date of invoice.



LARSON WASTE RECEPTACLE

Model Number: LTR-27





DESIGNER NOTES

This all-metal large capacity waste receptacle is the perfect complement to an outdoor setting. A city's logo or any other form of artwork can be CNC routed into the frame or graphically wrapped. The solid design with the limited access opening at the top restricts the size and type of garbage that can go inside. The convenient side door with an optional lock making this unit easy to empty and clean by the maintenance department.



PRODUCT SPECIFICATIONS

Durable Powder Coated Aluminum

Standard Colours: Brown Slate, Victor Ridge II, Nordic Lichen, Timeless Rust, Grey Gold, Textured Silver, Precious Sand, Groovy Red, Black Textured, Earth Clay, Noble Bronze, Modern Khaki, Flame Red, Pastel Orange, Signal Violet, Traffic Yellow, Ultramarine Blue, Water Blue, Yellow Green

Lockable Front Door

Top Load Design With Custom Hole Size Option

Aluminum Liner

Easy Clean Design

Surface Mount

CUSTOMIZED SOLUTIONS

Custom Powder Coating (Setup Charges May Apply)
Custom Logo or Artwork Cut Into the Metal Frame
Galvanized Steel Frame
Bolt on Bottle and Can Recycler
Bolt on Cigarette Receptacle
Stainless steel bolt down kit

PRODUCT DIMENSIONS

Total Height
WidthSeat
Depth
Capacity
Weight

38 inches / 965mm 27 inches / 686mm 27 inches / 686mm 55 Gal / 208L 100 lbs / 45kg

RECYCLED CONTENT

100% RECYCLABLE





Wishbone Ltd. provides an extended 10 year limited warranty from the date of invoice



MODENA CURVED TOP

Model Number: MCTR-21





DESIGNER NOTES

Like the Beselt Square Top Receptacle, the Modena Waste Receptacle addresses all the user groups from landscape architects, contractors, maintenance crews, through to end-users. The unique pedal mechanism provides a hands-free experience for the user and closes tightly enough to prevent critters such as squirrels and birds from accessing the interior. The innovative hidden front door release makes it easy for maintenance crews to empty the bag without having to carry a key or struggle with frozen locks. The receptacle opening was designed specifically with a limited 6" or 8" opening to deter local residents from disposing of their household waste. The sloping top design prevents people from placing garbage on top and also diverts water away from the interior. Stylish, durable, and functional, this model looks great alongside the Modena Park Bench or Straight bench. Matching Modena recycling stations also available.

AVAILABLE RECYCLED PLASTIC LUMBER COLOURS















PRODUCT SPECIFICATIONS

100% Recycled Plastic Slats

This product will not rot, splinter, or warp reducing maintenance costs over the life of the

Colours Available: Black, Grey, Redwood, Sand, Walnut

Durable Powder Coated Cast Aluminum Frame

Standard Colours: Brown Slate, Victor Ridge II, Nordic Lichen, Timeless Rust, Grey Gold, Textured Silver, Precious Sand, Groovy Red, Black Textured, Earth Clay, Noble Bronze, Modern Khaki, Flame Red, Pastel Orange, Signal Violet, Traffic Yellow, Ultramarine Blue, Water Blue, Yellow Green

Long Lasting Stainless Steel Hardware Hidden foot latch for front opening door Heavy Duty Aluminum Liner With Drain Holes

CUSTOMIZED SOLUTIONS

Custom Powder Coating (Setup Charges May Apply) Custom Flap Door with Cast In Place Lettering. "Litter" or "Waste"

Locking front door

Bottle and Can Recycler

Folding front door to open and close to access waste Side Ashtray

Foot mechanism to open and close the folding front door (optional)

PRODUCT DIMENSIONS

Total Height Width Depth Capacity Weight

42 inches / 1077mm 21 inches / 533mm 21.5 inches / 546mm 30 Gal / 113.5L 132 lbs / 59kg

RECYCLED CONTENT

95% RECYCLED CONTENT BY WEIGHT 100% RECYCLABLE





Wishbone Ltd. provides an extended 10 year limited warranty from the date



MODENA LARGE CAPACITY CURVED TOP WASTE RECEPTACLE

Model Number: MCTR-57





DESIGNER NOTES

This unit came about as a request from one of our customers for a larger capacity unit that had the same look and features of the 30 gallon version. They wanted a unit that would essentially hold more waste in higher volume area's and require less visits for emptying. The unique pedal mechanism provides a hands-free experience for the user and closes tightly enough to prevent critters such as squirrels and birds from accessing the interior. The innovative hidden front door release makes it easy for maintenance crews to empty the bag without having to carry a key or struggle with frozen locks. The receptacle opening was designed specifically with a limited 6" or 8" opening to deter local residents from disposing of their household waste. The sloping top design prevents people from placing garbage on top and also diverts water away from the interior. Stylish, durable, and functional, this model looks great alongside the Modena Park Bench or Straight bench. Matching Modena recycling stations also available.

AVAILABLE RECYCLED PLASTIC LUMBER COLOURS











Wishbane site furnishings

PRODUCT SPECIFICATIONS

100% Recycled Plastic Slats

This product will not rot, splinter, or warp reducing maintenance costs over the life of the

product. Colours Available: Black, Grey, Redwood, Sand, Walnut

10 YEAR LIMITED WARRANTY

Durable Powder Coated Cast Aluminum Frame

Standard Colours: Brown Slate, Victor Ridge II, Nordic Lichen, Timeless Rust, Grey Gold, Textured Silver, Precious Sand, Groovy Red, Black Textured, Earth Clay, Noble Bronze, Modern Khaki, Flame Red, Pastel Orange, Signal Violet, Traffic Yellow, Ultramarine Blue, Water Blue, Yellow Green

Long Lasting Stainless Steel Hardware Hidden foot latch for front opening door

CUSTOMIZED SOLUTIONS

Custom Powder Coating (Setup Charges May Apply)
Custom Flap Door with Cast In Place Lettering. "Litter" or

"Waste"

Locking front door

Bottle and Can Recycler

Custom cast lettering on front folding loading door Side Ashtray

Foot mechanism to open and close the folding front door (optional)

PRODUCT DIMENSIONS

Total Height
Width
Depth
Capacity
Weight

46 inches / 1168mm 26 inches / 660mm 26 inches / 660mm 57 Gal / 216L 177 lbs / 80kg

RECYCLED CONTENT

95% RECYCLED CONTENT BY WEIGHT 100% RECYCLABLE





Wishbone Ltd. provides an extended 10 year limited warranty from the date of invoice



MODENA SQUARE TOP WASTE RECEPTACLE

Model Number: MTR-23







DESIGNER NOTES

The Modena Square Top Waste Receptacle was the first waste receptacle we designed to consider the more recent problem of large amounts of household garbage ending up in public trash cans. We focused on limiting the size of the opening on the top to waste that is primarily generated through fast food establishments and not having the top removeable a good start in diverting the larger bags that typically have household waste in them. (In some communities this is as much as 40%) Features such as the lockable side door, powder coated all aluminum construction, 100% recycled plastic planks, and 36 gallon capacity mean fewer cleaning and upkeep visits by maintenance crews.

AVAILABLE RECYCLED PLASTIC LUMBER COLOURS













Wishb⇔ne site furnishings

PRODUCT SPECIFICATIONS

100% Recycled Plastic Slats

This product will not rot, splinter, or warp reducing maintenance costs over the life of the

Colours Available: Black, Grey, Redwood, Sand, Walnut

Durable Powder Coated Aluminum Frame

Standard Colours: Brown Slate, Victor Ridge II, Nordic Lichen, Timeless Rust, Grey Gold, Textured Silver, Precious Sand, Groovy Red, Black Textured, Earth Clay, Noble Bronze, Modern Khaki, Flame Red, Pastel Orange, Signal Violet, Traffic Yellow, Ultramarine Blue, Water Blue, Yellow Green

Long Lasting Stainless Steel Hardware Lockable Front Door Easy Clean and Accessible Side Opening Design **Aluminum Liner**

CUSTOMIZED SOLUTIONS

Custom Powder Coating (Setup Charges May Apply) Customizable Top Opening. Square or Round up to 16 inch Diameter Bottle and Can Recycler Side Ashtray INST-1 Stainless steel bolt down kit

PRODUCT DIMENSIONS

39 inches / 991mm Height Width 24 inches / 610mm Depth 24 inches / 610mm Opening 8 inches / 203mm Capacity 36 Gal / 136L Weight | 130 lbs / 59 kg

RECYCLED CONTENT

55% RECYCLED CONTENT BY WEIGHT **100% RECYCLABLE**





Wishbone Ltd. provides an extended 10 year limited warranty from the date



MODENA CURVED TOP

Model Number: MCTRS-39





DESIGNER NOTES

Functional and attractive in any setting, the Modena Curved Top Double Recycling Station is packed with features and benefits. This recycling station offers a combination of bottle, can, paper and/or waste options. A variety of door and slot configurations mean that this unit can be customized to suit any waste or recycling application. The configuration can also be made to be interchangeable and customized with cast lettering if required. (See examples below in the installation gallery). We feature an open bottom design making is easy to clean inside the unit as well the ground under the unit when the catch basins are removed. The all-aluminum frame minimizes corrosion while the curved top prevents water from pooling. Flush mounted 100% recycled plastic lumber slats that are easy to maintain and clean complete the finished appearance. An optional Foot operated ped

AVAILABLE RECYCLED PLASTIC LUMBER COLOURS















PRODUCT SPECIFICATIONS

100% Recycled Plastic Slats

This product will not rot, splinter, or warp reducing maintenance costs over the life of the

Colours Available: Black, Grey, Redwood, Sand, Walnut

√ishbane

site furnishings

10 YEAR LIMITED WARRANTY

Durable Powder Coated Cast Aluminum Frame

Standard Colours: Brown Slate, Victor Ridge II, Nordic Lichen, Timeless Rust, Grey Gold, Textured Silver, Precious Sand, Groovy Red, Black Textured, Earth Clay, Noble Bronze, Modern Khaki, Flame Red, Pastel Orange, Signal Violet, Traffic Yellow, Ultramarine Blue, Water Blue, Yellow Green

Long Lasting Stainless Steel Hardware Lockable front unloading doors with keys Easy to clean open bottom design

CUSTOMIZED SOLUTIONS

Custom Powder Coating (Setup Charges May Apply) Flush Mount Locking Door Latch **Bottle and Can Recycler** Side Ashtray Foot Pedals on One or Both Sides **Double Flap Doors Customized Labels** INST-1 Stainless steel bolt down kit

PRODUCT DIMENSIONS

Total Height Width Depth Capacity Weight

42 inches / 1067mm 40.5 inches / 1029mm 22 inches / 559mm 60 Gal / 227L 190 lbs / 86 kg

RECYCLED CONTENT

90% RECYCLED CONTENT BY WEIGHT 100% RECYCLABLE





Wishbone Ltd. provides an extended 10 year limited warranty from the date



MODENA CURVED TOP

Model Number: MCTRS-58







DESIGNER NOTES

Functional and attractive in any setting, the Modena Curved Top Triple Recycling Station is packed with features and benefits. This recycling station offers a three stream combination of bottle, can, paper and/or waste options. A variety of door and slot configurations mean that this unit can be customized to suit any waste or recycling application. The configuration can also be made to be interchangeable and customized with cast lettering if required. We feature an open bottom design making is easy to clean inside the unit as well the ground under the unit when the catch basins are removed. The all-aluminum frame minimizes corrosion while the curved top prevents water from pooling. Flush mounted 100% recycled plastic lumber slats that are easy to maintain and clean complete the finished appearance. An optional Foot operated pedal is also available giving it a hands free option for loading.

AVAILABLE RECYCLED PLASTIC LUMBER COLOURS











Redwood Sand

Walnut



PRODUCT SPECIFICATIONS

100% Recycled Plastic Slats

This product will not rot, splinter, or warp reducing maintenance costs over the life of the

Colours Available: Black, Grey, Redwood, Sand, Walnut

10 YEAR LIMITED WARRANTY

Durable Powder Coated Cast Aluminum Frame

Standard Colours: Brown Slate, Victor Ridge II, Nordic Lichen, Timeless Rust, Grey Gold, Textured Silver, Precious Sand, Groovy Red, Black Textured, Earth Clay, Noble Bronze, Modern Khaki, Flame Red, Pastel Orange, Signal Violet, Traffic Yellow, Ultramarine Blue, Water Blue, Yellow Green

Long Lasting Stainless Steel Hardware Lockable front unloading doors with keys

CUSTOMIZED SOLUTIONS

Custom Powder Coating (Setup Charges May Apply) Flush Mount Locking Door Latch **Bottle and Can Recycler** Side Ashtray Foot Pedals on One or Both Sides **Tripple Flap Doors Customized Labels** INST-1 Stainless Steel Bolt Down Kit

PRODUCT DIMENSIONS

Total Height Width Depth Capacity Weight

42.5 inches / 1080mm 21 inches / 533mm 60.5 inches / 1537mm 90 Gal / 341L 270 lbs / 122 kg

RECYCLED CONTENT

90% RECYCLED CONTENT BY WEIGHT 100% RECYCLABLE





Wishbone Ltd. provides an extended 10 year limited warranty from the date



PIPELINE WASTE RECEPTACLE

Model Number: PLTR-27







DESIGNER NOTES

For those looking for a budget-friendly solution for waste containment, the Wishbone Pipeline waste receptacle is an ideal design. The primary cost in making a receptacle is the material that goes into its construction. This simple design focuses on reducing these costs while maintaining reasonable capacities. How did we do this? While most liners in waste receptacles sit several inches above the ground taking away valuable space, the Wishbone Pipeline waste receptacle's aluminum liner sits directly on the ground. As a result, we save on costs which get passed on to the customer. The reduced height makes it easier for the removal of garbage bags and maintenance and while this receptacle style maximizes capacity the design keeps the visual impact on the streetscape minimized.

AVAILABLE RECYCLED PLASTIC LUMBER COLOURS











Black

Grey

Redwood Sand







PRODUCT SPECIFICATIONS

100% Recycled Plastic Slats

This product will not rot, splinter, or warp reducing maintenance costs over the life of the

Colours Available: Black, Grey, Redwood, Sand, Walnut

Super Durable Powder Coated Aluminium Frame

Standard Colours: Brown Slate, Victor Ridge II, Nordic Lichen, Timeless Rust, Grey Gold, Textured Silver, Precious Sand, Groovy Red, Black Textured, Earth Clay, Noble Bronze, Modern Khaki, Flame Red, Pastel Orange, Signal Violet, Traffic Yellow, Ultramarine Blue, Water Blue,

Long Lasting Stainless Steel Hardware Heavy Duty Aluminum Liner With Drain Holes

CUSTOMIZED SOLUTIONS

Custom Powder Coating (Setup Charges May Apply) Recycled Plastic Lid with 9" Opening Bottle and Can Recycler Side Ashtray INST-1 Stainless steel bolt down kit

PRODUCT DIMENSIONS

Capacity

Height 26.5 inches / 749 mm Diameter | 22.5 inches / 572 mm Weight | 70 lbs / 32 kg 27 US Gal / 102 L

RECYCLED CONTENT

85% RECYCLED CONTENT BY WEIGHT **100% RECYCLABLE**





Wishbone Ltd. provides an extended 10 year limited warranty from the date



SKYLINE WASTE RECEPTACLE

Model Number: SLTR-24







DESIGNER NOTES

With clean lines and architectural sensibility on display, this unit was designed to match the Skyline Series of benches. This solid top design allows access from all four sides, but still restricts the size and type of waste going into the unit. The water deflecting plate above the opening prevents water-filled garbage bags and makes it difficult for birds like crows or ravens to access. The built-in recessed handle lock and convenient side opening translate into easy cleaning and maintenance. A great addition to any park or city sidewalk.

AVAILABLE RECYCLED PLASTIC LUMBER COLOURS











die, neuwe



Wishbone Ltd. provides an extended 10 year limited warranty from the date of invoice.

1.866.626.0476 sales@wishboneltd.com



Visit us online at www.Wishboneltd.com

PRODUCT SPECIFICATIONS

100% Recycled Plastic Slats

This product will not rot, splinter, or warp reducing maintenance costs over the life of the product.

Colours Available: Black, Grey, Redwood, Sand, Walnut

Durable Powder Coated Aluminum Frame

Wishbane 4 4 1

site furnishings

Standard colours: Standard Colours: Brown Slate, Victor Ridge II, Nordic Lichen, Timeless Rust, Grey Gold, Textured Silver, Precious Sand, Groovy Red, Black Textured, Earth Clay, Noble Bronze, Modern Khaki, Flame Red, Pastel Orange, Signal Violet, Traffic Yellow, Ultramarine Blue, Water Blue, Yellow Green

Long Lasting Stainless Steel Hardware

Locking Door

Easy Clean and Accessible Side Opening Design Heavy Duty Aluminum Liner With Drain Holes Surface Mount

CUSTOMIZED SOLUTIONS

Custom Powder Coating (Setup Charges May Apply)

Stainless Steel Frame Construction

Bottle and Can Recycler

Urbain Cigarette Receptacle

INST-1 Stainless Steel Bolt Down Kit

PRODUCT DIMENSIONS

Total Height
Width
Depth
Capacity
Weight

39 inches / 991mm 24 inches / 610mm 24 inches / 610mm 30 Gal / 113 L 120 lbs / 55kg

RECYCLED CONTENT

49% RECYCLED CONTENT BY WEIGHT 100% RECYCLABLE



TENAJ WASTE RECEPTACLE

Model Number: TJTR-24









DESIGNER NOTES

The TENAJ waste receptacle was created to compliment our very popular TENAJ park benches and bike racks. The futuristic curved design captures the same look and feel of the series but does not compromise the functionality of the receptacle. The front loading door was the challenge and our design team as always came up with a very innovative solution. Rather than have the loading door hinges on the side, they were placed on the bottom allowing the door to pull forward. The liner was then mounted on the door. As it opens it also shifts the waste forward making it easier to remove and replace the garbage bag. The front-facing overhang of the unit deflects water and makes it difficult for animals and birds to access the inside. This waste receptacle has a relatively small foot print making it ideal areas with space constraints.



PRODUCT SPECIFICATIONS

10 YEAR LIMITED WARRANTY

Durable Powder Coated Cast Aluminum Frame

Standard Colours: Brown Slate, Victor Ridge II, Nordic Lichen, Timeless Rust, Grey Gold, Textured Silver, Precious Sand, Groovy Red, Black Textured, Earth Clay, Noble Bronze, Modern Khaki, Flame Red, Pastel Orange, Signal Violet, Traffic Yellow, Ultramarine Blue, Water Blue, Yellow Green

Pull Forward Locking Front Door

Heavy Duty Aluminum Liner Secured to the Loading Door

CUSTOMIZED SOLUTIONS

Custom Powder Coating (Setup Charges May Apply)

Bottle and Can Recycler

Urbain Cigarette Receptacle

INST-1 Stainless steel bolt down kit

PRODUCT DIMENSIONS

Total Height
Width
Depth
Capacity
Weight

44 inches / 1118mm 23.5 inches / 597mm 26 inches / 660mm 24 US gal / 94 L 115lbs / 52 kg

RECYCLED CONTENT

80% RECYCLED CONTENT BY WEIGHT 100% RECYCLABLE





Wishbone Ltd. provides an extended 10 year limited warranty from the date of invoice



TURISNO WASTE RECEPTACLE

Model Number: TOTR-30







DESIGNER NOTES

The Turisno Waste Receptacle is functional artwork at its best. This modern, all-metal, pedestal style design closely matches the Turisno Park Bench. The 6" opening limits local household waste and a locking front door mechanism provides convenience for maintenance people. The curved top is both aesthetic and purposeful by deflecting water away from the interior of the unit. The front, back, and side panels of are removable and uniquely customizable with individual colour powder coating or advertising. This feature also makes it easy to replace worn or damaged panels. Available with or without a foot pedal mechanism.



PRODUCT SPECIFICATIONS

Durable Powder Coated Aluminum Frame Standard Colours: Brown Slate, Victor Ridge II, Nordic Lichen, Timeless Rust, Grey Gold, Textured Silver, Precious Sand, Groovy Red, Black Textured, Earth Clay, Noble Bronze, Modern Khaki, Flame Red, Pastel Orange, Signal Violet, Traffic Yellow, Ultramarine Blue, Water Blue, Yellow Green

Panels are removable for custom painting or advertising Long Lasting Stainless Steel Hardware Locking Door

Easy Clean and Accessible Front Opening Design Heavy Duty Aluminum Liner With Drain Holes

CUSTOMIZED SOLUTIONS

Custom Powder Coating (Setup Charges May Apply)

Stainless Steel Frame Construction TOTR-30ss

Bottle and Can Recycler

Urbain Cigarette Receptacle

INST-1 Stainless Steel Bolt Down Kit

PRODUCT DIMENSIONS

Total Height
Width
Depth
Capacity
Weight

41 inches / 1041mm 22.5 inches / 572mm 30.5 inches / 775mm 30 Gal / 113 L 60 lbs / 27kg

RECYCLED CONTENT

< 10% RECYCLED CONTENT BY WEIGHT 100% RECYCLABLE





Wishbone Ltd. provides an extended 10 year limited warranty from the date of invoice



URBAN FORM EASY ACCESS WASTE RECEPTACLE

Model Number: UFEATR-30



DESIGNER NOTES

Class-leading design combined with affordability and functionality make the Urban Form Waste Receptacle a must-have to enhance any outdoor setting. The 4 sided 8" openings allow easy access and the funnel design ensures all waste is directed towards the liner. Like the rest of the Urban Form Series, the horizontal lumber orientation and minimalist look match well with modern architectural elements. Innovative features such as the keyless hidden door latch system make emptying and cleaning a breeze for any maintenance worker. Minimal fasteners and clever design mean that the recycled plastic boards can be easily replaced if damaged. The solid top design helps deter locals from emptying their household waste and keeps out water and critters.

AVAILABLE RECYCLED PLASTIC LUMBER COLOURS





PRODUCT SPECIFICATIONS

Perma-Deck T&G Recycled Plastic Slats

This product will not rot, splinter, or warp reducing maintenance costs over the life of the

Colours Available: Black, Grey, Redwood, Sand, Walnut

Durable Powder Coated Aluminum Frame

Standard Colours: Brown Slate, Victor Ridge II, Nordic Lichen, Timeless Rust, Grey Gold, Textured Silver, Precious Sand, Groovy Red, Black Textured, Earth Clay, Noble Bronze, Modern Khaki, Flame Red, Pastel Orange, Signal Violet, Traffic Yellow, Ultramarine Blue, Water Blue, Yellow Green

Hidden Door Latch

Long Lasting Stainless Steel Hardware Heavy Duty Aluminum Liner With Drain Holes Surface Mount

CUSTOMIZED SOLUTIONS

Custom Powder Coating (Setup Charges May Apply) Bottle and Can Recycler Urbain Cigarette Receptacle INST-1 Stainless Steel Bolt Down Kit

PRODUCT DIMENSIONS

Total Height
Width
Depth
Capacity
Weight

42 inches / 1067mm 24 inches / 610mm 24.5 inches / 622mm 36 Gal / 136L 145lbs / 66kg

RECYCLED CONTENT

50% RECYCLED CONTENT BY WEIGHT 100% RECYCLABLE





Wishbone Ltd. provides an extended 10 year limited warranty from the date of invoice



URBAN FORM WASTE RECEPTACLE

Model Number: UFTR-30







DESIGNER NOTES

Class-leading design combined with affordability and functionality make the Urban Form Waste Receptacle a must-have to enhance any outdoor setting. Like the rest of the Urban Form Series, the horizontal lumber orientation and minimalist look match well with modern architectural elements. Innovative features such as the keyless hidden door latch system make emptying and cleaning a breeze for any maintenance worker. Minimal fasteners and clever design mean that the recycled plastic boards can be easily replaced if damaged. The 8" opening helps deter locals from emptying their household waste and keeps out water and critters. Available with or without a foot operated pedal.

AVAILABLE RECYCLED PLASTIC LUMBER COLOURS













PRODUCT SPECIFICATIONS

Perma-Deck T&G Recycled Plastic Slats

This product will not rot, splinter, or warp reducing maintenance costs over the life of the

Colours Available: Black, Grey, Redwood, Sand, Walnut

Durable Powder Coated Aluminum Frame

Standard Colours: Brown Slate, Victor Ridge II, Nordic Lichen, Timeless Rust, Grey Gold, Textured Silver, Precious Sand, Groovy Red, Black Textured, Earth Clay, Noble Bronze, Modern Khaki, Flame Red, Pastel Orange, Signal Violet, Traffic Yellow, Ultramarine Blue, Water Blue, Yellow Green

Hidden Door Latch

Long Lasting Stainless Steel Hardware Heavy Duty Aluminum Liner With Drain Holes Surface Mount

CUSTOMIZED SOLUTIONS

Custom Powder Coating (Setup Charges May Apply) MFT-1 Foot pedal mechanism (to open and close folding front loading door) **Bottle and Can Recycler** Urbain Cigarette Receptacle INST-1 Stainless Steel Bolt Down Kit

PRODUCT DIMENSIONS

Total Height: 42.5 inches / 107 cm Total Depth: 23.5 inches / 60 cm Length: 20.5 inches / 52 cm Capacity: 36 US Gal / 137 L Weight: 155 lbs / 70.5 kg

RECYCLED CONTENT

55% RECYCLED CONTENT BY WEIGHT **100% RECYCLABLE**





Wishbone Ltd. provides an extended 10 year limited warranty from the date



URBAN FORM SLIM LINE **WASTE RECEPTACLE**

Model Number: UFSLTR-21









DESIGNER NOTES

The attractive and unobtrusive and Urban Form Slim Line waste receptacle is the smaller brother of the standard and large capacity Urban Form receptacles. Its relatively tiny footprint takes up significantly less space along crowded streetscapes than typical square, rectangular, or circular units. Like the rest of the Urban Form Series, the horizontal lumber orientation and minimalist look match well with modern architectural elements. A keyless hidden door latch on the front door and removable liner makes servicing quick and simple for maintenance workers. The open-bottom design allows the ground under and around the unit to be easy cleaned or powerwashed. Minimal fasteners and a unique lumber-in-channel design makes replacement of boards very manageable. The 8" opening and solid top helps deter locals from emptying their household waste and also keeps out water and critters. Available with or without a foot operated pedal.

AVAILABLE RECYCLED PLASTIC LUMBER COLOURS

















PRODUCT SPECIFICATIONS

Perma-Deck T&G Recycled Plastic Slats

This product will not rot, splinter, or warp reducing maintenance costs over the life of the product.

Colours Available: Black, Grey, Redwood, Sand, Walnut

Durable Powder Coated Aluminum Frame

Standard Colours: Brown Slate, Victor Ridge II, Nordic Lichen, Timeless Rust, Grey Gold, Textured Silver, Precious Sand, Groovy Red, Black Textured, Earth Clay, Noble Bronze, Modern Khaki, Flame Red, Pastel Orange, Signal Violet, Traffic Yellow, Ultramarine Blue, Water Blue, Yellow Green

Easy Clean and Accessible Opening Front Door Design Hidden Door Latch

Long Lasting Stainless Steel Hardware Heavy Duty Aluminum Liner With Drain Holes Surface Mount

CUSTOMIZED SOLUTIONS

Custom Powder Coating (Setup Charges May Apply) Lockable Front Door

All Metal Design With Removable Front and Rear Panels Customizable Ends With Ability to Router in Graphics **Bottle and Can Recycler**

Urbain Cigarette Receptacle

INST-1 Stainless Steel Bolt Down Kit

PRODUCT DIMENSIONS

Total Height Width Depth Capacity Weight

42 inches / 1067mm 16.5 inches / 419mm 24.5 inches / 622mm 21 Gal / 79L 125lbs / 57kg

RECYCLED CONTENT

58% RECYCLED CONTENT BY WEIGHT 100% RECYCLABLE





Wishbone Ltd. provides an extended 10 year limited warranty from the date



URBAN FORM LARGE CAPACITY WASTE RECEPTACLE

Model Number: UFTR-55



Foot pecal snewn is optional



PRODUCT SPECIFICATIONS

Perma-Deck T&G Recycled Plastic Slats

This product will not rot, splinter, or warp reducing maintenance costs over the life of the

Colours Available: Black, Grey, Redwood, Sand, Walnut

Durable Powder Coated Aluminum Frame

Standard Colours: Brown Slate, Victor Ridge II, Nordic Lichen, Timeless Rust, Grey Gold, Textured Silver, Precious Sand, Groovy Red, Black Textured, Earth Clay, Noble Bronze, Modern Khaki, Flame Red, Pastel Orange, Signal Violet, Traffic Yellow, Ultramarine Blue, Water Blue, Yellow Green

Hidden Door Latch

Long Lasting Stainless Steel Hardware Heavy Duty Aluminum Liner With Drain Holes Surface Mount





DESIGNER NOTES

Class-leading design combined with affordability, functionality and now large capacity make this Waste Receptacle a must-have in circumstances where there is need for increased waste collection. The 55 gallon capacity allows for increased volume while saving time and money in handling the bags less frequently. Like the rest of the Urban Form Series, the horizontal lumber orientation and minimalist look match well with modern architectural elements. Innovative features such as the keyless hidden door latch system make emptying and cleaning a breeze for any maintenance worker. Minimal fasteners and clever design mean that the recycled plastic boards can be easily replaced if damaged. The 8" opening helps deter locals from emptying their household waste and keeps out water and critters. Available with or without a foot operated pedal.

AVAILABLE RECYCLED PLASTIC LUMBER COLOURS











Walnut

CUSTOMIZED SOLUTIONS

Custom Powder Coating (Setup Charges May Apply) All Metal Sides

 $MFT\text{-}1\ \text{Foot pedal mechanism to open and close folding front loading door}$

Bottle and Can Recycler

Side Ashtray

INST-1 Stainless Steel Bolt Down Kit

PRODUCT DIMENSIONS

Total Height Width Depth Capacity Weight

48 inches / 1219mm 26 1/4 inches / 667mm 26 1/4 inches / 667mm 55 Gal / 208L 200lbs / 91kg

RECYCLED CONTENT

70% RECYCLED CONTENT BY WEIGHT **100% RECYCLABLE**





Wishbone Ltd. provides an extended 10 year limited warranty from the date



URBAN FORM ALL ALUMINUM LARGE CAPACITYWASTE RECEPTACLE

Model Number: UFTR-55-AL







DESIGNER NOTES

This all-metal waste receptacle is the sibling to the Urban Form Large Capacity Waste Receptacle. Lighter in weight, this modern industrial version is built with metal sides. The metal can be customized. Wrap with graphics or customize with logos or descriptions on one or all sides. Innovative features such as the keyless hidden door latch system make emptying and cleaning a breeze for any maintenance worker. The 8" opening helps deter locals from emptying their household waste and keeps out water and critters. Go hands-free! This receptacle can be made with or without a foot operated pedal, giving the client a more hygienic option to garbage disposal.



PRODUCT SPECIFICATIONS

Durable Powder Coated Aluminum Frame

Standard Colours: Brown Slate, Victor Ridge II, Nordic Lichen, Timeless Rust, Grey Gold, Textured Silver, Precious Sand, Groovy Red, Black Textured, Earth Clay, Noble Bronze, Modern Khaki, Flame Red, Pastel Orange, Signal Violet, Traffic Yellow, Ultramarine Blue, Water Blue, Yellow Green

Hidden foot latch for front opening door Long Lasting Stainless Steel Hardware Easy Clean and Accessible Front Opening Design Heavy Duty Aluminum Liner With Drain Holes Surface Mount

CUSTOMIZED SOLUTIONS

Custom Powder Coating (Setup Charges May Apply)

MFT-1 Foot pedal mechanism to open and close folding front loading door Locking Door

Bottle and Can Recycler

Side Ashtray

INST-1 Stainless Steel Bolt Down Kit

PRODUCT DIMENSIONS

Total Height
Width
Depth
Capacity
Weight

47 5/8 inches / 1214 mm 26 1/4 inches / 667mm 26 1/4 inches / 667mm 55 Gal / 208 L 100lbs / 45kg

RECYCLED CONTENT

< 10% RECYCLED CONTENT BY WEIGHT 100% RECYCLABLE





Wishbone Ltd. provides an extended 10 year limited warranty from the date of invoice.



URBAN FORM TWO STREAM **RECYCLING STATION**

Model Number: UFRS-44









DESIGNER NOTES

This unit is essentially a two stream version of our popular Urban Form Waste Receptacle. The clean, minimalist look of the Urban Form family of products matches well with contemporary architecture and design. The non-removable solid top design and 8" openings restrict the size of the materials going into the unit such as household waste and also keeps out water and critters. An open-bottom design makes is easy to clean inside the unit as well the ground underneath when the liners are removed. Minimal fasteners and clever lumber-in-channel design mean that the recycled plastic boards can be easily replaced if damaged. The unit can be customized to suit any combination of waste streams (general waste, bottle, can, paper etc.) and labeling can be in the form of decals, caste lettering on the loading doors or custom routering of words in the recycled plastic. Important also to the design is the careful consideration given to the folks using it and the folks charged with the responsibility of maintaining and cleaning. No one likes touching the loading door. How about hands free operation with the use of a foot pedal? This can be ordered as an option. Keys are always getting lost or locks are getting busted. It can be ordered with an option keyless entry system that makes emptying and cleaning a breeze. "Where did you put those keys?"

AVAILABLE RECYCLED PLASTIC LUMBER COLOURS











Black Grey

Redwood Sand

Walnut



PRODUCT SPECIFICATIONS

100% Recycled Plastic Slats

This product will not rot, splinter, or warp reducing maintenance costs over the life of the product.

Colours Available: Black, Green, Grey, Redwood, Sand, Walnut

Durable Powder Coated Aluminum Frame Standard Colours: Brown Slate, Victor Ridge II, Nordic Lichen, Timeless Rust, Grey Gold, Textured Silver, Precious Sand, Groovy Red, Black Textured, Earth Clay, Noble Bronze, Modern Khaki, Flame Red, Pastel Orange, Signal Violet, Traffic Yellow, Ultramarine Blue, Water Blue, Yel-

Long Lasting Stainless Steel Hardware Lockable front unloading doors with keys Easy to clean open bottom design Surface Mount

CUSTOMIZED SOLUTIONS

Custom Powder Coating(Setup Charges May Apply)

Keyless Entry with Hidden Door Latch

Bottle and Can Recycler

Side Ashtray

Foot Pedals on One or Both Sides

Fixed or Flap Loading Doors or Combination of Both

Customized Labels

INST-1 Stainless Steel Bolt Down Kit

PRODUCT DIMENSIONS

Total Height: 42 inches /107 cm Total Depth: 23.5 inches / 60 cm Length: 44.5 inches / 114 cm Capacity: 60 US Gal / 227 L Weight: 206 lbs / 93.5kg

RECYCLED CONTENT

69% RECYCLED CONTENT BY WEIGHT **100% RECYCLABLE**





Wishbone Ltd. provides an extended 10 year limited warranty from the date



WRAP 45 WASTE RECEPTACLE

Model Number: WP-45s







DESIGNER NOTES

*45 Gallon drum not included

The Wrap 45 is designed to fit around metal 45 gallon drums in Canada and 55 gallon drums in the US. It's an ingenious solution to the typical 45/55 gallon drum issues of rusting, tipping, cumbersome trash removal, gathering rain water and being a target for excessive local household waste. Its exclusive design secures the bin off the ground with a band that wraps around the circumference of the drum. A hinge-and-pin system enables the bin to swing securely forward for ease of trash removal.

The cap prevents rain and local household waste from entering the bin and can be custom welded at different heights depending on the application. The pole itself can be made as high as necessary and can even incorporate wayfinding signage or LED lighting. Available as a surface mount or direct burial. Don't forget to add a bottle and can recycler to divert bottle and cans from the waste stream! Lots of folks will be happy you did.



PRODUCT SPECIFICATIONS

Durable Powder Coated Aluminum Frame

Standard Colours: Brown Slate, Victor Ridge II, Nordic Lichen, Timeless Rust, Grey Gold, Textured Silver, Precious Sand, Groovy Red, Black Textured, Earth Clay, Noble Bronze, Modern Khaki, Flame Red, Pastel Orange, Signal Violet, Traffic Yellow, Ultramarine Blue, Water Blue, Yellow Green

Easy to use mounting bracket for securing optional 45 gallon drum

Hinged section can be locked Long Lasting Stainless Steel Hardware Solid and Secured Cast Aluminum Lid Height can be specified prior to manufacture.

CUSTOMIZED SOLUTIONS

Custom Powder Coating

(Setup Charges May Apply)

Direct Burial option WP-45db

Post height up to 8ft for mounting way-finder signs or LED lighting

Custom heights can be made on both the base plate holding the drum and the lid

Optional Side Mounted Bottle and Can Recycler (BCRSS-10R) Optional Side Mounted Cigarette Receptacle (101411) INST-15 Stainless steel bolt down kit

PRODUCT DIMENSIONS

Height Top of Lid Diameter of the Lid Base Plate Weight

52.5 inches / 1334 mm 28.5 inches / 724 mm 8in x 8in / 203mm x 203mm 53 lbs / 24kg

RECYCLED CONTENT

20% RECYCLED CONTENT BY WEIGHT 100% RECYCLABLE





Wishbone Ltd. provides an extended 10 year limited warranty from the date of invoice



WEBER WASTE RECEPTACLE

Model Number: WB-50L



PRODUCT SPECIFICATIONS

13 Gal/50 Litre capacity
UV Stabilized HD Polyethylene
Wall or pole mounting options
Standard Colours- Green, Orange and Charcoal
Locking lid design with key
Galvanized metal parts
Can be easily emptied hygienically



CUSTOMIZED SOLUTIONS

Help Recycle the bottles and can that end up in the waste

Bottle and can recycler allows easy access for those looking to get access to the bottles and cans.

Model # BCRSS-6R Shorter Design to fit the Weber Bin Long Lasting Low maintenance Stainless SteelCustom logo option



Bottle & Can Recycler Option Model # BCRSS-6R Shorter Design to fit

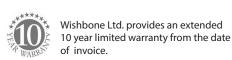
PRODUCT DIMENSIONS

Total Height Depth Capacity Weight 29 inches / 610mm 10 inches / 248mm 13 Gal /50 L 9 lbs / 4 kg

RECYCLED CONTENT

100% RECYCLABLE







WEST END WASTE RECEPTACLE

Model Number: WETR-23





DESIGNER NOTES

The West End Waste Receptacle improves on a traditional round design and adds several functional features. The recycled plastic lumber slats provide years of maintenance free use. The locking side door and galvanized steel liner make regular cleaning & maintenance as simple as possible. The opening at the top can be custom-sized to any diameter based on the desired application. This straightforward model works well alongside many different styles of benches and picnic tables. Don't forget to add a bottle and can recycler to divert bottle and cans from the waste stream! Lots of folks will be happy you did.

AVAILABLE RECYCLED PLASTIC LUMBER COLOURS















100% Recycled Plastic Slats

This product will not rot, splinter, or warp reducing maintenance costs over the life of the

Colours Available: Black, Green, Grey, Redwood, Sand, Walnut

10 YEAR LIMITED WARRANTY

Durable "Slick Coated" Steel Frame Available in 14 Standard Colours

Long Lasting Stainless Steel Hardware Top Load Design With Custom Hole Size Option Side Opening With Locking Option **Aluminum Liner** Easy to Clean Inside Design Surface Mount

CUSTOMIZED SOLUTIONS

Custom Powder Coating (Setup Charges May Apply) Galvanized Frame **Bottle and Can Recycler Urbain Cigarette Receptacle** Stainless steel bolt down kit

PRODUCT DIMENSIONS

Total Height Width Depth Capacity Weight

31 inches / 787mm 25 inches / 635mm 25 inches / 635mm 20.5 Gal / 75 L 225 lbs / 102 kg

RECYCLED CONTENT

48% RECYCLED CONTENT BY WEIGHT 100% RECYCLABLE





Wishbone Ltd. provides an extended 10 year limited warranty from the date





Designer Notes

The Urban Form square post ashtray is the perfect addition to any urban space with a designated smoking area. This modern and subtle ashtray stands at over 3 feet tall and features a hinged lid that hides a large capacity cannister, making cleaning less frequent. The ashtray is designed for easy removal of butts and ashes, which can be quickly and easily discarded before the cannister is slid back into place. With a lockable access lid that is vandal resistant, this ashtray ensures that your smoking area stays clean and tidy for all to enjoy.

Material Specifications

Marine Grade Aluminum Frame Stainless Steel Hardware Super Durable Powder Coating

Recycled Content

Recycled Content by Weight: 0% 100% Recyclable

Customized Solutions

Custom Powder Coating (Setup Charges May Apply) Can Customize Height to 42" Custom Branding on the Post

Product Dimensions

Height: 42 inches / 107 cm Depth: 3 inches / 8 cm Width Post: 3 inches / 8 cm Width Base: 6 inches / 16 cm

Weight: 13 lbs / 6 kg

Standard Powdercoat Colours



#210-27090 Gloucester Way | Langley, BC CANADA V4W 3Y5 furnishings 1.866.626.0476 sales@wishboneltd.com

JOHN REGULAR OUTHOUSE BUILDING

Model Number: PTR-6 (Regular)





DESIGNER NOTES

The "John" Regular Outhouse is a building that was designed at the request of parks departments and addresses many of the issues typically associated with outdoor latrine buildings in semi-remote locations. These include transportation and handling, assembly, and the use of materials that require minimal if no maintenance over several years in a wide range of diverse environments. The "John" meets and exceeds these expectations while providing a very comfortable and memorable user experience. Strategically designed as a modular system the individual components can be easily carried into semi remote locations and be put together with minimal tools at a fraction of the traditional wood and concrete alternatives. The building is made from sturdy lite weight powder coated aluminum components making it resistant to corrosion. The tongue-in-groove recycled plastic lumber slats will not rot or take in moisture and can be sprayed with bleach or disinfectant without damage. After cleaning, excess water simply drains out the sides from the raised walls. They fit seamlessly into channels with only a few hidden fasteners also making the unit theft and tamper proof. Lack of lighting normally associated with these types of structures has also been addressed with a translucent one-piece roof. While providing lots of light it does not compromise it strength acting as an effective barrier against sun, wind and rain. The one piece roof structure caps the entire unit providing ample protection from the elements and locks the whole structure together making it extremely solid.

AVAILABLE RECYCLED PLASTIC LUMBER COLOURS





PRODUCT SPECIFICATIONS

100% Recycled Plastic Tongue and Groove Planks

Made from post-consumer and post-industrial waste plastic, the material is ecologically friendly and attractive. For this application the boards provide maximum durability with minimal maintenance required over their lifespan. Boards will not split or warp, and will not absorb moisture, making them easy to clean with disinfectants, and in turn, keep germs and odors under control.

Colours Available: Sand, Gray, Walnut, Redwood, Black

Super Durable Powder Coated Cast Aluminum Frames

Standard Colours: Brown Slate, Victor Ridge II, Nordic Lichen, Timeless Rust, Grey Gold, Textured Silver, Precious Sand, Groovy Red, Black Textured, Earth Clay, Noble Bronze, Modern Khaki

Long Lasting Stainless Steel Hardware

Heavy Duty Door Hinge Hardware

Super Durable UV stabilized "Suntuff" Polycarbonate Roof

Adjustable Aluminum Vent Stack Support

Easy assembly for 2 people in less than 2 hours

Shipping Dimensions

Ships unassembled on 84"L x 48"W x 28"H Pallet 860 lbs

CUSTOMIZED SOLUTIONS

Custom Powder Coating (Setup Charges May Apply)
Toilet, urinal, toilet paper dispenser, sanitizer dispenser and vent stack

are not included. They can be provided if requested.

Corner Urinal in White Model #WCU-14

All Aluminum Floor, (ALF-S)

Waterless Toilet System by Toilet Tech. Find out more https://www.ToiletTech.com INST- 3.75 Stainless Steel Concrete Wedge Anchor Bolt Down Kit

PRODUCT DIMENSIONS

Height: 92 inches / 234 cm Depth: 55 inches / 140 cm Width: 48 inches / 122 cm Weight: 800 lbs / 363 kg

RECYCLED CONTENT

65% RECYCLED CONTENT BY WEIGHT 100% RECYCLABLE





Wishbone Ltd. provides an extended 10 year limited warranty from the date of invoice



JOHN JUMBO OUTHOUSE BUILDING

Model Number: PTR-6J (Jumbo)





DESIGNER NOTES

The "John" Jumbo Outhouse was designed at the request of some parks departments looking for an alternative to traditional wood buildings. The "Jumbo" Version, as the name implies, is a larger version of the regular version. In Canada it meets the basic requirements for wheelchair accessibility; though it does not meet ADA requirements in the US. See our Wheelchair Accessible version. The "John" addresses many of the issues typically associated with outdoor latrine buildings in semi-remote locations-transportation and handling, assembly, and the use of materials that require minimal if no maintenance over several years in a wide range of diverse environments. The "John" meets and exceeds these expectations while providing a very comfortable and memorable user experience. Strategically designed as a modular system, the individual components can be easily carried into semi-remote locations and be put together with minimal tools at a fraction of the traditional wood and concrete alternatives. The building is made from sturdy lightweight powder coated aluminum components, making it resistant to corrosion. The tongue-in-groove recycled plastic lumber slats will not rot or absorb moisture and can be sprayed with bleach or disinfectant without damage. After cleaning, excess water simply drains out the sides from the raised walls. They fit seamlessly into channels with only a few hidden fasteners, also making the unit theft and tamper proof. Lack of lighting normally associated with these types of structures has also been addressed with a translucent one-piece roof. It provides plenty of light but it does not compromise its strength and acts as an effective barrier against sun, wind and rain. The one-piece roof structure caps the entire unit providing ample protection from the elements and locks the whole structure together making it extremely solid. With most of the products we develop, the naming of it usually has a meaning. The name John, although seemingly quite applicable for the application, is actually named after the CEO and President of Wishbone. It is the only product, of the dozens that we have, where his name actually worked.

AVAILABLE RECYCLED PLASTIC LUMBER COLOURS





PRODUCT SPECIFICATIONS

100% Recycled Plastic Tongue and Groove Planks

Made from post-consumer and post-industrial waste plastic, the material is ecologically friendly and attractive. For this application the boards provides maximum durability with minimum maintenance required over their lifespan. Boards will not split or warp as well will not absorb moisture making them easy to clean with disinfectants, keeping germs and odors under control.

Colours Available: Sand, Gray, Walnut, Redwood, Black

Super Durable Powder Coated Cast Aluminum Frames

Standard Colours: Brown Slate, Victor Ridge II, Nordic Lichen, Timeless Rust, Grey Gold, Textured Silver, Precious Sand, Groovy Red, Black Textured, Earth Clay, Noble Bronze, Modern Khaki, Flame Red, Pastel Orange, Signal Violet, Traffic Yellow, Ultramarine Blue, Water Blue, Yellow Green

Long Lasting Stainless Steel Hardware Heavy Duty Door Hinge Hardware Super Durable UV stabilized Polycarbonate Roof Adjustable Aluminum Vent Stack Support Easy assembly for 2 people in less than 2 hours Shipping Dimensions

Ships unassembled on a 84L x 72W x 36H pallet. Total Weight 1200 lbs

CUSTOMIZED SOLUTIONS

Custom Powder Coating (Setup Charges May Apply)
Toilet, urinal, toilet paper dispenser, sanitizer dispenser and vent stack are not included. They can be provided if requested.
Corner Urinal in White Model #WCU-14
All Aluminum Floor. (ALF-J)
Waterless Toilet System by Toilet Tech. Find out more https://www.ToiletTech.com

Waterless Toilet System by Toilet Tech. Find out more https://www.ToiletTech.com INST- 3.75 Stainless Steel Concrete Wedge Anchor Bolt Down Kit

PRODUCT DIMENSIONS

Height: 96 inches / 244 cm Depth: 68 inches / 173 cm Width: 68 inches / 173 cm Weight: 1500 lbs / 680.5 kg

RECYCLED CONTENT

65% RECYCLED CONTENT BY WEIGHT 100% RECYCLABLE





Wishbone Ltd. provides an extended 10 year limited warranty from the date of invoice



JOHN WHEELCHAIR ACCESSIBLE ADA BUILDING

Model Number: PTR-80-WC





DESIGNER NOTES

The "John" Wheelchair Accessible Outhouse is a building that was designed at the request of some parks departments looking for an alternative to traditional wood buildings. The "Wheelchair Accessible" Version, as the name implies, is a larger version of our "Jumbo" version and meets the ADA requirements in the US for wheelchair accessibility.

The "John" addresses many of the issues typically associated with outdoor latrine buildings in semi-remote locations-transportation and handling, assembly, and the use of materials that require minimal if no maintenance over several years in a wide range of diverse environments. The "John" meets and exceeds these expectations while providing a very comfortable and memorable user experience. Strategically designed as a modular system, the individual components can be easily carried into semi-remote locations and be put together with minimal tools at a fraction of the traditional wood and concrete alternatives. The building is made from sturdy lightweight powder coated aluminum components, making it resistant to corrosion. The tongue-in-groove recycled plastic lumber slats will not rot or absorb moisture and can be sprayed with bleach or disinfectant without damage. After cleaning, excess water simply drains out the sides from the raised walls. They fit seamlessly into channels with only a few hidden fasteners, also making the unit theft and tamper proof. Lack of lighting normally associated with these types of structures has also been addressed with a translucent one-piece roof. It provides plenty of light but it does not compromise its strength and acts as an effective barrier against sun, wind and rain. The one-piece roof structure caps the entire unit providing ample protection from the elements and locks the whole structure together making it extremely solid. With most of the products we develop, the naming of it usually has a meaning. The name John, although seemingly quite applicable for the application, is actually named after the CEO and President of Wishbone. It is the only product, of the dozens that we have, where his name actually worked.

AVAILABLE RECYCLED PLASTIC LUMBER COLOURS





PRODUCT SPECIFICATIONS

Produit Re-Plast Recycled Plastic Tongue and Groove Planks

Made from post-consumer and post-industrial waste plastic, the material is ecologically friendly and attractive. For this application the boards provides maximum durability with minimum maintenance required over their lifespan. Boards will not split or warp as well will not absorb moisture making them easy to clean with disinfectants, keeping germs and odors under control.

Colours Available: Sand, Gray, Walnut, Redwood, Black

Super Durable Powder Coated Cast Aluminum Frames

Standard Colours: Brown Slate, Victor Ridge II, Nordic Lichen, Timeless Rust, Grey Gold, Textured Silver, Precious Sand, Groovy Red, Black Textured, Earth Clay, Noble Bronze, Modern Khaki, Flame Red, Pastel Orange, Signal Violet, Traffic Yellow, Ultramarine Blue, Water Blue, Yellow Green

Long Lasting Stainless Steel Hardware Heavy Duty Door Hinge Hardware Super Durable UV stabilized Polycarbonate Roof Adjustable Aluminum Vent Stack Support Easy assembly for 2 people in less than 2 hours

Shipping Dimensions

Ships unassembled on a 84L x 72W x 36H pallet. Total Weight 1650 lbs

CUSTOMIZED SOLUTIONS

Custom Powder Coating (Setup Charges May Apply)
Toilet, urinal, toilet paper dispenser, sanitizer dispenser and vent stack are not included. They can be provided if requested.
Corner Urinal in White Model #WCU-14
All Aluminum Floor. (ALF-WC)
Waterless Toilet System by Toilet Tech. Find out more https://www.ToiletTech.com

Waterless Toilet System by Toilet Tech. Find out more https://www.ToiletTech.com INST- 3.75 Stainless Steel Concrete Wedge Anchor Bolt Down Kit

PRODUCT DIMENSIONS

Height: 99.5 inches / 253 cm Depth: 80 inches / 204 cm Width: 68 inches / 173 cmm Weight: 1650 lbs / 748.5 kg

RECYCLED CONTENT

65% RECYCLED CONTENT BY WEIGHT 100% RECYCLABLE





Wishbone Ltd. provides an extended 10 year limited warranty from the date of invoice



THE "FOREST" REGULAR OUTHOUSE BUILDING

Model Number: FSTB-1 (Regular)





DESIGNER NOTES

The "John" Outhouse is a building that was designed at the request of parks departments and addresses many of the issues typically associated with outdoor latrine buildings in semi-remote locations. These include transportation and handling, assembly, and the use of materials that require minimal or no maintenance over several years, in a wide range of diverse environments. The "John" meets and exceeds these expectations, while providing a very comfortable and memorable user experience. Strategically designed as a modular system, the individual components can be easily carried into semi-remote locations and be put together with minimal tools at a fraction of the traditional wood and concrete alternatives. The building is made from sturdy lightweight powder coated aluminum components, making it resistant to corrosion. The tongue-in-groove recycled plastic lumber slats will not rot or absorb moisture, and can be sprayed with bleach or disinfectant without damage. After cleaning, excess water simply drains out the sides from the raised walls. They fit seamlessly into channels with only a few hidden fasteners also making the unit theft and tamper proof. Lack of lighting normally associated with these types of structures has also been addressed with a translucent one-piece roof. It provides plenty of light but it does not compromise its strength and acts as an effective barrier against sun, wind and rain. The one-piece roof structure caps the entire unit providing ample protection from the elements and locks the whole structure together making it extremely solid. With three sizes available, the "John" can provide a solution for every application and every user group. . The name John, although seemingly quite applicable for the application, is actually named after the CEO and President of Wishbone. It is the only product, of the dozens that we have, where his name actually worked.

AVAILABLE RECYCLED PLASTIC LUMBER COLOURS





PRODUCT SPECIFICATIONS

100% Recycled Plastic Tongue and Groove Boards

Made from post-consumer and post-industrial waste plastic, the material is ecologically friendly and attractive. For this application the boards provides maximum durability with minimum maintenance required over their lifespan. Boards will not split or warp as well will not absorb moisture making them easy to clean with disinfectants, keeping germs and odors under control.

Colours Available: Sand, Gray, Walnut, Redwood, Black

Durable Powder Coated Cast Aluminum Frames

Standard Colours: Brown Slate, Victor Ridge II, Nordic Lichen, Timeless Rust, Grey Gold, Textured Silver, Precious Sand, Groovy Red, Black Textured, Earth Clay, Noble Bronze, Modern Khaki, Flame Red, Pastel Orange, Signal Violet, Traffic Yellow, Ultramarine Blue, Water Blue, Yellow Green

Long Lasting Stainless Steel Hardware Heavy Duty Door Hinge Hardware Super Durable UV stabilized Polycarbonate Roof Adjustable Aluminum Vent Stack Support Easy assembly for 2 people in less than 2 hours Shipping Dimensions

Ships unassembled on a 84L x 48W x 28H pallet. Total Weight 860 lbs

CUSTOMIZED SOLUTIONS

Custom Powder Coating (Setup Charges May Apply)
Toilet, urinal, toilet paper dispenser, sanitizer dispenser and vent stack are not included. They can be provided if requested.
Corner Urinal in White Model #WCU-14
All Aluminum Floor. (ALF-S)
Waterless Toilet System by Toilet Tech. Find out more https://www.ToiletTech.com

PRODUCT DIMENSIONS

Height: 97.5 inches / 248 cm Depth: 55 inches / 140 cm Width: 48 inches / 122 cm Weight: 650 lbs / 295 kg

RECYCLED CONTENT

65% RECYCLED CONTENT BY WEIGHT 100% RECYCLABLE





Wishbone Ltd. provides an extended 10 year limited warranty from the date of invoice



FOREST REGULAR DOUBLE STALL OUTHOUSE BUILDING

Model Number: FSTB-2





The "Forest" Double Stall Outhouse was designed at the request of one of our customers asking for a building that could potentially have multiple washrooms all under one roof system, as the "John" series roof design could not allow for this. We created a slanted roof design so there could be as many toilets in a row as the space allows. To date, we have built as many as four in a row. Similar to the "John" series the "Forest" Regular Double Stall addresses many of the issues typically associated with outdoor latrine buildings in semi-remote locations. These include transportation and handling, assembly, and the use of materials that require minimal maintenance over several years in a wide range of diverse environments. The "Forest' meets and exceeds these expectations. Strategically designed as a modular system, the individual components can be easily carried into semi-remote locations and be put together with minimal tools at a fraction of the traditional wood and concrete alternatives. The building is made from sturdy lightweight powder coated aluminum components, making it resistant to corrosion. The tongue-in-groove recycled plastic lumber slats will not rot or absorb moisture and can be sprayed with bleach or disinfectant without damage. After cleaning, excess water simply drains out the sides from the raised walls. They fit seamlessly into channels with only a few hidden fasteners, also making the unit theft and tamper proof. Lack of lighting normally associated with these types of structures has also been addressed with a translucent one-piece roof. It provides plenty of light but it does not compromise its strength and acts as an effective barrier against sun, wind and rain. The one-piece roof structure caps the entire unit providing ample protection from the elements and locks the whole structure together making it extremely solid. expectations while providing a very comfortable and memorable user experience.

Although its name "Forest" seems quite natural for the application, it actually shares the name of one of the owner's grandsons.

AVAILABLE RECYCLED PLASTIC LUMBER COLOURS





PRODUCT SPECIFICATIONS

Produit Re-Plast 100% Recycled Plastic Tongue and Groove Boards

Made from post-consumer and post-industrial waste plastic, the material is ecologically friendly and attractive. For this application the boards provides maximum durability with minimum maintenance required over their lifespan. Boards will not split or warp as well will not absorb moisture making them easy to clean with disinfectants, keeping germs and odors under control.

Colours Available: Sand, Gray, Walnut, Redwood, Black

Durable Powder Coated Cast Aluminum Frames

Standard Colours: Brown Slate, Victor Ridge II, Nordic Lichen, Timeless Rust, Grey Gold, Textured Silver, Precious Sand, Groovy Red, Black Textured, Earth Clay, Noble Bronze, Modern Khaki, Flame Red, Pastel Orange, Signal Violet, Traffic Yellow, Ultramarine Blue, Water Blue, Yellow Green

Long Lasting Stainless Steel Hardware Heavy Duty Door Hinge Hardware Super Durable UV stabilized Polycarbonate Roof Adjustable Aluminum Vent Stack Support Easy assembly for 2 people in less than 3 hours

CUSTOMIZED SOLUTIONS

Custom Powder Coating (Setup Charges May Apply)
Toilet, urinal, toilet paper dispenser, sanitizer dispenser and vent stack are not included. They can be provided if requested.
Corner Urinal in White Model #WCU-14
All Aluminum Floor. (ALF-2) x 2
Waterless Toilet System by Toilet Tech. Find out more https://www.ToiletTech.com

INST- 3.75 Stainless Steel Concrete Wedge Anchor Bolt Down Kit

PRODUCT DIMENSIONS

Height: 96 inches / 244 cm Depth: 55 inches / 140 cm Width: 96 inches / 244 cm Weight: 1450 lbs / 658 kg

RECYCLED CONTENT

65% RECYCLED CONTENT BY WEIGHT 100% RECYCLABLE





Wishbone Ltd. provides an extended 10 year limited warranty from the date of invoice



FOREST JUMBO OUTHOUSE

Model Number: STB-1-J (Jumbo)





The "Forest" Outhouse was designed at the request of one of our customers asking for a building that could potentially have multiple washrooms all under one roof system, as the "John" series roof design could not allow for this. We created a slanted roof design so there could be as many toilets in a row as the space allows. The "Jumbo" Version, as the name implies, is a larger version of the regular version. In Canada it meets the basic requirements for Wheelchair accessibility, but does not meet ADA requirements in the US. See our Wheelchair Accessible version. Similar to the "John" series, the "Forest" addresses many of the issues typically associated with outdoor latrine buildings in semi-remote locations. These include transportation and handling, assembly, and the use of materials that require minimal maintenance over several years in a wide range of diverse environments. The "Forest" meets and exceeds these expectations. Strategically designed as a modular system, the individual components can be easily carried into semi-remote locations and be put together with minimal tools at a fraction of the traditional wood and concrete alternatives. The building is made from sturdy lightweight powder coated aluminum components, making it resistant to corrosion. The tongue-in-groove recycled plastic lumber slats will not rot or absorb moisture and can be sprayed with bleach or disinfectant without damage. After cleaning, excess water simply drains out the sides from the raised walls. They fit seamlessly into channels with only a few hidden fasteners, also making the unit theft and tamper proof. Lack of lighting normally associated with these types of structures has also been addressed with a translucent one-piece roof. It provides plenty of light but it does not compromise its strength and acts as an effective barrier against sun, wind and rain. The one-piece roof structure caps the entire unit providing ample protection from the elements and locks the whole structure together making it extremely solid. expectations while providing a very comfortable and memorable user experience. Although its name "Forest" seems quite natural for the application, it actually shares the name of one of the owner's grandsons.

AVAILABLE RECYCLED PLASTIC LUMBER COLOURS





PRODUCT SPECIFICATIONS

100% Recycled Plastic Tongue and Groove Boards

Made from post-consumer and post-industrial waste plastic, the material is ecologically friendly and attractive. For this application the boards provides maximum durability with minimum maintenance required over their lifespan. Boards will not split or warp as well will not absorb moisture making them easy to clean with disinfectants, keeping germs and odors under control.

Colours Available: Sand, Gray, Walnut, Redwood, Black

Durable Powder Coated Cast Aluminum Frames

Long Lasting Stainless Steel Hardware Heavy Duty Door Hinge Hardware Super Durable UV stabilized Polycarbonate Roof Adjustable Aluminum Vent Stack Support Easy assembly for 2 people in less than 2 hours

Shipping Dimensions

Ships unassembled on a 84L x 72W x 36H pallet. Total Weight 1200 lbs

CUSTOMIZED SOLUTIONS

Custom Powder Coating (Setup Charges May Apply)
Toilet, urinal, toilet paper dispenser, sanitizer dispenser and vent stack are not included. They can be provided if requested.
Corner Urinal in White Model #WCU-14
All Aluminum Floor. (ALF-S)

Waterless Toilet System by Toilet Tech. Find out more https://www.ToiletTech.com INST- 3.75 Stainless Steel Concrete Wedge Anchor Bolt Down Kit

PRODUCT DIMENSIONS

Height: 102 inches / 260 cm Depth: 68 inches / 173 cm Width: 68 inches / 173 cm Weight: 1500 lbs / 680.5 kg

RECYCLED CONTENT

65% RECYCLED CONTENT BY WEIGHT 100% RECYCLABLE





Wishbone Ltd. provides an extended 10 year limited warranty from the date of invoice



FOREST WHEELCHAIR ACCESSIBLE OUTHOUSE

Model Number: FSTB-1-WC (Wheelchair Accessible)



DESIGNER NOTES

The "Forest" Outhouse was designed at the request of one of our customers asking for a building that could potentially have multiple washrooms all under one roof system, as the "John" series roof design could not allow for this. The "Wheelchair Accessible" Version, as the name implies, is a larger version of the regular version and meets the ADA requirements in the US. We created a slanted roof design so there could be as many toilets in a row as the space allows. To date, we have built as many as four in a row. Similar to the "John" series, the "Forest" addresses many of the issues typically associated with outdoor latrine buildings in semi-remote locations. These include transportation and handling, assembly, and the use of materials that require minimal maintenance over several years in a wide range of diverse environments. The "Forest" meets and exceeds these expectations. Strategically designed as a modular system, the individual components can be easily carried into semi-remote locations and be put together with minimal tools at a fraction of the traditional wood and concrete alternatives. The building is made from sturdy lightweight powder coated aluminum components, making it resistant to corrosion. The tongue-in-groove recycled plastic lumber slats will not rot or absorb moisture and can be sprayed with bleach or disinfectant without damage. After cleaning, excess water simply drains out the sides from the raised walls. They fit seamlessly into channels with only a few hidden fasteners, also making the unit theft and tamper proof. Lack of lighting normally associated with these types of structures has also been addressed with a translucent one-piece roof. It provides plenty of light but it does not compromise its strength and acts as an effective barrier against sun, wind and rain. The one-piece roof structure caps the entire unit providing ample protection from the elements and locks the whole structure together making it extremely solid. expectations while providing a very comfortable and memorable user experience. Although its name "Forest" seems quite natural for the application, it actually shares the name of one of the owner's grandsons.

AVAILABLE RECYCLED PLASTIC LUMBER COLOURS





PRODUCT SPECIFICATIONS

Produit Re-Plast 100% Recycled Plastic Tongue and Groove Boards

Made from post-consumer and post-industrial waste plastic, the material is ecologically friendly and attractive. For this application the boards provides maximum durability with minimum maintenance required over their lifespan. Boards will not split or warp as well will not absorb moisture making them easy to clean with disinfectants, keeping germs and odors under control.

Colours Available: Sand, Gray, Walnut, Redwood, Black

Durable Powder Coated Cast Aluminum Frames

Standard Colours: Brown Slate, Victor Ridge II, Nordic Lichen, Timeless Rust, Grey Gold, Textured Silver, Precious Sand, Groovy Red, Black Textured, Earth Clay, Noble Bronze, Modern Khaki, Flame Red, Pastel Orange, Signal Violet, Traffic Yellow, Ultramarine Blue, Water Blue, Yellow Green

Long Lasting Stainless Steel Hardware Heavy Duty Door Hinge Hardware

Super Durable UV stabilized Polycarbonate Roof

Adjustable Aluminum Vent Stack Support

Easy assembly for 2 people in less than 2 hours

Shipping Dimensions

Ships unassembled on a 84L x 72W x 36H pallet. Total Weight 1650 lbs

CUSTOMIZED SOLUTIONS

Custom Powder Coating (Setup Charges May Apply)

Toilet, urinal, toilet paper dispenser, sanitizer dispenser and vent stack are not included. They can be provided if requested.

Corner Urinal in White Model #WCU-14

All Aluminum Floor, (ALF-S)

Waterless Toilet System by Toilet Tech. Find out more https://www.ToiletTech.com INST- 3.75 Stainless Steel Concrete Wedge Anchor Bolt Down Kit

PRODUCT DIMENSIONS

Height: 102 inches / 260 cm Depth: 80 inches / 204 cm Width: 68 inches / 173 cm Weight: 1650 lbs / 748.5 kg

RECYCLED CONTENT

65% RECYCLED CONTENT BY WEIGHT 100% RECYCLABLE





Wishbone Ltd. provides an extended 10 year limited warranty from the date of invoice



BESELT SELF WATERING ROUND PLANTER

Model Number: BRSW-35





DESIGNER NOTES

The Beselt Round Self Watering Planter was designed at the request of a customer looking for a planter to aesthetically compliment the other products in the Beselt family of products. It's the perfect complement, not only utilizing the low maintenance attributes of a powder coated aluminum frame but takes advantage of the recent advances in self watering technology. These types of planters have revolutionized the balance between water consumption, vibrant and healthily plantings and the efforts and time input it takes to do this, particularly in dry climates. The unique built in water reservoir stores and captures all the water that comes in and directs it to the plantings. Water consumption is minimized through evaporation now directing more than 80% to when and where its needed. The benefits also extend to labour savings. Planters in the summer months require almost daily water applications to keep the soil moist and the plants healthy. Once the root systems have been established the reservoir wicks the water up to them reducing the need for daily visits and in many cases eliminates the need for watering from weekly to even monthly depending on the rainfall in that particular area. In area's where there is heavy rainfalls not only does it store the water but the build-in overflow drain ensures the soil does not get too saturated.

Lastly, in municipal applications where the planters need to be relocated in the winter months, the entire unit can also be easily moved by forklift as there are slots in the base specifically designed for this purpose.



PRODUCT SPECIFICATIONS

Durable Powder Coated Aluminum Frame

Standard Colours: Brown Slate, Victor Ridge II, Nordic Lichen, Timeless Rust, Grey Gold, Textured Silver, Precious Sand, Groovy Red, Black Textured, Earth Clay, Noble Bronze, Modern Khaki, Flame Red, Pastel Orange, Signal Violet, Traffic Yellow, Ultramarine Blue, Water Blue, Yellow Green

SELF WATERING FEATURES

The unique bottom feeding method produces a vibrant, healthy and colourful display of plants and flowers. Saves Up to 80% reduction in water consumption Under normal growing conditions, planters only need to be filled 1-2 times a month depending on the site location. This saves you time and maintenance dollars while conserving water and dramatically reducing your carbon footprint.

Overflow drain ensures optimized watering levels

CUSTOMIZED SOLUTIONS

Larger Soil Capacity Options of 36 Gallon /137 L and 49 Gallon/187 L

PRODUCT DIMENSIONS

Height: 21.5 inches / 54 cm Depth: 35 inches / 89 cm Length: 35 inches / 89 cm Weight: 70 lbs / 32 kg

Reservoir Capacity: 25.5 US Gal / 96 L Soil Capacity: 3.9 Cubic Feet / 109 L

RECYCLED CONTENT

0% RECYCLED CONTENT BY WEIGHT 100% RECYCLABLE





Wishbone Ltd. provides an extended 10 year limited warranty from the date of invoice



BESELT SQUARE PLANTER BOX

Model Number: BSP-32-CB (Curved Base)







PRODUCT SPECIFICATIONS

Durable Powder Coated Aluminum Frame

Standard Colours: Brown Slate, Victor Ridge II, Nordic Lichen, Timeless Rust, Grey Gold, Textured Silver, Precious Sand, Groovy Red, Black Textured, Earth Clay, Noble Bronze, Modern Khaki, Flame Red, Pastel Orange, Signal Violet, Traffic Yellow, Ultramarine Blue, Water Blue, Yellow Green

CUSTOMIZED SOLUTIONS

Custom Powder Coating
(Setup Charges May Apply)
Square Base Design Detail
Removable Liner
Heavy Duty Levelers for Uneven Surfaces
Custom Sizes Up to 48" Square
Customized Branding Options on the Sides

DESIGNER NOTES

A customer approached us, asking for a planter that would coordinate well with some existing furnishings in the community. The style of this planter with the optional CURVED or SQUARE base detail draws design cues from the other products in the Beselt family. This robust all-metal design is an excellent choice for the municipal environment and has the option to be either portable or fixed with hidden bolt down brackets. A liner inside the planter can be removed in the fall once flowers finish or can be decked out for the holidays during the winter months. In an environment where the growing season is short, plants can get an early start in the greenhouse then be ready when spring has sprung for a stunning summer show of blooms. Do you want your brand or logo proudly displayed? The side plates of the planter can be customized just for you. Is there a colour that would work perfectly in your space? We've got it! Versatile, practical, and modern, this planter checks the boxes.

PRODUCT DIMENSIONS

Height: 32 inches / 82 cm Depth: 34.5 inches / 87 cm Length: 34.5 inches / 87 cm Weight: 72 lbs / 33 kg

Soil Capacity: 10.5 Cubic Feet / 296 L

RECYCLED CONTENT

0% RECYCLED CONTENT BY WEIGHT 100% RECYCLABLE





Wishbone Ltd. provides an extended 10 year limited warranty from the date of invoice



ABUNDANCE RAISED PLANTER BOX

Model Number: AP-26 (2 ft x 6 ft), AP-46 (4 ft x 6 ft)



PRODUCT SPECIFICATIONS

Perma-Deck T&G Recycled Plastic Slats

This product will not rot, splinter, or warp reducing maintenance costs over the life of the product.

Colours Available: Black, Grey, Redwood, Sand, Walnut

Long Lasting Stainless Steel Hardware

This product SHIPS UN-ASSEMBLED. Assembly takes less than 15 min and the only tool required is a cordless drill. Includes drill and driver bit.



CUSTOMIZED SOLUTIONS

Custom Powder Coating (Setup Charges May Apply) Custom sizes



PRODUCT DIMENSIONS

AP-26

Height: 13.5 inches / 34 cm Depth: 24 inches / 61 cm Length: 72 inches / 183 cm Weight: 90 lbs / 41 kg

Soil Capacity: 10.6 Cubic Feet / 299 L

DESIGNER NOTES

Enjoy an abundance of compliments as flowers explode with colour and vegetables flourish in the Abundance Raised Planter Box. This no-maintenance modern design uses recycled plastic along with an aluminum frame and stainless-steel fasteners to give you decades of use without the splinters. The equivalent of 320 plastic food and beverage containers are used in the production of each planter box so nature remains happy and plants and vegetables are protected from toxic chemicals that can leach into the soil from pressure treated lumber alternatives. The planter box ships unassembled and within 10 minutes it can be set up and ready to be used for shoots and sprouts. At the end of growing season, if necessary, the box is easy to disassemble and relocate to another location or be stored away until spring. A raised bed has never looked so good.

AP-46

Height: 13.5 inches / 34 cm Depth: 48 inches / 122 cm Length: 72 inches / 183 cm Weight: 108 lbs / 48 kg

Soil Capacity: 23.3 Cubic Feet / 656 L

AVAILABLE RECYCLED PLASTIC LUMBER COLOURS



RECYCLED CONTENT

96% RECYCLED CONTENT BY WEIGHT 100% RECYCLABLE





Wishbone Ltd. provides an extended 10 year limited warranty from the date of invoice



ROW YOUR BOAT SANDBOX/RAISED PLANTER

Model Number: HRB-9GR (Red Trim), HRB-9GG (Green Trim), HRB-9GB (Blue Trim), HRB-9GBN (Brown Trim)




PRODUCT SPECIFICATIONS

Made From 100 % Recycled Plastics

This product will not rot, splinter, or warp reducing maintenance costs over the life of the product.

20 Year LIMITED WARRANTY



CUSTOMIZED SOLUTIONS

Gifting Program (Custom Inset Bronze Plaques)

PRODUCT DIMENSIONS

Height: 12 inches / 30 cm Depth: 44 inches / 112 cm Length: 112 inches / 284 cm Weight: 331 lbs / 150 kg

Soil Capacity: 19 Cubic Feet / 540 L

DESIGNER NOTES

Climb on board and say 'ahoy' to a fun and unique NEW product from Wishbone-The Rowboat Sandbox/Raised Planter. Measuring just over 9 ft long and 3.5 ft wide, this versatile piece can be an imaginative sandbox for swashbuckling kids at a playground or daycare, or a raised planter box in a park or community garden. At just under 12" high, the eye-catching rowboat is safe for kids of all ages to climb in and set sail. With plastic lumber there is no need to worry about rot or slivers, making it ideal for play without the hassles of maintenance. The open bottom allows for water to drain easily. With four different colour combinations, this pre-assembled boat will add a bit of whimsy to a coastal setting and bring a maritime feel to any landlocked site. Good things come to those who bait! We feel we've hooked a good one with this design!

AVAILABLE RECYCLED PLASTIC LUMBER COLOURS



RECYCLED CONTENT

95% RECYCLED CONTENT BY WEIGHT 100% RECYCLABLE





Wishbone Ltd. provides an extended 10 year limited warranty from the date of invoice.



RUTHERFORD RECTANGULAR **PLANTER BENCH**

Model Number: RPL-36-1B (Single Bench), RPL-36-2B (Double Bench)







DESIGNER NOTES

Take a seat and stop to smell the flowers with the Rutherford Planter Single and Double Bench Combo. The attractive low-profile design brings beauty when the planter is full of blooms and provides a practical place for people to rest their legs and enjoy the hustle and bustle of urban life. The single and double bench option gives flexibility to the application and environment the planters will be used. Created with recycled plastic lumber on a low-maintenance powder coated aluminum frame, this design allows for the simple replacement of boards should they sustain damage. This combination is raised off the ground allowing a forklift or sling to move it when necessary. With simple modern design this combination adds pizzaz to the piazza and panache in the park!

AVAILABLE RECYCLED PLASTIC LUMBER COLOURS



Black













PRODUCT SPECIFICATIONS

Tongue & Groove Recycled Plastic Slats

This product will not rot, splinter, or warp reducing maintenance costs over the life of the

Colours Available: Black, Grey, Redwood, Sand, Walnut

Durable Powder Coated Aluminum Frame

Standard Colours: Brown Slate, Victor Ridge II, Nordic Lichen, Timeless Rust, Grey Gold, Textured Silver, Precious Sand, Groovy Red, Black Textured, Earth Clay, Noble Bronze, Modern Khaki, Flame Red, Pastel Orange, Signal Violet, Traffic Yellow, Ultramarine Blue, Water Blue,

Long Lasting Stainless Steel Hardware Drain holes

CUSTOMIZED SOLUTIONS

Custom Powder Coating (Setup Charges May Apply)

Custom sizes

Square Version with Single or Double Bench Longboard® Woodgrain Aluminum Cladding Accents.

PRODUCT DIMENSIONS

Height: 28 inches / 71 cm Seat Height: 18 inches / 46 cm

Depth Single Bench: 52.5 inches / 134 cm Depth Double Bench: 69 inches / 176 cm

Seat Depth: 16.5 inches / 42 cm Length: 72.5 inches / 184 cm

Weight Single Bench: 250 lbs / 113.5 kg Weight Double Bench: 292 lbs / 132.5 kg Soil Capacity: 20.6 Cubic Feet / 582 l

RECYCLED CONTENT

60% RECYCLED CONTENT BY WEIGHT 100% RECYCLABLE





Wishbone Ltd. provides an extended 10 year limited warranty from the date



RUTHERFORD PLANTER

Model Number: RPL-47 (Square), RPL-36 (Rectangular)





DESIGNER NOTES

Extremely functional, durable, and appealing to the eye, the Rutherford planter is a welcome addition to a street scape. Completely customizable, all we need to know what dimensions you need to suit the application and we will design and build to suit. Its built-in drain holes ensure plants are never over watered and heavy-duty optional castors could allow for moving it around if necessary. The gap between the bottom of the planter and the ground is intentional. In off season times this gap allows for equipment to easily move the planter to other locations or during winter months, get them out of the way for snow removal.

Maintenance of the planter is also a key component of the design by incorporating the lumber-in-channel design (without any fasteners). This means that component parts can be easily swapped or replaced.

Overall, the Rutherford planter design concept is very versatile and easy to maintain. We welcome your ideas and suggestions and love the challenge!

AVAILABLE RECYCLED PLASTIC LUMBER COLOURS





PRODUCT SPECIFICATIONS

Perma-Deck T&G Recycled Plastic Slats

This product will not rot, splinter, or warp reducing maintenance costs over the life of the

Colours Available: Black, Grey, Redwood, Sand, Walnut

Durable Powder Coated Aluminum Frame

Standard Colours: Brown Slate, Victor Ridge II, Nordic Lichen, Timeless Rust, Grey Gold, Textured Silver, Precious Sand, Groovy Red, Black Textured, Earth Clay, Noble Bronze, Modern Khaki, Flame Red, Pastel Orange, Signal Violet, Traffic Yellow, Ultramarine Blue, Water Blue, Yellow Green

Long Lasting Stainless Steel Hardware

Drain holes

CUSTOMIZED SOLUTIONS

Custom Powder Coating (Setup Charges May Apply) Heavy Duty Castors Making The

Heavy Duty Castors Making Them Portable

(some restrictions apply)

Custom sizes

Longboard® Woodgrain Aluminum Cladding Accents.

PRODUCT DIMENSIONS

Product Dimensions (Square)

Height: 23 inches / 59 cm Depth: 48 inches / 122 cm Length: 48 inches / 122 cm Weight: 137 lbs / 62.5 kg

Soil Capacity: 22.4 Cubic Feet / 634 L

Product Dimensions (Rectangular)

Height: 23 inches / 59 cm Depth: 36 inches / 92 cm Length: 72 inches / 183 cm Weight: 174 lbs / 79 kg

Soil Capacity: 20.6 Cubic Feet / 582 L

RECYCLED CONTENT

51% RECYCLED CONTENT BY WEIGHT 100% RECYCLABLE





Wishbone Ltd. provides an extended 10 year limited warranty from the date of invoice



URBAN FORM SELF WATERING SQUARE PLANTER

Model Number: UFSW-38S, UFSWAL-38S (All Aluminum)





DESIGNER NOTES

For communities looking to beautify an area and cut down on maintenance costs, the Urban Form self-watering planter is the answer. Designed specifically to deal with the challenges associated with typical planters, this model saves time and money through its innovative features. The Urban Form Self-Watering Planter saves up to 80% in water consumption through a unique bottom feeding method, requiring only minimal watering in normal to dry weather conditions. The built-in overflow drain ensures the water level is perfect even in heavy rains. Like the other products in the Urban Form series, the horizontal tongue-in-groove lumber design provides a finished look and also allows for easy replacement of any board by simply removing the top edge cover. The entire unit can also be easily moved by forklift due to the slots on the underside.

AVAILABLE RECYCLED PLASTIC LUMBER COLOURS



Black







Grey



PRODUCT SPECIFICATIONS

Perma-Deck T&G Recycled Plastic Slats

This product will not rot, splinter, or warp reducing maintenance costs over the life of the

Colours Available: Black, Green, Grey, Redwood, Sand, Walnut

Durable Powder Coated Aluminum Frame

Standard Colours: Brown Slate, Victor Ridge II, Nordic Lichen, Timeless Rust, Grey Gold, Textured Silver, Precious Sand, Groovy Red, Black Textured, Earth Clay, Noble Bronze, Modern Khaki, Flame Red, Pastel Orange, Signal Violet, Traffic Yellow, Ultramarine Blue, Water Blue,

Long Lasting Stainless Steel Hardware Drain holes

SELF WATERING FEATURES

The unique bottom feeding method produces a vibrant, healthy and colourful display of plants and flowers. Up to 80% reduction in water consumption Under normal growing conditions, planters only need to be filled 1-2 times a month depending on the site location. This saves you time and maintenance dollars while conserving water and dramatically reducing your carbon footprint.

Overflow drain ensures optimized watering levels

PRODUCT DIMENSIONS

Height: 27 inches / 69 cm Depth: 37.5 inches / 96 cm Length: 37.5 inches / 96 cm Weight: 251 lbs / 114 kg

Reservoir Capacity: 41.5 US Gal / 157 L Soil Capacity: 6.4 Cubic Feet / 182 L

RECYCLED CONTENT

45% RECYCLED CONTENT BY WEIGHT 100% RECYCLABLE





Wishbone Ltd. provides an extended 10 year limited warranty from the date



URBAN FORM SELF WATERING RECTANGULAR PLANTER

Model Number: UFSW-58R, UFSWAL-58R (All Aluminum)







DESIGNER NOTES

For communities looking to beautify an area and cut down on maintenance costs, the Urban Form self-watering planter is the answer. Designed specifically to deal with the challenges associated with typical planters, this model saves time and money through its innovative features. The Urban Form Self-Watering Planter saves up to 80% in water consumption through a unique bottom feeding method, requiring only minimal watering in normal to dry weather conditions. The built-in overflow drain ensures the water level is perfect even in heavy rains. Like the other products in the Urban Form series, the horizontal tongue-in-groove lumber design provides a finished look and also allows for easy replacement of any board by simply removing the top edge cover. The entire unit can also be easily moved by forklift due to the slots on the underside.

AVAILABLE RECYCLED PLASTIC LUMBER COLOURS













Redwood Sand





PRODUCT SPECIFICATIONS

Perma-Deck T&G Recycled Plastic Slats

This product will not rot, splinter, or warp reducing maintenance costs over the life of the

Colours Available: Black, Green, Grey, Redwood, Sand, Walnut

Durable Powder Coated Aluminum Frame

Standard Colours: Brown Slate, Victor Ridge II, Nordic Lichen, Timeless Rust, Grey Gold, Textured Silver, Precious Sand, Groovy Red, Black Textured, Earth Clay, Noble Bronze, Modern Khaki, Flame Red, Pastel Orange, Signal Violet, Traffic Yellow, Ultramarine Blue, Water Blue,

Long Lasting Stainless Steel Hardware Drain holes

SELF WATERING FEATURES

The unique bottom feeding method produces a vibrant, healthy and colourful display of plants and flowers. Up to 80% reduction in water consumption Under normal growing conditions, planters only need to be filled 1-2 times a month depending on the site location. This saves you time and maintenance dollars while conserving water and dramatically reducing your carbon footprint.

Overflow drain ensures optimized watering levels

PRODUCT DIMENSIONS

Total Height: 21 inches / 53 cm Total Depth: 30 inches / 76 cm Length: 58 inches / 148 cm Weight: 245 lbs / 111.5kg

Reservoir Capacity: 50.15 US Gal / 189.8 L Soil Capacity: 8.6 Cubic Feet / 244 L

RECYCLED CONTENT

45% RECYCLED CONTENT BY WEIGHT 100% RECYCLABLE





Wishbone Ltd. provides an extended 10 year limited warranty from the date



URBAN FORM SELF WATERING TAPERED PLANTER

Model Number: UFSW-54T (Shown with OPTIONAL levelers)





DESIGNER NOTES

Self Watering Planters have revolutionized the balance between water consumption, vibrant and healthily plantings and the efforts and time input it takes to do this, particularly in dry climates. The unique built in water reservoir stores and captures all the water that comes in and directs it to the plantings. Water consumption is minimized through evaporation now directing more than 80% to when and where its needed. The benefits also extend to labour savings. Planters in the summer months require almost daily water applications to keep the soil moist and the plants healthy. Once the root systems have been established the reservoir wicks the water up to them reducing the need for daily visits and in many cases eliminates the need for watering from weekly to even monthly depending on the rainfall in that particular area. In area's where there is heavy rainfalls not only does it store the water but the build-in overflow drain ensures the soil does not get too saturated. Like the other products in the Urban Form series, the horizontal 100% recycled plastic tongue-ingroove lumber provides a finished look and that also allows for easy replacement of any board by simply removing the top edge cover. This would only be necessary for maintenance as the recycled plastic lumber does not absorb moisture and will not rot due. In municipal applications where the planters need to be relocated in the winter months the entire unit can also be easily moved by forklift as there are slots in the base specifically designed for this purpose.

AVAILABLE RECYCLED PLASTIC LUMBER COLOURS



Black













PRODUCT SPECIFICATIONS

Perma-Deck T&G Recycled Plastic Slats

This product will not rot, splinter, or warp reducing maintenance costs over the life of the product.

Colours Available: Black, Green, Grey, Redwood, Sand, Walnut

Durable Powder Coated Aluminum Frame

Standard Colours: Brown Slate, Victor Ridge II, Nordic Lichen, Timeless Rust, Grey Gold, Textured Silver, Precious Sand, Groovy Red, Black Textured, Earth Clay, Noble Bronze, Modern Khaki, Flame Red, Pastel Orange, Signal Violet, Traffic Yellow, Ultramarine Blue, Water Blue, Yellow Green

Long Lasting Stainless Steel Hardware Drain holes

SELF WATERING FEATURES

The unique bottom feeding method produces a vibrant, healthy and colourful display of plants and flowers. Up to 80% reduction in water consumption Under normal growing conditions, planters only need to be filled 1-2 times a month depending on the site location. This saves you time and maintenance dollars while conserving water and dramatically reducing your carbon footprint. Overflow drain ensures optimized watering levels.

CUSTOMIZED SOLUTIONS

Longboard® Woodgrain Aluminum Cladding Accents. All Aluminum Levelers for Uneven Surfaces (UFSW-54TL)

PRODUCT DIMENSIONS

Height: 23.5 inches / 60 cm Depth: 21.5 inches / 55 cm Length: 54.5 inches / 138 cm Weight: 160 lbs / 73 kg

Reservoir Capacity: 21 US Gal / 80 L Soil Capacity: 4 Cubic Feet / 113 L

RECYCLED CONTENT

45% RECYCLED CONTENT BY WEIGHT 100% RECYCLABLE





Wishbone Ltd. provides an extended 10 year limited warranty from the date of invoice



WEST COAST PLANTER

Model Number: WCPL-22







DESIGNER NOTES

Over the years we have been encouraged by our customers to stretch our imagination when it comes to product design. The West Coast planter we believe is a step in that direction when it comes to planter design. Here are a few things we looked at when producing the design.

Aesthetics. The tapered look with the right visual mix of aluminum and recycled plastic materials combined with the hundreds of colour combinations available, give this planter has a unique ability to conform to any environment or setting its placed in.

Customization. The planter can be made any length up to 6 ft and allows for custom branding on each of the ends.

Functionality. Optional leveling feet help to ensure the planter is level even when the surface it's on may not be. Often overlooked in design are considerations regarding the handling of the products in the field. In some situations, the planters need to be moved in the winter months and the pocket in the base on the Forklift Pocket version allow for easy removal and transport.

AVAILABLE RECYCLED PLASTIC LUMBER COLOURS















PRODUCT SPECIFICATIONS

Perma-Deck T&G Recycled Plastic Slats

This product will not rot, splinter, or warp reducing maintenance costs over the life of the

Colours Available: Black, Green, Grey, Redwood, Sand, Walnut

Super Durable Powder Coated Aluminum Frame

Standard Colours: Brown Slate, Victor Ridge II, Nordic Lichen, Timeless Rust, Grey Gold, Textured Silver, Precious Sand, Groovy Red, Black Textured, Earth Clay, Noble Bronze, Modern Khaki, Flame Red, Pastel Orange, Signal Violet, Traffic Yellow, Ultramarine Blue, Water Blue,

Long Lasting Stainless Steel Hardware Leveling Feet

CUSTOMIZED SOLUTIONS

Custom Powder Coating

Multiple Colour Applications on the Ends (Setup Charges

All Aluminum Version With-out the Recycled Plastic Slats Levelers

Forklift Pocket

C&C Branding Options on the Ends

Custom Lengths up to 6ft

PRODUCT DIMENSIONS

Height: 24.5 inches / 62 cm Depth: 23 inches / 59 cm Length: 24.5 inches / 63 cm Weight: 104 lbs / 47.5 kg

Soil Capacity: 3.9 Cubic Feet / 110 L

RECYCLED CONTENT

48% RECYCLED CONTENT BY WEIGHT 100% RECYCLABLE





Wishbone Ltd. provides an extended 10 year limited warranty from the date



Bowen Pedestrian Bollard









Designer Notes

The Wishbone Bowen pedestrian bollard is the perfect solution for enhancing pedestrian safety in public spaces. Named after the picturesque island off the coast of British Columbia, this bollard is crafted with exceptional attention to detail and superior quality materials. Constructed from marine-grade aluminum, the Wishbone Bowen bollard is built to withstand harsh environmental conditions, including heavy rainfall and salty air. Its robust construction ensures that it can endure accidental impacts from vehicles while providing a highly visible boundary for pedestrians. What sets the Wishbone Bowen pedestrian bollard apart is its customizable design. The inside panel of the bollard can be easily branded with a logo, which can be changed as needed to reflect changing branding strategies. Additionally, the exterior can also be branded, making it an excellent marketing tool for businesses and organizations. Whether you're looking to improve pedestrian safety in a busy downtown area or enhance the aesthetic appeal of a park or plaza, the Wishbone Bowen pedestrian bollard is an excellent choice. Its durability, customizability, and versatility make it an investment you won't regret.

Material Specifications

Marine Grade Aluminum Frame Stainless Steel Hardware Super Durable Powder Coating

Recycled Content

Recycled Content by Weight: 0% 100% Recyclable

Customized Solutions

Custom Branding on the Exterior Side Panels Custom Branding of the Removable Inner Panel INST-1 Stainless Steel Bolt-Down Kit

Product Dimensions

Height: 40.5 inches / 103 cm Depth: 10 inches / 25 cm Width: 11 inches / 28 cm Weight: 43 lbs / 19.5 kg

Standard Powdercoat Colours





#210-27090 Gloucester Way | Langley, BC CANADA V4W 3Y5 furnishings 1.866.626.0476 sales@wishboneltd.com

CAMPSITE/TRAIL NUMBER POST

Model Number: NP-40





PRODUCT SPECIFICATIONS

Made From 100 % Recycled Plastics

This product will not rot, splinter, or warp reducing maintenance costs over the life of the

product.

Colours Available: Black, Green, Grey, Redwood, Sand, Walnut

10 YEAR LIMITED WARRANTY

CUSTOMIZED SOLUTIONS

Can be custom cut up to 60 inches / 152cm

DESIGNER NOTES

On several camping expeditions in the BC Parks campsites we noticed that the current wood campsite number posts were requiring a lot of maintenance keeping them up to the park standards. Weather conditions, weed eaters and bad drivers each contributed to the posts requiring continual painting and replacement as they were rotting out. We felt that a 100 % recycled plastic post would eliminate most of these issues other than the bad drivers. The concept was presented, tested, proven successful and now are becoming the standard for BC Parks . Another application where they have proven successful have been milage or kilometre markers on running and hiking trails.

AVAILABLE RECYCLED PLASTIC LUMBER COLOURS



PRODUCT DIMENSIONS

Total Height Width Depth Weight 43 inches / 1100mm 5 3/8 inches / 137mm 3 3/8 inches / 86mm 22lbs / 10 kg

RECYCLED CONTENT

100% RECYCLED CONTENT BY WEIGHT 100% RECYCLABLE





Wishbone Ltd. provides an extended 10 year limited warranty from the date of invoice



CLASSIC BOLLARD

Model Number: CLB-32





PRODUCT SPECIFICATIONS

Recycled Cast Aluminum

Super Durable Powder coat

Standard Colours: Brown Slate, Victor Ridge II, Nordic Lichen, Timeless Rust, Grey Gold, Textured Silver, Precious Sand, Groovy Red, Black Textured, Earth Clay, Noble Bronze, Modern Khaki, Flame Red, Pastel Orange, Signal Violet, Traffic Yellow, Ultramarine Blue, Water Blue, Yellow Green

Surface mount

CUSTOMIZED SOLUTIONS

Custom Powder Coating (Setup Charges May Apply)
Direct Burial Mounting Bracket
Can be made removable with a locking pin
Stainless steel bolt down kit (INST-15)

PRODUCT DIMENSIONS

Total Height Width at base Weight 32 inches / 81cm 10 inches/ 26cm 22lbs / 10 kg

DESIGNER NOTES

The all-aluminum Classic Bollard is both sturdy and aesthetically pleasing. Available in surface, in-ground, or removable (portable) options. Can be made with a loop near the top to accommodate a chain in between bollards. Also available in cast iron.

RECYCLED CONTENT

100% RECYCLED CONTENT BY WEIGHT 100% RECYCLABLE





Wishbone Ltd. provides an extended 10 year limited warranty from the date of invoice



DIAMOND TOP BOLLARD

Model Number: HDBBR-55 (Brown) HDBBL-55 (Black)
HDBBR-55-2R (Brown with 2 Reveals) HDBBL-55-2R (Black with 2 Reveals)





PRODUCT SPECIFICATIONS

Made From 100 % Recycled Plastics

This product will not rot, splinter, or warp reducing maintenance costs over the life of the

product.

Colours Available: Black, Brown

10 YEAR LIMITED WARRANTY

CUSTOMIZED SOLUTIONS

Pockets in the side for Wayfinder signage Single or double reveal for reflective tape LED lighting to illuminate pathways

DESIGNER NOTES

Architecturally appealing yet practical, the Wishbone Diamond Top Bollard plays an attractive rot-free, split-free and environmentally beneficial role in keeping parks and sidewalks safe, and pedestrian friendly. The European design brings a sharp modern look to any outdoor setting without the worry and expense of maintenance. Use the Diamond Top Bollards as signposts along a walkway or path, or use the bollards to add interest and define outdoor perimeters. The diamond top design is not only stylish but smart as it functions to restrict objects from being placed and left on top of the bollard. Cleaning and maintaining is a breeze. Lawn trimmers can't damage the plastic and there is no need to repaint, ever. These bollards are made from 100% recycled plastic; in fact, 39 lbs of plastic or the equivalent of 390 food and beverage containers is diverted in the making of each bollard. Now doesn't that make the earth happy?

PRODUCT DIMENSIONS

Total Height
Width
Depth
Weight

55 inches / 140cm 5 1/2 inches / 140mm 5 1/2 inches / 140mm 39lbs / 17.7 kg

AVAILABLE RECYCLED PLASTIC LUMBER COLOURS





RECYCLED CONTENT

100% RECYCLED CONTENT BY WEIGHT 100% RECYCLABLE





Wishbone Ltd. provides an extended 10 year limited warranty from the date of invoice



MODENA BOLLARD

Model Number: MB-37, MB-37-L (LED Version),

MB-37-R (Removable)





Designed to complement the Modena Bike rack, this stately bollard is made of 100% recycled plastic and recycled aluminium making it very easy to maintain. Available also with LED option.



PRODUCT SPECIFICATIONS

Durable Powder Coated Aluminum Frame Standard Colours: Brown Slate, Victor Ridge II, Nordic Lichen, Timeless Rust, Grey Gold, Textured Silver, Precious Sand, Groovy Red, Black Textured, Earth Clay, Noble Bronze, Modern Khaki, Flame Red, Pastel Orange, Signal Violet, Traffic Yellow, Ultramarine Blue, Water Blue, Yellow Green

Surface Mountable

Front and Back Trim Made From 100 % Recycled Plastics This product will not rot, splinter, or warp reducing maintenance costs over the life of the product. Colours Available: Black, Green, Grey, Redwood, Sand,

Colours Available: Black, Green, Grey, Redwood, Sand Walnut

10 Year LIMITED WARRANTY

CUSTOMIZED SOLUTIONS

Decorative Ball on the top
Galvanized Steel Frame
In-Ground Mounting
With Eyelets for Mounting Chain or Rope
INST-1 Stainless steel bolt down kit

PRODUCT DIMENSIONS

Total Height Total Depth Length Weight 36.5 inches / 93 cm 5 inches / 13 cm 5 inches / 13 cm 30lbs / 14 kg

RECYCLED CONTENT

90% RECYCLED CONTENT BY WEIGHT 100% RECYCLABLE



Grey

Black

AVAILABLE RECYCLED PLASTIC LUMBER COLOURS

Redwood Sand



Walnut

Wishbone Ltd. provides an extended 10 year limited warranty from the date of invoice.



MODENA BRAILLE BOLLARD

Model Number: MBB-37





This bollard is the result of a request from a community looking to have their streets and intersections be more accessible and inclusive for the visually impaired. The flat top was used in this application for a braille inscription (see installation gallery). This simple design also incorporates recycled plastic lumber on the sides to coordinate with other street furnishings. Upon completion, we decided that the straightforward design was a real winner, and included it in our available product line (with or without braille inscription of course!)

AVAILABLE RECYCLED PLASTIC LUMBER COLOURS













PRODUCT SPECIFICATIONS

Durable Powder Coated Aluminum Frame Standard Colours: Brown Slate, Victor Ridge II, Nordic Lichen, Timeless Rust, Grey Gold, Textured Silver, Precious Sand, Groovy Red, Black Textured, Earth Clay, Noble Bronze, Modern Khaki, Flame Red, Pastel Orange, Signal Violet, Traffic Yellow, Ultramarine Blue, Water Blue, Yellow Green

Surface Mountable

Front and Back Trim Made From 100 % Recycled Plastics This product will not rot, splinter, or warp reducing maintenance costs over the life of the product.

Colours Available: Black, Green, Grey, Redwood, Sand, Walnut

10 Year LIMITED WARRANTY

CUSTOMIZED SOLUTIONS

Decorative Ball on the top Galvanized Steel Frame **In-Ground Mounting LEDs**

Removable

With Eyelets for Mounting Chain or Rope INST-1 Stainless steel bolt down kit

PRODUCT DIMENSIONS

Total Depth Width Weight

Total Height | 37 inches / 94 cm 6 inches / 16 cm 6 inches/ 16 cm 21 lbs / 10 kg

RECYCLED CONTENT

90% RECYCLED CONTENT BY WEIGHT **100% RECYCLABLE**





Wishbone Ltd. provides an extended 10 year limited warranty from the date



PYRAMID TOP BOLLARD

Model Number: PRPB55-5 (5ft)





PRODUCT SPECIFICATIONS

Made From 100 % Recycled Plastics

This product will not rot, splinter, or warp reducing maintenance costs over the life of the

product.

Colours Available: Black, Green, Grey, Redwood, Sand, Walnut

10 YEAR LIMITED WARRANTY

CUSTOMIZED SOLUTIONS

Pockets in the side for Wayfinder signage Grooves in the side for Reflective Tape

DESIGNER NOTES

We created this 100 % recycled plastic bollard as an functional as well attractive alternative to the traditional wood bollard. The inspiration came from a recent trip to Holland where a similar product is used virtually everywhere along bike pathways, pedestrian walkways and along roadsides. These are ideal in these applications. They will never rot out. Wood alternatives will start to decay just being in the ground and lots prematurely start to decay because of weed eaters clearing the vegetation around the base. They save money. Over the lifespan of the product hundreds of dollars are saved as they do not require either staining of painting on a regular basis. Best of all they are extremely environmentally friendly. Each posts diverts over 52 lbs of plastics from landfills and oceans and is recyclable. There are lots of great applications for this product as mentioned! Most effective that we discovered recently is as wayfinder signage on hiking and biking trails where KM markers or arrows can provide direction at intersections. The bollard can be mounted in either a concrete footing or directly in the ground with or without rebar through the base as a leveller or stabilizer.

AVAILABLE RECYCLED PLASTIC LUMBER COLOURS



PRODUCT DIMENSIONS

Total Height Width Depth Weight 60 inches / 153 cm 5.5 inches / 14 cm 5.5inches / 14 cm 54 lbs / 24.5 kg

RECYCLED CONTENT

100% RECYCLED CONTENT BY WEIGHT 100% RECYCLABLE





Wishbone Ltd. provides an extended 10 year limited warranty from the date of invoice



BAYVIEW 2 SPACE BIKE RACK

Model Number: BVBRP-37



DESIGNER NOTES

The Bayview 2 Space Bike Rack takes its reserved but elegant design cues from the Bayview series of benches and picnic tables. Built with form and function in mind, it's aluminum frame is extremely strong and corrosion resistant and can be powder coated to match the environment it's being used. The low maintenance recycled plastic lumber acts as a buffer between the bicycle frame and the bike rack minimizing any wear and tear on both the bike and the bike rack. Easy to instal and remove if needed, its perfect in environments where the use of bike racks is seasonal. Simply add and take away as needed.

AVAILABLE RECYCLED PLASTIC LUMBER COLOURS













PRODUCT SPECIFICATIONS

100% Recycled Plastic Slats

This product will not rot, splinter, or warp reducing maintenance costs over the life of the

Colours Available: Black, Green, Grey, Redwood, Sand, Walnut

Super Durable Powder Coated Aluminum Frame

Standard Colours: Brown Slate, Victor Ridge II, Nordic Lichen, Timeless Rust, Grey Gold, Textured Silver, Precious Sand, Groovy Red, Black Textured, Earth Clay, Noble Bronze, Modern Khaki, Flame Red, Pastel Orange, Signal Violet, Traffic Yellow, Ultramarine Blue, Water Blue, Yellow Green

10 YEAR LIMITED WARRANTY

Long Lasting Stainless Steel Hardware

Designed to Protect the Bike

Surface Mountable

CUSTOMIZED SOLUTIONS

Custom Powder Coating (Setup Charges May Apply) In-ground Mounting Galvanized Steel Frame only BVBRG-37 LED Lighting

Stainless steel bolt down kit

PRODUCT DIMENSIONS

Total Height Depth Width Weight 36.5 inches / 930 mm 3.5 inches / 89 mm 13inches / 330 mm 40 lbs / 18 kg

RECYCLED CONTENT

10% RECYCLED CONTENT BY WEIGHT 100% RECYCLABLE





Wishbone Ltd. provides an extended 10 year limited warranty from the date of invoice



BESELT 2 SPACE BIKE RACK

Model Number: BBRP-37





The Beselt 2 Space Bike Rack takes its reserved but elegant design cues from the Beselt series of benches and picnic tables. Built with form and function in mind, it's aluminum frame is extremely strong and corrosion resistant and can be powder coated to match the environment it's being used. The low maintenance recycled plastic lumber acts as a buffer between the bicycle frame and the bike rack minimizing any wear and tear on both the bike and the bike rack. Easy to instal and remove, its perfect in environments where the use of bike racks is seasonal. Simply add and take away as needed.

AVAILABLE RECYCLED PLASTIC LUMBER COLOURS

















Wishbone Ltd. provides an extended 10 year limited warranty from the date



Visit us online at www.Wishboneltd.com

PRODUCT SPECIFICATIONS

100% Recycled Plastic Slats

The UV stabilized Re-plast recycled plastic planks are made of thermoplastic polymers (100% recycled plastic). It is extremely resistant to chemical products, oil, mould and mildew, salt spray and insects. It does not absorb moisture; therefore will not split, rot or splinter.

Colours Available: Black, Green, Grey, Redwood, Sand, Walnut

Wishb⇔ne

site furnishings

10 YEAR LIMITED WARRANTY

Super Durable Powder Coated Aluminum Frame Standard Colours: Brown Slate, Victor Ridge II, Nordic Lichen, Timeless Rust, Grey Gold, Textured Silver, Precious Sand, Groovy Red, Black Textured, Earth Clay, Noble Bronze, Modern Khaki, Flame Red, Pastel Orange, Signal Violet, Traffic Yellow, Ultramarine Blue, Water Blue, Yellow Green

Long Lasting Stainless Steel Hardware Designed to Protect the Bike Surface Mountable

CUSTOMIZED SOLUTIONS

Custom Powder Coating (Setup Charges May Apply) In-ground Mounting Galvanized Steel Frame only BBRG-37 **LED Lighting** Stainless steel bolt down kit

PRODUCT DIMENSIONS

Total Height Depth Width Weight

36.5 inches / 930 mm 3.5 inches / 89 mm 24inches / 610 mm 50 lbs / 23 kg

RECYCLED CONTENT

10% RECYCLED CONTENT BY WEIGHT **100% RECYCLABLE**

BIKE RACK SHELTER

Model Number: BRS-1616





DESIGNER NOTES

This unique bike shelter was custom designed for Thompson Rivers University and can accommodate up to 32 bicycles. The free-span design allows for many different configurations of bike racks to be installed inside. Sheltered from the elements by the durable acrylic roofing and safety glass side panels, users can confidently secure their bicycles throughout the day. Its modular design means that it is easy to assemble and it can be customized to a variety of dimensions.



PRODUCT SPECIFICATIONS

Durable Powder coated Aluminum Frame 16 ft x 16ft

Durable transparent acrylic roof

Modular Design with quick assembly

10 MIL safety glass side panels

Decorative bike emblem

Free-span design (no center posts)

Complete with lifting lugs on top for easy movement

Adjustable base legs

Base leg safety covers

Accommodates up to 32 bikes

Ships on 1 palet

CUSTOMIZED SOLUTIONS

Can engineer and build to other dimensions
Optional custom powder coat colours available
(Set up charges may apply)
Can supply bike racks
Can be wired for lighting or security camera's

PRODUCT DIMENSIONS

Total Height Clearance Depth Width Weight 11.5 ft / 351cm 6 ft / 244cm 16ft / 488cm 16ft / 488cm 2500 lbs / 1134 kg

RECYCLED CONTENT





Wishbone Ltd. provides an extended 10 year limited warranty from the date of invoice.



CLASSIC 2 SPACE BIKE RACK

Model Number: CBR-44







PRODUCT SPECIFICATIONS

Durable Powder Coated Aluminum Frame

Standard Colours: Brown Slate, Victor Ridge II, Nordic Lichen, Timeless Rust, Grey Gold, Textured Silver, Precious Sand, Groovy Red, Black Textured, Earth Clay, Noble Bronze, Modern Khaki, Flame Red, Pastel Orange, Signal Violet, Traffic Yellow, Ultramarine Blue, Water Blue, Yellow Green

CUSTOMIZED SOLUTIONS

Custom Powder Coating
(Setup Charges May Apply)
Direct Burial Mounting Bracket
Surface Mount Adaptor Plate For Up To 4 Bike Racks
Stainless Steel Bolt Down Kit (INST-1)

PRODUCT DIMENSIONS

Total Height
Depth
Width
Weight

44 inches / 112mm 5 inches / 13mm 29inches / 74mm 40 lbs / 18 kg

DESIGNER NOTES

The Classic 2 Space Bike Rack came about as a customer request who had seen a specific design and wanted something similar. Reminiscent of more European designs, the Classic is at once attractive and functional. A surface mount adaptor plate is available for installing up to 4 bike racks (see installation gallery)

RECYCLED CONTENT

10% RECYCLED CONTENT BY WEIGHT 100% RECYCLABLE





Wishbone Ltd. provides an extended 10 year limited warranty from the date of invoice



KOBLE 2 SPACE BIKE RACK

Model Number: KBR-47



DESIGNER NOTES

Cycling has become a popular form of transportation in recent years. The recreational cyclist, the business commuter and the ebike convert all have one thing in common, the need for a safe and secure place to park their bike. The Koble Bike rack is the perfect place to lock up one or two bikes.

The minimal but functional lines of this bike rack compliment the urban streetscape when it's not being used. Perfect for a park stop or a sidewalk coffee hit, the Koble Bike Rack is the ideal complement to the Koble Bench.



PRODUCT SPECIFICATIONS

Durable Powder Coated Aluminum Frame

Standard Colours: Brown Slate, Victor Ridge II, Nordic Lichen, Timeless Rust, Grey Gold, Textured Silver, Precious Sand, Groovy Red, Black Textured, Earth Clay, Noble Bronze, Modern Khaki, Flame Red, Pastel Orange, Signal Violet, Traffic Yellow, Ultramarine Blue, Water Blue, Yellow Green

Surface Mount

CUSTOMIZED SOLUTIONS

Custom Powder Coating (Setup Charges May Apply) In-ground Mounting INST-1 Stainless Steel Bolt-Down Kit

PRODUCT DIMENSIONS

Height Depth Width Weight 37 inches / 940mm 5 inches / 127mm 9.5 inches / 241mm 13lbs / 5.9kg

RECYCLED CONTENT

0% RECYCLED CONTENT BY WEIGHT 100% RECYCLABLE





Wishbone Ltd. provides an extended 10 year limited warranty from the date of invoice



LOOP 2 SPACE BIKE RACK

Model Number : LBRP-1 (Aluminum)

LBRP-1-SS (Stainless)





DESIGNER NOTES

Providing accommodation for up to 2 bikes, the commercial grade LOOP bicycle rack is a simple yet familiar design that compliments either classic or contemporary landscape architecture..

Our LOOP bicycle rack improves on a traditional bike rack design by incorporating either marine grade structural aluminum or corrosion resistant high strength stainless steel in its construction. Doing so, it complements the client's needs for durability and longevity and the users desire for a safe secure place to leave their bicycle.



PRODUCT SPECIFICATIONS

Marine Grade Structural Aluminum Tubing

Corrosion Resistant High Strength Stainless Steel Tubing

Super Durable Powder Coating

Standard Colours: Brown Slate, Victor Ridge II, Nordic Lichen, Timeless Rust, Grey Gold, Textured Silver, Precious Sand, Groovy Red, Black Textured, Earth Clay, Noble Bronze, Modern Khaki, Flame Red, Pastel Orange, Signal Violet, Traffic Yellow, Ultramarine Blue, Water Blue, Yellow Green

Surface Mount

CUSTOMIZED SOLUTIONS

Custom Colour (Setup Charges May Apply) In-ground Mounting Galvanized Steel design option INST-1 Stainless steel mounting kit for concrete

PRODUCT DIMENSIONS

Height Length Depth Weight 35.5 inches / 91 cm 40 inches / 102 cm 4.5 inches / 11 cm 10 lbs / 5 kg

RECYCLED CONTENT

100% RECYCLABLE





Wishbone Ltd. provides an extended 10 year limited warranty from the date of invoice.



MODENA 2 SPACE BIKE RACK

Model Number: MBR-37



DESIGNER NOTES

The Modena Bike Rack provides accommodation for 2 bikes and can be installed in any number of units (see installation gallery). Add and take away as you need them. In the winter months this becomes handy when dealing with snow removal. To ensure maximum security for the bike the round tubing on the sides have woven inside a stainless steel aircraft cable virtually making it impossible to cut through. The recycled plastic slats on either side make a protective barrier between the rack and bike reducing ware over time. A win win for both the user and the owner! Note that its available with or without the decorative ball top with optional custom-routed lettering or logos.

AVAILABLE RECYCLED PLASTIC LUMBER COLOURS















PRODUCT SPECIFICATIONS

100% Recycled Plastic Slats

This product will not rot, splinter, or warp reducing maintenance costs over the life of the

product. Colours Available: Black, Green, Grey, Redwood, Sand, Walnut

10 YEAR LIMITED WARRANTY

Durable Powder Coated Aluminum Frame

Standard Colours: Brown Slate, Victor Ridge II, Nordic Lichen, Timeless Rust, Grey Gold, Textured Silver, Precious Sand, Groovy Red, Black Textured, Earth Clay, Noble Bronze, Modern Khaki, Flame Red, Pastel Orange, Signal Violet, Traffic Yellow, Ultramarine Blue, Water Blue, Yellow Green

Long Lasting Stainless Steel Hardware

Designed to Protect the Bike

Surface Mountable

CUSTOMIZED SOLUTIONS

Custom Powder Coating (Setup Charges May Apply) Galvanized Steel Frame **Decorative Ball Cap** In-ground Mounting INST-1 Stainless steel bolt down kit

PRODUCT DIMENSIONS

Total Height Length Depth Weight

36.5 inches / 93 cm 13 inches / 34 cm 5 inches / 13 cm 22 lbs / 10 kg

RECYCLED CONTENT

90% RECYCLED CONTENT BY WEIGHT **100% RECYCLABLE**





Wishbone Ltd. provides an extended 10 year limited warranty from the date



PARKER 2 SPACE BIKE RACK

Model Number: PBR-37





DESIGNER NOTES

The Parker Bike Rack was created to complement two families of products that make use of curves and arcs: the Parker and the Modena. When not being used for its intended purpose, this piece is becomes an intriguing piece of art. Seeking a balance between functionality and aesthetic appeal, this bike rack compromises only slightly on the ways in which a bike can be secured to either the frame or through the openings.



PRODUCT SPECIFICATIONS

10 YEAR LIMITED WARRANTY

Durable Powder Coated Aluminum Frame

Standard Colours: Brown Slate, Victor Ridge II, Nordic Lichen, Timeless Rust, Grey Gold, Textured Silver, Precious Sand, Groovy Red, Black Textured, Earth Clay, Noble Bronze, Modern Khaki, Flame Red, Pastel Orange, Signal Violet, Traffic Yellow, Ultramarine Blue, Water Blue, Yellow Green

Surface Mountable

CUSTOMIZED SOLUTIONS

Custom Powder Coating (Setup Charges May Apply)

Stainless steel bolt down kit

PRODUCT DIMENSIONS

Height Length Depth Weight 36.5 inches / 92 cm 16.5 inches / 42 cm 4 inches / 11 cm 15 lbs / 7 kg

RECYCLED CONTENT

0% RECYCLED CONTENT BY WEIGHT 100% RECYCLABLE





Wishbone Ltd. provides an extended 10 year limited warranty from the date of invoice



PIPELINE 2 SPACE BIKE RACK

Model Number: PLBR-37





PRODUCT SPECIFICATIONS

Schedule 40 Aluminum Pipe

Super Durable Powder Coated Aluminium Frame

Standard Colours: Brown Slate, Victor Ridge II, Nordic Lichen, Timeless Rust, Grey Gold, Textured Silver, Precious Sand, Groovy Red, Black Textured, Earth Clay, Noble Bronze, Modern Khaki, Flame Red, Pastel Orange, Signal Violet, Traffic Yellow, Ultramarine Blue, Water Blue, Yellow Green

Surface Mount

CUSTOMIZED SOLUTIONS

Custom Colours (Setup Charges May Apply) Custom Branding on the Cross Member In-ground Mounting INST-1 Stainless steel mounting kit for concrete

DESIGNER NOTES

The Pipeline bike rack is a simple yet familiar design that matches the design cues of the rest of the Pipeline Family of products. It especially works well where designers are trying to provide a consistent look and feel with other street furniture used in the same proximity.

There are three features making our Pipeline Bike Rack design unique. The first are the materials we use in its construction. Traditional steel bike racks tend to be heavy and not very corrosion resistant over time with-out galvanization.

Our new thick walled aluminum pipe design provides similar strength qualities to steel ensuring safe storage of the bikes while the light weight corrosion resistant aluminum ensures it looks great over years of service.

Second is that cross bar where the bike logo is located. It can be customized to meet a specific branding or labeling request from the client making it appear unique or different from others. And lastly, the design allows the user multiple locking opportunities to minimize risk of theft.

PRODUCT DIMENSIONS

Height | 37.5 inches / 95 cm Length | 24.5 inches / 63 cm Depth 5 inches / 12 cm Weight | 13 lbs / 6 kg

RECYCLED CONTENT

100% RECYCLABLE





Wishbone Ltd. provides an extended 10 year limited warranty from the date of invoice.



SENTINEL 2 SPACE BIKE RACK

Model Number: SLBRP-37



DESIGNER NOTES

The Sentinel accomplishes bike security with a small footprint and effortless design. The overall look is reminiscent of a bollard and may even pass for one! The recycled plastic slats on either side act as a buffer between the rack and bike reducing scraping and damage to both. It's aluminum frame is extremely strong and corrosion resistant and can be powder coated to match the environment it's being used. Bicycles can be secured in a variety of configurations. Custom-routed lettering or logos optional.

AVAILABLE RECYCLED PLASTIC LUMBER COLOURS













Wishb⇔ne site furnishings

PRODUCT SPECIFICATIONS

100% Recycled Plastic Slats

This product will not rot, splinter, or warp reducing maintenance costs over the life of the

product. Colours Available: Black, Green, Grey, Redwood, Sand, Walnut

10 YEAR LIMITED WARRANTY

Super Durable Powder Coated Aluminum Frame

Standard Colours: Brown Slate, Victor Ridge II, Nordic Lichen, Timeless Rust, Grey Gold, Textured Silver, Precious Sand, Groovy Red, Black Textured, Earth Clay, Noble Bronze, Modern Khaki, Flame Red, Pastel Orange, Signal Violet, Traffic Yellow, Ultramarine Blue, Water Blue, Yellow Green

Long Lasting Stainless Steel Hardware

Designed to Protect the Bike

Surface Mountable

CUSTOMIZED SOLUTIONS

Custom Powder Coating (Setup Charges May Apply) In-ground Mounting INST-1 Stainless Steel Bolt-Down Kit

PRODUCT DIMENSIONS

Height Length Depth Weight 36.5inches / 93 cm 14inches / 36 cm 4.5 inches / 12 cm 48 lbs / 22 kg

RECYCLED CONTENT

10% RECYCLED CONTENT BY WEIGHT **100% RECYCLABLE**





Wishbone Ltd. provides an extended 10 year limited warranty from the date



SPIRAL BIKE RACK

Model Number: SBRP-2 (2 space) SBRP-4 (4 space) SBRP-7 (7 space)



PRODUCT SPECIFICATIONS

Durable Powder Coated Sch 40 Aluminum Construction

Standard Colours: Brown Slate, Victor Ridge II, Nordic Lichen, Timeless Rust, Grey Gold, Textured Silver, Precious Sand, Groovy Red, Black Textured, Earth Clay, Noble Bronze, Modern Khaki, Flame Red, Pastel Orange, Signal Violet, Traffic Yellow, Ultramarine Blue, Water Blue, Yellow Green

Surface Mount









CUSTOMIZED SOLUTIONS

Custom Powder Coating (Setup Charges May Apply) Galvanized Frame Option Available INST-3 Stainless steel bolt down kit

PRODUCT DIMENSIONS

2 Space Height 32 inches / 82 cm Length 26 inches / 67 cm 34.5 inches / 88 cm Depth Weight 31 lbs / 14.5 kg 4 Space Height 32 inches / 82 cm 45.5 inches / 116 cm Length 34.5 inches / 88 cm Depth 50 lbs / 23 kg Weight 7 Space Height 32 inches / 82 cm Length 65.5 inches / 167 cm Depth 34.5 inches / 88 cm Weight 55 lbs / 25 kg

DESIGNER NOTES

With hundreds sold over 15 years, the Spiral Bike Rack has been a popular piece to park and secure a bike. This multi-bike rack is available in three different lengths to accommodate the needs of our clients. The corrosion resistant aluminum construction paired with our five-stage powder coat, ensures it stands up to all that the environment can throw at it. Bike racks take a lot of abuse but the very first unit sold 15 years ago is still in use which is a testament to its design, function and quality.

RECYCLED CONTENT

100% RECYCLABLE






Wishbone Ltd. provides an extended 10 year limited warranty from the date of invoice



SURF BIKE RACK

Model Number: SFBRP-3 (3 Space Aluminum), SFBRP-5 (5 Space Aluminum), SFBRP-7 (7 Space Aluminum), SFBRP-3-SS (3 Space Stainless), SFBRP-5-SS (5 Space Stainless), SFBRP-7-SS (7 Space Stainless)





The commercial grade SURF bicycle racks improve on a traditional bike rack design by incorporating materials and finishes that complement the client's needs for durability and longevity. There are three sizes to choose from with each available in either marine grade structural aluminum or corrosion resistant high strength stainless steel.



PRODUCT SPECIFICATIONS

Marine Grade Structural Aluminum Tubing

Or

Corrosion Resistant High Strength Stainless Steel Tubing

Super Durable Powder Coating

Standard Colours: Brown Slate, Victor Ridge II, Nordic Lichen, Timeless Rust, Grey Gold, Textured Silver, Precious Sand, Groovy Red, Black Textured, Earth Clay, Noble Bronze, Modern Khaki, Flame Red, Pastel Orange, Signal Violet, Traffic Yellow, Ultramarine Blue, Water Blue, Yellow Green

Surface Mount

CUSTOMIZED SOLUTIONS

Custom Colours (Setup Charges May Apply)

In-ground Mounting

INST-1 Stainless steel mounting kit for concrete

PRODUCT DIMENSIONS

SFBRP-3 (3 Space Aluminum)

Height: 38.5 inches / 98 cm Length: 16.5 inches / 42 cm Depth: 4.5 inches / 12 cm Weight: 15 lbs / 7 kg

SFBRP-5 (5 Space Aluminum)

Height: 38.5 inches / 98 cm Length: 40.5 inches / 103 cm Depth: 4.5 inches / 12 cm Weight: 25 lbs / 11.5 kg

SFBRP-7 (7 Space Aluminum)

Height: 38.5 inches / 98 cm Length: 66.5 inches / 169 cm Depth: 4.5 inches / 12 cm Weight: 37 lbs / 17kg

RECYCLED CONTENT

100% RECYCLABLE





Wishbone Ltd. provides an extended 10 year limited warranty from the date of invoice.



TENAJ 2 SPACE BIKE RACK

Model Number: TJBR-34









PRODUCT SPECIFICATIONS

Durable Powder Coated Cast Aluminum Frame Standard Colours: Brown Slate, Victor Ridge II, Nordic Lichen, Timeless Rust, Grey Gold, Textured Silver, Precious Sand, Groovy Red, Black Textured, Earth Clay, Noble Bronze, Modern Khaki, Flame Red, Pastel Orange, Signal Violet, Traffic Yellow, Ultramarine Blue, Water Blue, Yellow Green

Surface Mountable

CUSTOMIZED SOLUTIONS

Custom Powder Coating (Setup Charges May Apply) In-ground Mounting Custom Cast lettering on sides INST-15 Stainless steel bolt down kit

DESIGNER NOTES

The sleek and modern design of the TENAJ Bike Rack will enhance any contemporary setting with its artistic form. The open design provides a range of ways to lock and secure bicycles. The durable aluminum frame and powder coated finish prevent scratching and corrosion over time and can be installed in virtually any configuration depending on the application (see Installation Gallery). The name for this futuristic bike rack came about when the designer's wife commented that although several of his friends already had a 'namesake' bench she was still waiting for hers. He thought long and hard. As an avid cyclist, she was thrilled when this bike rack was cleverly named after her. Hint: some things work better backwards.

PRODUCT DIMENSIONS

Height Length Depth Weight 34 inches / 87 cm 19 inches / 49 cm 4.5 inches / 11 cm 20 lbs / 9.5 kg

RECYCLED CONTENT

100% RECYCLED CONTENT BY WEIGHT 100% RECYCLABLE






Wishbone Ltd. provides an extended 10 year limited warranty from the date of invoice



TURISNO 2 SPACE BIKE RACK

Model Number: TOBRG-38 (Galvanized) TOBRGP-38 (Galvanized and Powder Coated)



DESIGNER NOTES

Like the Turisno park bench and waste receptacle, the Turisno bike rack blends form and function. The innovative "V" design allows bicycles to be locked at different heights and angles depending on the user's preference. The plastic lumber slats on either side of the center span prevent damage to both the rack and the bicycle frame.

AVAILABLE RECYCLED PLASTIC LUMBER COLOURS















PRODUCT SPECIFICATIONS

100% Recycled Plastic Slats

This product will not rot, splinter, or warp reducing maintenance costs over the life of the

Colours Available: Black, Green, Grey, Redwood, Sand, Walnut

10 YEAR LIMITED WARRANTY

Durable Powder Coated Marine Grade Structural Aluminum Tubing

Standard Colours: Brown Slate, Victor Ridge II, Nordic Lichen, Timeless Rust, Grey Gold, Textured Silver, Precious Sand, Groovy Red, Black Textured, Earth Clay, Noble Bronze, Modern Khaki, Flame Red, Pastel Orange, Signal Violet, Traffic Yellow, Ultramarine Blue, Water Blue, Yellow Green

Long Lasting Stainless Steel Hardware

CUSTOMIZED SOLUTIONS

Custom Powder Coating (Setup Charges May Apply) **In-ground Mounting** Galvanized Steel Frame Only (no plastic) Stainless steel bolt down kit

PRODUCT DIMENSIONS

Height Length Depth Weight

38 inches / 97 cm 20 inches / 51 cm 3 inches / 8 cm 25 lbs / 11.5 kg

RECYCLED CONTENT

30 - 100% RECYCLED CONTENT BY WEIGHT 100% RECYCLABLE





Wishbone Ltd. provides an extended 10 year limited warranty from the date



URBAN FORM BIKE RACK

Model Number: UFBR-35





This design takes its cues from the Urban bench in the same series. The angle matches the same angle as the backrest on the bench. The open design provides a range of ways to lock and secure bicycles. Durable aluminum frame and powder-coated finish prevent scratching and corrosion over time. Can be installed in virtually any configuration depending on the application. The recycled plastic lumber acts as a buffer between the bicycle frame and the bike rack preventing wear and tear on both the bike and the bike rack. Perfect in environments where the use of bike racks is seasonal. Simply add and take away as needed.

AVAILABLE RECYCLED PLASTIC LUMBER COLOURS





PRODUCT SPECIFICATIONS

100% Recycled Plastic Slats

This product will not rot, splinter, or warp reducing maintenance costs over the life of the product.

Colours Available: Black, Green, Grey, Redwood, Sand, Walnut

Durable Powder Coated Aluminum Frame Standard Colours: Brown Slate, Victor Ridge II, Nordic Lichen, Timeless Rust, Grey Gold, Textured Silver, Precious Sand, Groovy Red, Black Textured, Earth Clay, Noble Bronze, Modern Khaki, Flame Red, Pastel Orange, Signal Violet, Traffic Yellow, Ultramarine Blue, Water Blue, Yellow Green

Long Lasting Stainless Steel Hardware Designed to Protect the Bike Surface Mountable

CUSTOMIZED SOLUTIONS

Custom Powder Coating (Setup Charges May Apply)

Galvanized Steel Frame

In-ground Mounting

INST-1 Stainless steel bolt down kit

PRODUCT DIMENSIONS

Height Length Depth Weight 35 inches / 89 cm 10.5 inches / 27 cm 9.5 inches / 25 cm 17 lbs / 8 kg

RECYCLED CONTENT

20% RECYCLED CONTENT BY WEIGHT 100% RECYCLABLE





Wishbone Ltd. provides an extended 10 year limited warranty from the date of invoice



Visit us online at

THE BASE IN-GROUND MOUNTING ANCHOR OPTION

Model Number: HBGA-C



PRODUCT SPECIFICATIONS

Made From 100 % Recycled Plastics

This product will not rot, splinter, or warp reducing maintenance costs over the life of the product.

20 Year LIMITED WARRANTY



DESIGNER NOTES

When concrete is not an option or a very expensive option, the base in-ground anchor is a great alternative. Made of durable heavy-duty plastic, it will not rot or split - providing a solid mounting platform for many of our site furnishings. It's easy to install using a compacted granular base coarse aggregate. For a more secure mounting method, it can be embedded in a small concrete footing.

The anchor can be used in a variety of applications.

Installation examples where they are currently used include below pavers, in grassy areas, or integrated into asphalt. We modify the anchor to accommodate the mounting of the specific product being used. In a surface mount application, the top board is custom cut to match the bolt-down points, ensuring a perfect fit. We can then pair the colour of that board to perfectly match the lumber used to assemble the product itself.

CUSTOMIZED SOLUTIONS

PRODUCT DIMENSIONS

Height Length Width Weight 10 inches / 254 mm 18 3/4 inches / 476 mm 3 3/4 inches / 95 mm 15 1/2 lbs / 7 kg

RECYCLED CONTENT

100% RECYCLED CONTENT BY WEIGHT 100% RECYCLABLE





Wishbone Ltd. provides an extended 10 year limited warranty from the date of invoice



URBAN SPACE BIKE RACK

Model Number: USWM-77





DESIGNER NOTES

Highly visible and ready-to-brand with logos or wording, the Urban Space Bike rack design combines great aesthetics, functionality and flexibility. Multiple lock-through points allow a wide range of bicycle styles and lock types. Even when not in use this minimal-footprint bike rack is attractive – almost like sculpture – while still remaining instantly recognizable for its function. Create layouts ranging from only a single unit to however many the space permits or is needed for the application. Mounted securely to concrete, the bike racks can be added or removed depending on seasonality or changes in usage.



PRODUCT SPECIFICATIONS

10 YEAR LIMITED WARRANTY
Durable Powder Coated Aluminum Frame

Standard Colours: Brown Slate, Victor Ridge II, Nordic Lichen, Timeless Rust, Grey Gold, Textured Silver, Precious Sand, Groovy Red, Black Textured, Earth Clay, Noble Bronze, Modern Khaki, Flame Red, Pastel Orange, Signal Violet, Traffic Yellow, Ultramarine Blue, Water Blue, Yellow Green

Surface Mount

CUSTOMIZED SOLUTIONS

Custom Powder Coating (Setup Charges May Apply)

Custom routered lettering for branding

INST-1 Stainless steel bolt down kit

PRODUCT DIMENSIONS

Height Length Depth Weight 36 inches / 92 cm 13 inches / 34 cm 10.5 inches / 27 cm 10 lbs / 5 kg

RECYCLED CONTENT

0% RECYCLED CONTENT BY WEIGHT 100% RECYCLABLE





Wishbone Ltd. provides an extended 10 year limited warranty from the date of invoice



Model Number: USWM-77



PRODUCT SPECIFICATIONS

10 YEAR LIMITED WARRANTY Durable Powder Coated Aluminum Frame

Standard Colours: Brown Slate, Victor Ridge II, Nordic Lichen, Timeless Rust, Grey Gold, Textured Silver, Precious Sand, Groovy Red, Black Textured, Earth Clay, Noble Bronze, Modern Khaki, Flame Red, Pastel Orange, Signal Violet, Traffic Yellow, Ultramarine Blue, Water Blue, Yellow Green

Includes Bolt Down Hardware For Mounting To Wood or Concrete





DESIGNER NOTES

This bike rack was designed as a result of a request from one of our customers looking for a creative way to maximize space in an underground parking lot application. While trying to encourage the use of bikes while at the same time maximizing the space for vehicles and storage lockers this idea was created. Our thinking was why not mount the bikes upright and take up 1/3 the space. Most bikes are made from such light weight materials these days that lifting them up is not as much a concern as in the past. In situations where the site may not be secure we have also created a mounting bar that allows all the major components to be locked to it giving a piece of mind to the owner.

PRODUCT DIMENSIONS

Height Length Depth Weight 77inches / 196 cm 6 inches / 15 cm 11 inches / 28 cm 7 lbs / 35kg

RECYCLED CONTENT

0% RECYCLED CONTENT BY WEIGHT 100% RECYCLABLE





Wishbone Ltd. provides an extended 10 year limited warranty from the date



WEST COAST 2 SPACE BIKE RACK

Model Number: WCBR-37



PRODUCT SPECIFICATIONS

100% Recycled Plastic Slats

This product will not rot, splinter, or warp reducing maintenance costs over the life of the product.

Colours Available: Black, Grey, Redwood, Sand, Walnut 10 Year LIMITED WARRANTY

Durable Powder Coated Marine Grade Structural Aluminum

Standard Colours: Brown Slate, Victor Ridge II, Nordic Lichen, Timeless Rust, Grey Gold, Textured Silver, Precious Sand, Groovy Red, Black Textured, Earth Clay, Noble Bronze, Modern Khaki, Flame Red, Pastel Orange, Signal Violet, Traffic Yellow, Ultramarine Blue, Water Blue, Yellow Green

Long Lasting Stainless Steel Hardware



CUSTOMIZED SOLUTIONS

Custom Powder Coating (Setup Charges May Apply)

Custom Logos or Words Routed into the Recycled Plastic INST-1 Stainless steel bolt down kit

DESIGNER NOTES

The West Coast 2 space bike rack design is intentional in blending functionality, form and finish and the perfect product for customers looking to maximize the user experience when being used and occupying a minimal footprint when it's not. Its functional in that it gives the user multiple locking points to secure a bike and provides a protruding recycled plastic bumpers to minimize scratches when in contacting it with the frame of the bike. Its form is very minimalistic and when not in use provides an aesthetic compliment to its surrounding. The Super Durable powder coated finish on an aluminum frame ensures it keeps looking great year after year.

AVAILABLE RECYCLED PLASTIC LUMBER COLOURS



PRODUCT DIMENSIONS

Height Length Depth Weight 37 inches / 94 cm 8 inches / 21 cm 6 inches / 16 cm 27 lbs / 12.5 kg

RECYCLED CONTENT

25% RECYCLED CONTENT BY WEIGHT 100% RECYCLABLE





Wishbone Ltd. provides an extended 10 year limited warranty from the date of invoice

